



HILLTOPPER FOOTBALL

10 BOWL GAMES

IN 12 YEARS
























WKU **QUICK FACTS**

2023 WKU FOOTBALL SCHEDULE

7-5 Overall; 5-3 Conference USA					
DATE	OPPONENT	TV	RESULT	ATTEND	
S 2	South Florida	CBSSN	W, 41-24	15,438	
S 9	Houston Christian	ESPN+	W, 52-22	20,712	
S 16	at No. 6/4 Ohio State	FOX	L, 10-63	100,217	
S 23	at Troy	ESPNU	L, 24-27	26,124	
S 28	Middle Tennessee*	CBSSN	W, 31-10	14,712	
05	at Louisiana Tech*	ESPN	W, 35-28	13,014	
O 17	at Jacksonville State*	ESPNU	L, 17-20	17,977	
0 24	Liberty*	ESPNU	L, 29-42	16,036	
N 4	at UTEP*	ESPN+	W, 21-13	11,111	
N 11	New Mexico State*	ESPN+	L, 29-38	16,319	
N 18	Sam Houston*	ESPN+	W, 28-23	11,041	
N 25	at FIU*	ESPN+	W, 41-28	12,724	

COACHING STAFF

NAME	POSITION	ALMA MATER
Tyson Helton	Head Coach	Houston, 1999
Andy LaRussa	Special Teams/Tight Ends S	outhern Utah, 2002
Tyson Summers	Defensive Coordinator	Presbyterian, 2001
Drew Hollingshead	Offensive Coordinator	Houston, 2012
Zach Lankford	Co-OC/Offensive Line	UAB, 2010
Andre Crenshaw	Running Backs	Oregon, 2009
Da'Von Brown	Defensive Backs	FAU, 2019
Michael Spurlock	Receivers	Ole Miss, 2005
Carson Hall	Defensive Line	Georgia, 2018
Davis Merritt	Inside Linebackers	Miss. State, 2013
Jamar Chaney	Outside Linebackers	Miss. State, 2009
Jason Martin	DB Pass Game Specialist	Idaho, 2007
William Vlachos	Blitz/Run Game Specialist	Alabama, 2012
Zak Mizell	Assistant Receivers Lir	ndsey Wilson, 2019
Matt Pulford	Special Teams Quality Contr	ol WKU, 2021
Garrett Schwettman	Special Teams Quality Contr	ol WKU, 2016
Brayden Herdic	Defensive Quality Control	WKU, 2021
Caedon Malone	Defensive Quality Control	Miss. State, 2021
Matthew Smith	Receivers Quality Control	WKU, 2021
Carter Webb	Offensive Line Graduate Ass	istant WKU, 2022
Luke Johnson	Linebackers Graduate Assistant W	isconsin-Platteville, 2019
Warren Garrison	Defensive Line Graduate Ass	sistant WKU, 2023
Carson Casarahi	Tight Ends Graduate Assista	nt WKU, 2023

SUPPORT STAFF

NAME	POSITION
Nick Uhlenhopp	Assistant AD – Chief of Staff
Travis Taylor	Director of Player Personnel
Justin Brown	Director of Player Engagement
Jason Veltkamp	Director of Strength & Conditioning
Kainon Clark	Associate Director of Strength & Conditioning
Jim Brophy	Assistant Director of Strength & Conditioning
Darius Holland	Assistant Director of Strength & Conditioning
Chaitu Malempati	Head Team Physician
Mike Gaddie	Senior Executive Director, Sports Medicine
Jessica Judd	Associate Athletic Trainer
Toryn Cornell	Assistant Athletic Trainer
Zach Kramme	Director of Scouting

Meghan Reider	Director of Recruiting Operations
Nick Lamattina	Assistant Director of Player Personnel
Quinn Warren	Assistant Director of Scouting
Ben Hayden	Director of Equipment Operations
Connor Coker	Assistant Director of Equipment Operations
Chase Bitowf	Video Coordinator
Imari Hazelwood	Coordinator of Academic Development

UNI	VERSIT	YINE	ORMA	MOIT

Location	Bowling Green, Ky.
Founded	1906
Enrollment	16,750
Nickname	Hilltoppers
Colors	Red and White
Venue	Houchens-Smith Stadium
Opened/Renovated	1968/2008
Surface/Capacity	FieldTurf/22,113
Conference	Conference USA
President	Dr. Timothy C. Caboni
Provost	Dr. Robert Fischer
Director of Athletics	Todd Stewart
Faculty Representative	Dr. Craig Martin

PROGRAM INFORMATION

All-Time Record	612-427-31 (.572)
All-Time Conference Record	232-147-9 (.598)
First Year of Football	1913
First Year in FBS	2009

TABLE OF CONTENTS

WKU Quick Facts	1
Media Information	2
Game Notes Cover	3
WKU Bowl Game History	4
WKU Bowl Game Records	5
The Matchup	6
WKU Head Coach Tyson Helton	7
WKU Roster	8
WKU Depth Chart	11
Postseason Accolades	12
Talking Points	14
Player Career-Highs	18
Game-By-Game Info	21
Big Plays Overview	22
Explosive Plays	23
Drive Summaries	24
Game Recaps	25
The Last Time It Happened	37
Key Players	38
2023 Stats	48

CREDITS

Editor: Jared MacDonald

Assistant Editor: Jack Todd, Scott Swegan

Cover Designs: Seth-Patrick Holman

Photography: Steve Roberts, Wyatt Richardson, Savannah Philpot

Printing: Gerald Printing

The 2023 WKU Football Bowl Guide is a publication of the WKU Athletic Communications/Media Relations Office. All text and photo content is property of WKU Athletics and Western Kentucky University and may not be reproduced without permission. This document was printed with state funds.

WKUSports.com is the official online home for all 16 sports on The Hill. Rosters, schedules, statistics, game notes, game recaps and media guides are constantly updated online.



WKU ATHLETIC COMMUNICATIONS/MR STAFF



Jared MacDonald - Primary FB Contact **Director of Communications/Media Relations** 207-462-0269 (Cell)

270-745-5388 (Office) Jared.MacDonald@wku.edu @JMacDonaldSport



Jack Todd - Secondary FB Contact Assistant Director of Communications

615-943-3325 (Cell) 270-745-3756 (Office) Jack.Todd@wku.edu @iack todd4

WKU ATHLETIC COMMUNICATIONS STAFF

*Jared MacDonald Director, Football Communications *Jack Todd Assistant Director/Secondary Football *Scott Swegan Senior Associate AD, Communication/Marketing Lillie-Anne Mulligan Associate Director Cassie Buchholz **Assistant Director** Seth-Patrick Holman **Director, Creative Services** Martone Cole **Graduate Assistant** *Will be at 2023 Famous Toastery Bowl

CONTACT INFORMATION

WEBSITE: www.WKUSports.com TICKET OFFICE: 1-800-5-BIG-RED

OFFICE LOCATION

E.A. Diddle Arena – Room 1454 1605 Avenue of Champions Bowling Green, KY 42101

SOCIAL MEDIA ACCOUNTS

INSTAGRAM FACEBOOK @WKUFootball @wkufootball /WKUFootball @WKUSports @wkusports /WKUAthletics

FAMOUS TOASTERY BOWL INFORMATION

LEA MILLER-TOOLEY - EXECUTIVE DIRECTOR

EMAIL: lea.miller@cs-mgmt.com

PHONE: 404-668-7485

MALLORY SHURTZ - ASSOCIATE MANAGER

EMAIL: mallory.shurtz@cs-mgmt.com

PHONE: 757-870-2609

CHARLEY GREEN - MEDIA COORDINATOR

EMAIL: cgreen@breakaway-sports.com

PHONE: 214-734-8028

WEBSITE

www.FamousToastery.com

SOCIAL MEDIA ACCOUNTS

TWITTER FACEBOOK INSTAGRAM @FamousToastery @famoustoastery /FamousToastery

CREDENTIAL APPLICATION

www.sportssystems.com/famoustoasterybowl

MONDAY

WKU Famous Toastery Bowl Media Day Coaches/select

players | Paul Just Media Center | 11 a.m. CT

TUESDAY

Team Practice

Closed - No media availability

WEDNESDAY

Team Practice Closed - No media availability

THURSDAY

Team Practice Closed - No media availability **FRIDAY**

Travel Day No media availability

SATURDAY

Team Practice Closed - No media availability SUNDAY

Team Practice Closed - No media availability **MONDAY**

2023 Famous Toastery Bowl vs. Old **Dominion** Kickoff 1:30 p.m. CT Postgame Media 10-20 minutes after game ends



CREDENTIALED MEDIA INFORMATION

The postgame press conference will include the head coach and two or three requested players. The press conference will take place in the designated interview room. The first press session will be for the losing team and will begin following a 10-minute cooling-off period. Note: The head coach and players have the option to enter the interview room before the full10-minute coolingoff period expires. Both sessions will begin with the team's head coach opening remarks followed by a Q&A session for the head coach and selected players. The formal press conference sessions will run for approximately 10 minutes.

WKU TEAM HOTEL

Le Méridien Charlotte 555 S McDowell St Tower Charlotte, NC 28204

OLD DOMINION TEAM HOTEL

Hilton Charlotte University Place 8629 J M Keynes Dr Charlotte, NC 28262



GAME #13

Famous Toastery Bowl vs. Old Dominion

Monday, Dec. 18 // 1:30 p.m. CT Jerry Richardson Stadium // Charlotte, N.C.





Play-by-Play: Dave Neal Analyst: Tom Luginbill Sideline: Abby Labar



Play-by-Play: Randy Lee Analyst: Terry Obee Sideline: Jared Holland

Hilltopper Sports Network: SAM 100.7 FM & ESPN 102.7 FM

Internet Radio: Varsity Network

Live Stats: https://wkusports.com/sidearmstats/ football/summary

WKU HILLTOPPERS (7-5, 5-3 CUSA)

DATE	DATE OPPONENT		RESULT/TV
Sep			
2	South Florida		W, 41-24
9	Houston Christian		W, 52-22
16	at No. 6/4 Ohio State		L, 10-63
23	at Troy		L, 24-27
28	Middle Tennessee*		W, 31-10
<u>Octo</u>	ober		
5	at Louisiana Tech*		W, 35-28
17	at Jacksonville State*		L, 17-20
24	Liberty*		L, 29-42
Nov	ember		
4	at UTEP*		W, 21-13
11	New Mexico State*	_	L, 29-38
18	Sam Houston*	_	W, 28-23
25	at FIU*	2 p.m.	W, 41-28
	·		

OLD DOMINION MONARCHS (6-6, 5-3 SUN BELT)

OLL	DOMINION MONANC	113 (0 0, 3	J JOIN DELI
DATE	E OPPONENT	TIME (CT)	RESULT/TV
Sep	tember		
2	at Virginia Tech		L, 17-36
9	Louisiana*		W, 38-31
16	Wake Forest		L, 24-27
23	Texas A&M Commerce	<u></u>	W, 10-9
30	at Marshall*		L, 35-41
<u>Oct</u>	ober		
7	at Southern Miss*		W, 17-13
21	Appalachian State*		W, 28-21
28	at No. 25 James Madison	*	L, 27-30
Nov	rember		
4	Coastal Carolina*		L, 24-28
11	at Liberty		L, 10-38
18	at Georgia Southern*		W, 20-17
25	Georgia State*		W, 25-24
	-		

HILLTOPP

2023 FAMOUS TOASTERY BOWL NOTES



Marian (Mariana) Marian Marian (Mariana) Marian Marian (Mariana) Marian Marian (Mariana) Mariana (Maria



www.WKUSports.com / /WKUFootball / WKUSports





Media Contact: Jared MacDonald, Director of Athletic Communications • jared.macdonald@wku.edu • 207-462-0269 • @imacdonaldsport Media Contact: Jack Todd, Assistant Director of Athletic Communications • jack.todd@wku.edu • 615-943-3325 • @jack_todd4

OPENING KICKOFF

SERIES HISTORY

The 2023 Famous Toastery Bowl game will mark the eighth meeting between WKU and Old Dominion and the first since the two met regularly as foes in Conference USA - the Monarchs have since joined the Sun Belt Conference. The Hilltoppers hold a 6-1 advantage in the series with wins in the last two meetings, including a 43-20 victory in Norfolk, Virginia, the last time the two programs met during the 2021 season. Old Dominion's only win in the series came during the 2018 season when the Monarchs beat the Hilltoppers 37-34 at Houchens-Smith Stadium.

BOWL SUCCESS

WKU became bowl eligible for the fifth time in five seasons under Head Coach Tyson Helton with its 28-23 win over Sam Houston on Nov. 18. The Hilltoppers went to bowl games in each of Helton's first four years as head coach, with wins in three of those, including last year's R+L Carriers New Orleans Bowl. WKU went to nine bowl games in the 11 seasons leading up to the 2023 campaign, with a 6-3 record in those games, and the bowl game this year will be the 10th for the program in 12 seasons. WKU is one of 16 programs that has played in a bowl game each season since 2019 and is also bowling again in 2023, including just one of four Group of Five teams. The Hilltoppers are one of nine programs that have won a postseason game in both 2021 and 2022 and are bowl eligible again this season, and one of just three Group of Five teams in that category.

CLIMBING THE CAREER RANKINGS

In WKU's 41-28 win at FIU in the regular-season finale, wide receiver Malachi Corley set the WKU Football program record for career receptions. He had six catches, including a touchdown reception, in the victory, and passed Taywan Taylor's previous program high of 253 catches. Corley now has 255 career receptions as a Hilltopper, and he also ranks second in WKU history in touchdown receptions with 29 and third in receiving yards with 3,007.

CONFERENCE RECOGNITION

Corley highlighted numerous selections for WKU on Conference USA's All-Conference Teams. Corley was picked for the CUSA All-Conference First Team Offense. Defensive tackle Hosea Wheeler and safety Kendrick Simpkins were named All-Conference Second Team Defense, and quarterback Austin Reed, offensive lineman Vincent Murphy, defensive back Anthony Johnson Jr., kicker Lucas Carneiro, wide receiver/kick returner Easton Messer, and long snapper Trey Naughton received All-Conference Honorable Mention honors. WKU had 14 selections for the CUSA All-Freshman Team. Representing WKU on the CUSA All-Freshman Team on offense were receivers Messer, K.D. Hutchinson, and Moussa Barry; tight end Noah Meyers; and offensive lineman Evan Wibberley. Representing the Hilltoppers on defense were defensive end Deante McCray; linebackers Koron Hayward and Reginald Allen Jr.; and defensive backs Alex Ford and Nazir Ward. WKU claimed all four spots on special teams – no punter was selected – with Messer and Hutchinson at kick returner and punt returner, respectively, Naughton at long snapper, and Carneiro at kicker.

TV TIME

The Famous Toastery Bowl will mark the eighth nationally-televised game WKU has played during the 2023 season and the second on ESPN, with the other being a 35-28 victory over Louisiana Tech in Ruston, Louisiana.

ALL-TIME vs. ODU

WKU leads the all-time series against Old Dominion 6-1.

SCORE	W/L	LOCATION	DATE
43-20	W	AWAY	10/16/21
20-3	W	AWAY	10/5/19
34-37	L	HOME	10/20/18
35-31	W	AWAY	10/20/17
59-24	W	HOME	10/22/16
55-30	W	AWAY	10/31/15
66-51	W	HOME	10/25/14

ALL-TIME IN DECEMBER

WKU is 21-13 in December

WING IS 2 1-13 III December				
SCORE	W/L	OPPONENT	DATE	
44-23	W	South Alabama	a 12/22/22	
59-38	W	App State	12/18/21	
41-49	L	at UTSA	12/3/21	
21-39	L	GA State	12/26/20	
37-19	W	at Charlotte	12/6/20	
23-20	W	Western MI	12/30/19	
17-27	L	GA State	12/16/17	
51-31	W	Memphis	12/20/16	
58-44	W	vs. LA Tech	12/3/16	
45-35	W	South Fla.	12/21/15	
45-28	W	vs. So. Miss.	12/5/15	
49-48	W	Central MI	12/24/14	
21-24	L	Central MI	12/26/12	
20-24	L	vs. AR State	12/3/09	
3-27	L	at FIU	12/6/08	
17-34	L	at Wofford	12/6/03	
34-14	W	McNeese St.	12/20/02	
31-28	W	at GA South.	12/14/02	
31-28	W	at Western IL	12/7/02	
20-24	L	at Furman	12/1/01	
14-17	L	vs. App. State	12/2/00	
21-38	L	at Eastern WA	12/3/97	
24-41	L	at Eastern KY	12/3/88	
14-16	L	Northern MI	12/13/75	
14-3	W	New Hamp.	12/6/75	
0-34	L	LA Tech	12/15/73	
28-20	W	Grambling	12/8/73	
25-16	W	vs. Lehigh	12/1/73	
27-0	W	Coast Guard	12/28/63	
34-19	W	Ark. State	12/7/52	
50-7	W	at Tampa	12/3/38	
23-20	W	at Tampa	12/5/36	
13-7	W	at Centre	12/7/35	
19-0	W	at Miami (FL)	12/6/30	

vs. = home game

at = away game

none = neutral game

BY THE NUMBERS

With an appearance in WKU's bowl game, kicker Cory Munson will set the program record for games played with 66, surpassing defensive lineman Juwuan Jones' record of 65.

WKU is one of four Group of Five teams that has played in a bowl game each year since 2019 that is also heading to a bowl game again this season.

WKU is one of three Group of Five programs that has won a bowl game each of the last two seasons that will be also be playing in a bowl game in 2023.

WKU is tied for first with Louisiana Tech for wins in bowl games (6) among current CUSA teams during WKU's FBS Era (since 2009)



WKU'S BOWL HISTORY

This year's bowl game is the 10th for WKU in the past 12 years, and the Hilltoppers are 6-3 in those contests. It continues a historical trend for a program that was a I-AA and II power for most of its existence under head coaches like Jack Harbaugh and Jimmy Feix. The below list does not include Division I-AA playoff games:

BOWL GAME	LOCATION	OPPONENT	W/L
1952 Refrigerator Bowl	Evansville, Ind.	Arkansas State	W, 34-19
1963 Tangerine Bowl	Orlando, Fla.	Coast Guard	W, 27-0
1973 Grantland Rice Bowl	Baton Rouge, La.	Grambling State	W, 28-20
1973 Camellia Bowl*	Sacramento, Calif.	Louisiana Tech	L, 0-34
1975 Grantland Rice Bowl	Baton Rouge, La.	New Hampshire	W, 14-3
1975 Camellia Bowl*	Sacramento, Calif.	Northern Michigan	L, 14-16
2012 Little Caesars Bowl	Detroit, Mich.	Central Michigan	L, 21-24
2014 Popeyes Bahamas Bowl	Nassau, Bahamas	Central Michigan	W, 49-48
2015 Miami Beach Bowl	Miami, Fla.	South Florida	W, 45-35
2016 Boca Raton Bowl	Boca Raton, Fla.	Memphis	W, 51-31
2017 AutoNation Cure Bowl	Orlando, Fla.	Georgia State	L, 17-27
2019 First Responder Bowl	Dallas, Texas	Western Michigan	W, 23-20
2020 LendingTree Bowl	Mobile, Ala.	Georgia State	L, 21-39
2021 Boca Raton Bowl	Boca Raton, Fla.	App State	W, 59-38
2022 New Orleans Bowl	New Orleans, La.	South Alabama	W, 44-23
2023 Famous Toastery Bowl	Charlotte, N.C.	Old Dominion	·

^{*}Camellia Bowl served as the NCAA Division II National Championship Game

BOWL GAMES UNDER TYSON HELTON

2022 R+L CARRIERS NEW ORLEANS BOWL

Led by its electric offense and dominant defense, WKU defeated South Alabama 44-23 to win the 2022 R+L Carriers New Orleans Bowl Championship at the iconic Caesars Supderdome.

The Hilltoppers put up 677 yards of total offense on the night, including 522 yards passing. Those 522 yards set a New Orleans Bowl record, marking the best passing display the bowl game has ever seen. Of those 522 passing yards, 497 belonged to quarterback Austin Reed. That mark set the individual record for passing yards in the New Orleans Bowl, and led to him being named the bowl game's Most Valuable Player. It was also the most passing yards a Hilltopper quarterback has ever thrown for in a bowl game. Reed's receivers were dynamic on the night, as Dalvin Smith, Jaylen Hall, and Malachi Corley all surpassed 100 yards on the night. It marked the first time three WKU receivers passed the century mark in a single game since 2017 against Middle Tennessee. Smith and Hall both caught a touchdown each, while Corley hauled in two scores. Hall's touchdown reception came on a trick play with Smith recording the touchdown pass.

2021 ROOFCLAIM.COM BOCA RATON BOWL

WKU Football quarterback Bailey Zappe completed 33-of-47 passes for 422 yards and six touchdowns, leading the Hilltoppers to a 59-38 victory over App State in the 2021 RoofClaim.com Boca Raton Bowl.

With 5,967 passing yards and 62 passing touchdowns in 14 contests, Zappe set new all-time single-season

FBS records. The previous record holders were Texas Tech's B.J. Symons, who had 5,833 passing yards in 13 games in 2003 and LSU's Joe Burrow, who had 60 passing touchdowns in 15 games in 2019.

2020 LENDINGTREE BOWL

WKU Football dropped its final game of the season, 39-21, to Georgia State in the LendingTree Bowl. The Hilltoppers finished the season with a 5-7 overall record, including a 4-3 mark in conference play. Offensively, Tyrrell Pigrome completed 17-of-33 passes for 180 yards while adding a touchdown on the ground, but threw two interceptions. Tight end Joshua Simon racked up a team-high 84 receiving yards and Jones ran for a team-best 57 yards. Both Jones and Walker also recorded touchdowns in the contest. On the other side of the ball, Nick Days led the squad with a career-high 12 total tackles, followed by defensive tackle Ricky Barber, who collected 10 total tackles and one tackle for loss. The Hilltoppers recorded a combined 10 tackles for loss in the game, with eight different players contributing to that total.

2019 SERVPRO FIRST RESPONDER BOWL

Then-Freshman Cory Munson kicked a career-long 52-yard field goal with no time left after a rules review to give Western Kentucky a 23-20 victory over Western Michigan in the First Responder Bowl.

The Hilltoppers (9-4) drove 36 yards in 27 seconds before Munson kicked his third field goal in four tries. The clock had expired and Munson was given the final play after a five-yard defensive substitution penalty against the Broncos for having 12 players on the field. Munson had tied the score at 20 on a 31-yarder with 1:36 to play. He also kicked a 26-yarder and missed from 29.

Thiago Kapps' 20-yard field goal with 4:58 to play gave Western Michigan (7-6) a 20-17 lead. Kapps' field goal, his second of the game, capped a 62-yard drive that took 5:35 after WKU had tied the score on a 15-yard touchdown pass from Ty Storey to Lucky Jackson with 10:40 to go. Jackson had 17 catches for 148 yards.

Western Michigan's other touchdowns came on a 6-yard pass from Jon Wassink to DaShon Bussell midway through the third quarter and an 88-yard interception return by Kareem Ali in the first half's closing minutes. Storey threw a 17-yard pass to Jahcour Pearson in the second quarter for the Hilltoppers' other touchdown.

BOWL NUMBERS TO WATCH



WKU is 6-3 all-time in bowl games during the team's FBS era.



The Hilltoppers are appearing in their 10th bowl game in the team's FBS era.



WKU is 3-1 in bowl games under Head Coach Tyson Helton



WKU is 2-2 in bowl games against teams from the Sun Belt Conference. The tops fell twice to Georgia State before knocking off App State and South Alabama the last two years.

WKU HILLTOPPER TRADITIONS

The evolution of the team nickname "Hilltoppers" is obvious to those who have seen WKU's campus.

Since the summit of "The Hill" rises 232 feet above nearby Barren River and the comparatively level plain that surrounds it, it was only natural that the young athletes who represented the institution centered on the crest should come to be known as "Hilltoppers."

WKU's **Red Towel** tradition originated with the late E.A. Diddle, former Hilltopper coach and athletic director and a member of the Naismith Hall of Fame.

Through 1,062 WKU basketball games – 759 of them victories – Diddle clutched a **Red Towel**. He chewed on it, threw it in exultation, cried on it and used it to signal to his players.

The **Red Towel** became synonymous with Diddle and he became synonymous with WKU's winning heritage. For years it has been traditional for fans at every Hilltopper sporting event to wave a **Red Towel** as they cheer for the Hilltoppers. Diddle passed away in 1970 at the age of 74, but his memory will live on as long as a **Red Towel** waves on WKU's campus. And they will wave there as long as the Hilltoppers compete.



WKU **BOWL RECORDS**

INDIVIDUAL			
Rushes	35	Anthony Wales, vs. Memphis (Dec. 20, 2016)	
Yards Rushing	245	Anthony Wales, vs. Memphis (Dec. 20, 2016)	
TD Rushes	3	Anthony Wales, vs. Memphis (Dec. 20, 2016)	
Long Rush	86	Noah Whittington, vs. App State (Dec. 18, 2021)	
Pass attempts	55	Austin Reed, vs. South Alabama (Dec. 21, 2022)	
Pass completions	36	Austin Reed, vs. South Alabama (Dec. 21, 2022)	
Yards Passing	497	Austin Reed, vs. South Alabama (Dec. 21, 2022)	
TD Passes	6	Bailey Zappe vs. App State (Dec. 18, 2021)	
Long Pass	75	Bailey Zappe vs. App State (Dec. 18, 2021)	
Receptions	17	Lucky Jackson, vs. Western Michigan (Dec. 30, 2019)	
Yards Receiving	184	Jerreth Sterns, vs. App State (Dec. 18, 2021)	
TD Receptions	3	Jerreth Sterns, vs. App State (Dec. 18, 2021)	
Long Reception	75	Mitchell Tinsley, vs. App State (Dec. 18, 2021)	
Field Goals	3	Cory Munson, vs. Western Michigan (Dec. 30, 2019)	
		Cory Munson, vs. South Alabama (Dec. 21, 2022)	
Long Field Goal	52	Cory Munson, vs. Western Michigan (Dec. 30, 2019)	
Punts	6	Jake Collins, vs. South Florida (Dec. 21, 2015)	
Punting Avg	53.0	John Haggerty, vs. App State (Dec. 18, 2021)	
Long Punt	74	H. Brakefield, vs. Central Michigan (Dec. 26, 2012)	
Punts inside 20	2	H. Brakefield, vs. Central Michigan (Dec. 26, 2012)	
		Jake Collins, vs. South Florida (Dec. 21, 2015)	
		J. Haggerty, vs. Western Michigan (Dec. 30, 2019)	
Long Punt Return	37	Nacarius Fant, vs. South Florida (Dec. 21, 2015)	
Long Kickoff Retu	rn 67	Beanie Bishop, vs. App State (Dec. 18, 2021)	
Tackles	12	Joel lyiegbuniwe, vs. Georgia State (Dec. 16, 2017)	
		Nick Days, vs. Georgia State (Dec. 26, 2020)	
Sacks	3.0	Nick Dawson-Brents, vs. Memphis (Dec. 20, 2016)	
Tackles For Loss	3.0	Nick Dawson-Brents, vs. Memphis (Dec. 20, 2016)	
Interceptions	1	Upton Stout, vs. South Alabama (Dec. 21, 2022)	
		Kaleb Oliver, vs. South Alabama (Dec. 21, 2022)	
		Miguel Edwards, vs. App State (Dec. 18, 2021)	
		Michael Pitts, vs. App State (Dec. 18, 2021)	
		Cam Thomas, vs. Central Michigan (Dec. 24, 2014)	
		Keith Brown, vs. Memphis (Dec. 20, 2016)	
		Kyle Bailey, vs. Western Michigan (Dec. 30, 2019)	
		Devon Key vs. Georgia State (Dec. 26, 2020)	

TEAM		
Rushes	48	vs. Memphis (Dec. 20, 2016)
Yards Rushing	262	vs. Memphis (Dec. 20, 2016)
Yards Per Rush	7.7	vs. App State (Dec. 18, 2021)
TD Rushes	4	vs. Memphis (Dec. 20, 2016)
Pass attempts	56	vs. South Alabama (Dec. 21, 2022)
Pass completions	37	vs. South Alabama (Dec. 21, 2022)
Yards Passing	522	vs. South Alabama (Dec. 21, 2022)
Yards Per Completion	14.1	vs. South Alabama (Dec. 21, 2022)
TD Passes	6	vs. App State (Dec. 18, 2021)
Total Plays	82	vs. South Alabama (Dec. 21, 2022)
Total Offense	677	vs. South Alabama (Dec. 21, 2022)
Yards Per Play	8.7	vs. Central Michigan (Dec. 24, 2014)
Points	59	vs. App State (Dec. 18, 2021)
Sacks By	5	vs. Memphis (Dec. 20, 2016)
First Downs	30	vs. Central Michigan (Dec. 24, 2014)
		vs. South Alabama (Dec. 21, 2022)
Penalties	10	vs. Georgia State (Dec. 16, 2017)
Penalty Yards	105	vs. Central Michigan (Dec. 24, 2014)
Turnovers	3	vs. Georgia State (Dec. 16, 2017)
		vs. Georgia State (Dec. 26, 2020)
Interceptions By	2	vs. App State (Dec. 18, 2021)
-		vs. South Alabama (Dec. 21, 2022)
Punts	6	vs. South Florida (Dec. 21, 2015)
		vs. Central Michigan (Dec. 26, 2012)
Punting Avg	53.0	vs. App State (Dec. 18, 2021)
Long Punt	74	vs. Central Michigan (Dec. 26, 2012)
Punts inside 20	2	vs. South Florida (Dec. 21, 2015)
		vs. Central Michigan (Dec. 26, 2012)
-		vs. Western Michigan (Dec. 30, 2019)
Long Punt Return	37	vs. South Florida (Dec. 21, 2015)



WKU Football has claimed bowl victories in back-toback seasons, including a 44-23 win over South Alabama in the 2022 R+L Carriers New Orleans Bowl. WKU put up 677 yards of offense, including 497 yards and four touchdowns through the air from Austin Reed. Three Hilltoppers recorded 100-plus yard receiving games in the victory - Dalvin Smith (left), Jaylen Hall, and Malachi Corley – and Smith added a touchdown pass on a trick play. The Hilltoppers are now preparing for their 10th bowl game in the last 12 seasons and their fifth in five seasons under Head Coach Tyson Helton.



The **MATCHUP**

Most Recent Meeting | Oct. 16, 2021 | Norfolk, Va.

WKU	14	16	3	10	43
ODU	0	3	3	14	20



SCORING SUMMARY

Team	Q	Time	Scoring Play	PI-Yds	TOP	Score
WKU	1	9:16	Corley 26-yard pass from Zappe (Narveson kick)	8-68	3:42	7-0
WKU	1	4:24	Thomas 9-yard pass from Zappe (Narveson kick)	13-81	3:30	14-0
WKU	2	5:23	Davis 15-yard pass from Zappe (Narveson kick)	3-41	1:02	21-0
ODU	2	2:23	Rice 44-yard field goal	10-48	3:00	21-3
WKU	2	1:48	Sterns 74-yard pass from Zappe (Kick blocked)	3-75	0:35	27-3
WKU	2	0:00	Narveson 20-yard field goal	8-57	1:16	30-3
ODU	3	10:37	Rice 38-yard field goal	11-54	4:23	30-6
WKU	3	3:43	Narveson 31-yard field goal	4-9	1:30	33-6
ODU	4	14:55	Davis 24-yard run (Rice kick)	8-79	3:45	33-13
ODU	4	10:17	Watson 7-yard run (Rice kick)	8-78	3:02	33-20
WKU	4	5:41	Narveson 41-yard field goal	13-42	4:31	36-20
WKU	4	3:51	Thomas 17-yard pass from Zappe (Narveson kick)	2-23	0:38	43-20

GAME BREAKDOWN				
	WKU	ODU		
FIRST DOWNS	29	23		
Rushing	6	9		
Passing	18	13		
Penalty	5	1		
NET YARDS RUSHING	121	119		
Rushing Attempts	27	37		
Average Per Rush	4.5	3.2		
Rushing Touchdowns	0	2		
Yards Gained Rushing	136	160		
Yards Lost Rushing	150	41		
NET YARDS PASSING	397	327		
Completions-AttemptsInt	36-54-1	26-41-2		
Average Per Attempt	7.4	8.0		
Average Per Completion	11.0	12.6		
Passing Touchdowns	5	0		
TOTAL OFFENSE YARDS	518	446		
Total offense plays	81	78		
Average Gain Per Play	6.4	5.7		
Fumbles: Number-Lost	1-0	1-1		
Penalties: Number-Yards	4-31	13-127		
PUNTS-YARDS	2-118	4-160		
Average Yards Per Punt	59.0	40.0		
Net Yards Per Punt	58.5	23.2		
Inside 20	1	2		
50+ Yards	2	1		
Touchbacks	0	0		
Fair catch	0	2		
KICKOFFS-YARDS	8-449	5-295		
Average Yards Per Kickoff	56.1	59.0		
Net Yards Per Kickoff	36.8	38.8		
Touchbacks	6	3		
Fair Catch Yards	24	0		
Punt returns: Number-Yards-TD	2-67-0	1-1-0		
Average Per Return	33.5	1.0		
Kickoff returns: Number-Yds-TD	2-26-0	1-5-0		
Average Per Return	13.0	5.0		
Interceptions: Number-Yds-TD	2-29-0	1-0-0		
Fumble Returns: Number-Yds-TD	1-12-0	0-0-0		
Miscellaneous Yards	0	0		
Possession Time	30:39	29:21		
Third-Down Conversions	3 of 14	6 of 16		
Fourth-Down Conversions	3 of 4	1 of 3		
Red-Zone Scores-Chances	5-7	3-3		
Touchdowns	3-7	1-3		
Field goals	2-7	2-3		
Sacks By: Number-Yards	5-38	0-0		
PAT Kicks	4-5	2-2		
Field Goals	3-4	2-2		
Points off turnovers	10	0		
i omits on turnovers	10			

STAT LEADERS

WKU			
PASSING	C-A-I	Yds	TD
Zappe	36-54-1	397	5
RUSHING	Att.	Yds	TD
Cofield	10	67	0
Whittington	4	24	0
Moses	5	21	0
RECEIVING	No.	Yds	TD
Sterns	13	221	1
Corley	7	60	1
Davis	5	45	1
Thomas	2	26	2

Old Dominion

TD
0
TD
1
1
TD
0

SERIES NOTES

- The 2023 Famous Toastery Bowl game will mark the eighth meeting between WKU and Old Dominion.
- The Hilltoppers hold a 6-1 advantage in the series with wins in the last two meetings
- Old Dominion's only win in the series came during the 2018 season when the Monarchs beat the Hilltoppers 37-34 at Houchens-Smith Stadium.

QUICK FACTS				
	WKU	ODU		
Nickname	Hilltoppers	Monarchs		
Location	Bowling Green, Ky.	Norfolk, Va.		
Founded	1906	1930		
Enrollment	16,750	23,494		
Colors	Red and White	Slate Blue, Silver, and Light Blue		
Mascot	Big Red	Big Blue		
Home Venue	Houchens-Smith Stadiu	ım S.B. Ballard Stadium		
Stadium Capacity	22,113	21,944		
2023 Overall Record	7-5	6-6		
2023 Conference Rec	ord 5-3, CUSA	5-3 Sun Belt		

2023 STATISTICAL COMPARISON					
	WKU	ODU			
Scoring Offense	29.8	22.9			
Scoring Defense	28.2	26.3			
Rushing Offense	108.1	150.0			
Rushing Defense	189.5	147.8			
Passing Offense	287.9	200.8			
Passing Defense	238.6	2386.0			
Total Offense	396.0	350.8			
Total Defense	428.1	386.0			
Total Penalties/Yards Average	54/37.8	74/59.0			
Time of Possession	28:19	25:16			
Third Down Off./Def.	41%/39%	35.8%/35.0%			
Fourth Down Off./Def.	60%/68%	26.9%/50.0%			
Sacks For/Allowed	23/9	15/60			
Touchdowns For/Allowed	48/44	33/38			
Red Zone TD Off./Def.	27-35/26-42	14-31/26-49			
Field Goal Attempts	8-11	14-18			



WKU holds a 6-1 advantage in the all-time series against Old Dominion, including a 43-20 victory the last time the two programs met on Oct. 16, 2021, at S.B. Ballard Stadium.



The Helton FILE Born: Ju June 20, 1977 Hometown: College: Wife: Gainesville, Fla. Houston, '99

Children: Shelby, Presley, Cole, Clay

Coaching **CAREER**

2019-present	WKU	Head Coach
2018	Tennessee	Offensive Coor/QBs
2016-17	USC	Passing Game/QBs
2014-15	WKU	Offensive Coor/QBs
2013	Cincinnati	TE/Special Teams Coor
2012	UAB	Running Backs
2007-11	UAB '	Quarterbacks
2004-06	Memphis	TE/Special Teams Coor
2001-03	Hawaii	Special Teams Coor
2000	Hawaii	Graduate Assistant

2019-present WKU

RESULTS (39-26 Overall)

2019 (9-4 OV	R, 6-2 CUSA // 4-2 H, 4-1 A	, 1-1 N)
Aug. 29	Central Arkansas	L, 28-35
Sept. 7	at FIU*	W, 20-14
Sept. 14	vs. Louisville%	L, 21-38
Sept. 28	UAB*	W, 20-13
Oct. 5	at Old Dominion*	W, 20-3
Oct. 12	Army	W, 17-8
Oct. 19	Charlotte* (HC)	W, 30-14
Oct. 26	at Marshall*	L, 23-26
Nov. 2	Florida Atlantic*	L, 24-35
Nov. 9	at Arkansas	W, 45-19
Nov. 23	at Southern Miss*	W, 28-10
Nov. 30	Middle Tennessee*	W, 31-26
Dec. 30	vs. Western Michigan^	W, 23-20
	(SERVPRO First Responder B	owl)
2020 /= = 01/		

(SETT) TO THIS TRESPONDE	D0111)
R, 4-3 CUSA // 3-2 H, 2-4	A, 0-1 N)
at Louisville	L, 21-35
Liberty	L, 24-30
at Middle Tennessee*	Ŵ, 20-17
Marshall* (HC)	L, 14-38
at UAB*	L, 14-37
Chattanooga	W, 13-10
at #10/11 BYU	L, 10-41
at Florida Atlantic*	L, 6-10
Southern Miss*	Ŵ, 10-7
FIU*	W, 38-21
at Charlotte*	W, 37-19
vs. Georgia State^	L, 21-39
	at Louisville Liberty at Middle Tennessee* Marshall* (HC) at UAB* Chattanooga at #10/11 BYU at Florida Atlantic* Southern Miss* FIU* at Charlotte*

	(LendingTreeBowl)	
2021 (9-5 OV	R, 7-1 CŬSA // 4-2 H, 4-3 A	
Sept. 2	UT Martin	W, 59-21
Sept. 11	at Army	L, 35-38
Sept. 18	Indianá	L, 31-33
Oct. 2	at #16/17 Michigan St.	L, 31-48
Oct. 9	UTSA*	L, 46-52
Oct. 16	at Old Dominion*	W, 43-20
Oct. 23	at FIU*	W, 34-19
Oct. 30	Charlotte* (HC)	W, 45-13
Nov. 6	Middle Tennessee*	W, 48-21
Nov. 13	at Rice*	W, 42-21
Nov. 20	Florida Atlantic*	W, 52-17
Nov. 27	at Marshall*	W, 53-21
Dec. 3	at UTSA^	L, 41-49
Dec. 18	vs. App State	W, 59-38

	(Bocal Raton Bowl)	
2022 (9-5 (OVR, 6-2 CUSA // 4-2 H, 4-3	A, 1-0 N)
Aug. 27	Austin Peay	W, 38-27
Sept. 3	at Hawaii ´	W, 49-17
Sept. 17	at Indiana	L, 30-33 OT
Sept. 24	FIU*	W, 73-0
Oct. 1	Troy	L, 27-34
Oct. 8	at ÚTSA*	L, 28-31
Oct. 15	at Middle Tennessee*	W, 35-17
Oct. 21	UAB*	W, 20-17
Oct. 29	North Texas* (HC)	L, 13-40
Nov. 5	at Charlotte*	W, 59-7
Nov. 12	Rice*	W, 45-10
Nov. 19	at Auburn	L, 17-41
Nov. 26	at FAU*	W, 32-31 OT
Dec. 21	vs. South Alabama	W, 44-23
	(R+L Carriers New Orleans	s Bowl)

	(R+L Carriers New Orlean	ns Bowl)
2023 (7-5 OV	R, 5-3 CUSA // 4-2 H, 3-	-3 A, 0-0 N)
Sept. 2	South Florida	W, 41-24
Sept. 9	Houston Christian	W, 52-22
Sept. 16	at No. 6/4 Ohio State	L, 10-63
Sept. 23	at Troy	L, 24-27
Sept. 28	Middle Tennessee*	W, 31-10
Oct. 5	at Louisiana Tech*	W, 35-28
Oct. 17	at Jacksonville State*	L, 17-20
Oct. 24	Liberty*	L, 29-42
Nov. 4 11	at UTÉP* New Mexico State*	W, 21-13 L, 29-38
Nov. 18	Sam Houston*	W, 28-23
Nov. 25	at FIU*	W, 41-28

RECORD BREAKDOWN

Core Conference Conferenc	39-26 28-11 11-14 19-10 17-14 3-2 36-21 3-5 26-13 13-13
Conference USA 5-3 Non-Conference 2-2 Home 4-2 Away 3-3 Neutral 0-0 Artificial Turf 7-5 Natural Grass 0-0 Day Games 3-3 Night Games 4-2 TV Networks ESPN + ESPN 3 0-0 Watch Stadium 0-0 CBS Sports Net 2-0 Fox Sports Net 0-0 FOX 0-1 ESPN 1-0	28-11 11-14 19-10 17-14 3-2 36-21 3-5 26-13
Non-Conference 2-2 Home 4-2 Away 3-3 Neutral 0-0 Artificial Turf 7-5 Natural Grass 0-0 Day Games 3-3 Night Games 4-2 TV Networks ESPN + ESPN 3 0-0 Watch Stadium 0-0 CBS Sports Net 2-0 Fox Sports Net 0-0 FOX 0-1 ESPN 1-0	11-14 19-10 17-14 3-2 36-21 3-5 26-13
Home	19-10 17-14 3-2 36-21 3-5 26-13
Away 3-3 Neutral 0-0 Artificial Turf 7-5 Natural Grass 0-0 Day Games 3-3 Night Games 4-2 TV Networks ESPN + ESPN 3 0-0 Watch Stadium 0-0 CBS Sports Net 2-0 Fox Sports Net 0-0 FOX 0-1 ESPN 1-0	17-14 3-2 36-21 3-5 26-13
Neutral 0-0 Artificial Turf 7-5 Natural Grass 0-0 Day Games 3-3 Night Games 4-2 TV Networks ESPN + 4-1 ESPN 3 0-0 Watch Stadium 0-0 CBS Sports Net 2-0 Fox Sports Net 0-0 FOX 0-1 ESPN 1-0	3-2 36-21 3-5 26-13
Artificial Turf 7-5 Natural Grass 0-0 Day Games 3-3 Night Games 4-2 TV Networks ESPN + ESPN 3 0-0 Watch Stadium 0-0 CBS Sports Net 2-0 Fox Sports Net 0-0 FOX 0-1 ESPN 1-0	36-21 3-5 26-13
Natural Grass 0-0 Day Games 3-3 Night Games 4-2 TV Networks ESPN + 4-1 ESPN 3 0-0 Watch Stadium 0-0 CBS Sports Net 2-0 Fox Sports Net 0-0 FOX 0-1 COLUMN ESPN 1-0	3-5 26-13
Day Games 3-3 Night Games 4-2 TV Networks ESPN + 4-1 ESPN 3 0-0 Watch Stadium 0-0 CBS Sports Net 2-0 Fox Sports Net 0-0 FOX 0-1 ESPN 1-0	26-13
Night Games 4-2 TV Networks ESPN + 4-1 ESPN 3 0-0 0-0 Watch Stadium 0-0 0-0 CBS Sports Net 2-0 0-0 Fox Sports Net 0-0 0-0 FOX 0-1 0-1 ESPN 1-0 0-0	
TV Networks ESPN + 4-1 ESPN 3 0-0 Watch Stadium 0-0 CBS Sports Net 2-0 Fox Sports Net 0-0 FOX 0-1 ESPN 1-0	
ESPN + 4-1 ESPN 3 0-0 Watch Stadium 0-0 CBS Sports Net 2-0 Fox Sports Net 0-0 FOX 0-1 ESPN 1-0	
Watch Stadium 0-0 CBS Sports Net 2-0 Fox Sports Net 0-0 FOX 0-1 ESPN 1-0	16-5
Watch Stadium 0-0 CBS Sports Net 2-0 Fox Sports Net 0-0 FOX 0-1 ESPN 1-0	5-0
Fox Sports Net 0-0 FOX 0-1 ESPN 1-0	3-4
Fox Sports Net 0-0 FOX 0-1 ESPN 1-0	9-3
ESPN 1-0	0-3
	0-1
ACC/B1G/SFC Net 0-0	4-2
	1-4
ESPNU 0-3	0-4
In August 0-0	1-1
In September 3-2	8-8
In October 1-2	11-11
In November 3-1	15-4
In December 0-0	3-2
Scoring 0-9 points 0-0	0-1
Scoring 10-19 points 0-2	3-7
Scoring 20-29 points 2-3	9-12
Scoring 30-39 points 2-0	10-4
Scoring 40+ points 3-0	17-2
Allowing 0-9 points 0-0	5-0
Allowing 10-19 points 2-0	17-1
Allowing 20-29 points 5-2	15-3
Allowing 30-39 points 0-1	2-14
Allowing 40+ points 0-2	0-8
Scoring First 4-4	22-10
Opponent Scores First 3-1	5-16
Leading after 1st Quarter 5-3	18-6
Tied after 1st Quarter 1-1	11-6
Trailing after 1st Quarter 1-1	10-14
Leading at Half Time 5-2 Tied at Half Time 1-0	29-5
	4-2
Trailing at Half Time 1-3 Leading after 3rd Quarter 6-1	6-19
Leading after 3rd Quarter 6-1 Tied after 3rd Quarter 0-0	34-3
Trailing after 3rd Quarter 0-0	2.2
Overtime Games 0-0	2-2
Over time dames 0-0	2-2 3-21 1-1



Head Coach TYSON HELTON

Tyson Helton was named Western Kentucky University's 21st head football coach on November 27, 2018. The 2023 campaign is his fifth season at the helm of the Hilltopper program after producing a 32-21 mark (including 23-8 in CUSA play) and reaching four bowl games in his first four years.

Helton's program faced a lot of uncertainty heading into the 2022 campaign after losing recordsetting quarterback Bailey Zappe along with both coordinators, but Helton added the right pieces to put the Hilltoppers back together and produced another 9-5 season. Transfer quarterback Austin Reed led the nation in passing yards offensively while Helton's defense led college football in forced turnovers. The team's success throughout the regular season culminated in an appearnace at the 2022 R+L Carriers New Orleans Bowl where the Tops defeated a 10win South Alabama team, 44-23.

The 2021 season was arguably Helton's best on The Hill as the Tops strung together a 9-4 record that featured a CUSA East Division Title and a victory over App State in the Boca Raton Bowl. Helton also led the WKU offense to a historic season that saw quarterback Bailey Zappe set new NCAA record in passing yards and touchdowns in a single season. At year's end, Zappe was drafted by the New England Patriots, joining defensive end DeAngelo Malone who was drafted by his hometown Atlanta Falcons.

WKU finished the 2020 campaign with a 5-7 overall record, including a 39-21 loss to Georgia State in the 22nd Annual LendingTree Bowl. The Hilltoppers were only 1-of-16 college football teams in the nation to play in 12 or more games during the COVID-19affected year.

In his first season as head coach at WKU, Helton led the Hilltoppers to one of the best turnarounds in the nation. With a 9-4 overall record in 2019, WKU tripled its 2018 win total (3-9) and matched the number of victories from the previous two years combined

The Hilltoppers' six-win improvement from 2018-to-2019 tied for the third-best in FBS, behind only Navy (8) and Central Michigan (7). WKU was voted to finish fifth in the East in the preseason Conference USA poll, but concluded the year tied for second with a 6-2 league record.

Because of the team's success, Helton was voted 2019 C-USA Coach of the Year, the first Hilltopper head coach since Jack Harbaugh was the Ohio Valley Conference Coach of the Year in 2000. It was only the sixth conference Coach of the Year honor in program history, with the previously-mentioned Harbaugh, Jimmy Feix (1973, 1978 and 1980) and Nick Denes (1963) as the only other WKU head coaches to earn the recognition.

Tyson and his father Kim (at Houston in 1996 - with Tyson on the team as a freshman), are the only father-son duo to each be named Coach of the Year in CUSA's 25-year history in any sport. The Heltons are the first father-son

duo to each be named Coach of the Year in any FBS league since the Bowdens – Tommy (Clemson in 2003) and Bobby (Florida State in 1993 and 1997) - in the Atlantic Coast Conference.

WKU's 2019 season boasted notable wins over five bowl teams (9-5 UAB, 7-6 Southern Miss, 7-6 Charlotte, 7-6 Western Michigan and 6-7 FIU) as well as only 1-of-3 C-USA victories over a Power Five opponent this season; a 45-19 statement win at Arkansas in which the Hilltoppers led 35-7 at half time. The Hilltoppers also claimed a 17-8 win over Army, a game in which WKU "out-Armyed Army" winning the time of possession battle 38-to-22 and out-rushing the Black Knights 225-to-137.

A direct reflection of coaching and discipline, the Hilltoppers were only called for 53 penalties all season long which ranked third in FBS. Also, WKU's time of possession was 23rd in the nation, with a 32to-28 advantage on average.

Helton returned to WKU three years removed from the 2015 football season which ended with the Hilltoppers' final Associated Press ranking of 24 - the highest in school history - and a schoolrecord 12 victories, including the first-ever FBS conference championship. Helton's previous tenure coincided with quarterback Brandon Doughty's astronomical ascension up the NCAA's career record book and total rewriting of the program's own offensive records.

Helton's had otherworldly success as WKU's offensive coordinator and quarterbacks coach in 2014 and 2015 under then-head coach Jeff Brohm. WKU's offensive numbers ranked among the nation's elite during Helton's two years on the staff and featured the first-ever 4,500-yard passer (Brandon Doughty) and 1,500-yard rusher (Leon Allen) in the same season in FBS history in 2014.

WKU broke more than two dozen school offensive records under Helton, including the points scored record in each of his two years. The Hilltopper offense was in the national Top 10 in 2015 in passing efficiency (1st, 177.4), scoring (3rd, 44.3), passing (4th, 372.2), first downs (8th, 349) and total yards (9th, 526.4).

In 2014, WKU became the first NCAA program with a 4,500-yard passer and 1,500-yard rusher while winning the Bahamas Bowl to finish 8-4. That season, they were second nationally in passing (374.3), fourth in total offense (534.6) and sixth in scoring offense (44.4) and first downs (351).

Helton was among four finalists for the 2015 Football Scoop.com Offensive Coordinator of the Year Award. He coached quarterback Brandon Doughty to back-to-back Conference USA MVP honors as he threw 97 touchdown passes in 2014 and 2015 (the most in NCAA history in consecutive seasons). Doughty led the nation in 2015 in completion percentage (71.9), passing touchdowns (48), passing yards (5,055) and points responsible for (304) while ranking second in passing efficiency (176.5).



ROSTER NOTES 2023 TRANSFERS (32) 3 Elijah Young.....RB 4 Anthony Johnson Jr.....DB Blue Smith.....WR 5 Jimmy Holiday.....WR 6 Takulve Williams.....DB 7 R.J. Evans....LB 12 13 Bronson BarronQB Willie Taggart Jr.....WR 14 17 Josh ShodipoDB Moussa Barry.....WR 18 Jaleel Walker.....WR 20 Rashion Hodge.....LB 23 24 Daniel Edwards Jr.DB Rickie Davis Jr.....DB 25 Joshua Mensah.....DB 29 Dallas Walker.....DL 35 Antonio Chadha.....K 39 Lonnie RiceLB 50 51 Devon LynchLB 55 Rex Robich.....LS 59 Sebastian Benjamin.....LB Mason WilliamsOL 60 Michael MomentOL 62 Darrell Johnson Jr.....OL 70 Tyrese Black.....DL/OL 77 Ze'Vian Capers.....WR 80 84 Elvin Fofanah.....TE 86 Trevor BorlandTE Ryan Williams.....DL 88 Jayden Loving.....DL 94 Marquis Black.....DL 96 Kenyonte DavisDL 99 **HAVE EARNED 3+ WKU LETTERS (10)** JaQues EvansLB 3 T.J. SpringerDB 6 Malachi Corley.....WR 11 Kendrick Simpkins.....DB 17 Dalvin Smith.....WR 19 Craig Burt Jr.WR Bryson Washington.....LB 20 Cory Munson.....K 46 Wes Dorsey.....OL 73 78 Quantavious Leslie.....OL INTERNATIONAL PLAYERS (1) 47 Tom EllardP TRUE FRESHMEN (15) Jarvis HayesWR 27 Corey Landers.....RB Nazir Ward.....DB 27 Koron HaywardLB 34 Chavaris DumasDB 36 Zach Burt.....WR 37 38 Reginald Allen Jr.LB Jared White.....P

#	NAME	POS	нт	WT	CL-EXP	HOMETOWN (PREVIOUS SCHOOL/S)
2	Davion Ervin-Poindexter	RB	5-11	195	r-Sr1L	Merrillville, Ind. (Brother Rice HS/Indiana)
3	JaQues Evans	LB	6-2	250	Jr3L	Dublin, Ga. (Dublin HS)
3	Elijah Young	RB	5-9	190	JrTR	Knoxville, Tenn. (South Doyle HS/Missouri)
4	Anthony Johnson, Jr.	DB	5-10	180	JrTR	Miami, Fla. (Pace HS/West Florida)
4	Michael Mathison	WR	5-10	180	Sr1L	Covington, Ga. (Newton HS/Akron)
5	Blue Smith	WR	6-4	210	r-SrTR	Huber Heights, Ohio (Wayne HS/Ohio State/Cincinnati)
5	Rome Weber	DB	5-11	190	r-Sr1L	San Bernadino, Calif. (Cajon HS/Wyoming)
6	Jimmy Holiday	WR	6-0	205	SoTR	Flora, Miss. (Madison Central HS/Tennessee)
6	T.J. Springer	DB	6-1	195	r-Jr3L	Nashville, Tenn. (Maplewood HS)
7	L.T. Sanders	RB	5-8	195	So1L	Gardendale, Ala. (Gardendale HS)
7	Takulve Williams	DB	6-0	211	r-SrTR	New Orleans, La. (St. Augustine HS/Kansas)
8	Easton Messer	WR	5-9	195	r-FrHS	Louisville, Ky. (Christian Academy of Louisville)
9	Josh Sterns	WR	5-8	185	r-So1L	Waxahachie, Texas (Waxahachie HS/Houston Baptist)
10	Desmyn Baker	LB	6-2	233	r-JrTRC	Clinton, Miss. (Clinton HS/Northwest Mississippi CC/Rice)
10	Caden Veltkamp	QB	6-6	235	r-FrHS	Bowling Green, Ky. (South Warren HS)
11	Talique Allen	DB	6-1	200	r-So2L	Fort Valley, Ga. (Peach County HS)
11	Malachi Corley	WR	5-11	210	Jr3L	Campbellsville, Ky. (Campbellsville HS)
12	R.J. Evans	LB	6-1	230	r-JrTR	Colony, Ala. (Hanceville HS/Hutchinson CC)
12	Turner Helton	QB	6-2	180	r-FrHS	Palos Verdes Estates, Calif. (Palos Verdes HS)
13	Bronson Barron	QB	6-3	215	JrTR	American Fork, Utah (American Fork HS/Weber State)
13	Terrion Thompson	DT	6-0	292	Jr2L	Bowling Green, Ky. (Bowling Green HS)
14	Willie Taggart, Jr.	WR	6-1	178	r-SoTR	
14	Davion Williams	DB	6-0	180	r-Sr2L	Belleville, Mich. (Belleville HS/Michigan State)
15	K.D. Hutchinson	WR	5-8	180	r-FrHS	Hamilton, Ga. (Harris County HS)
15	Aaron Key	LB	6-2	232	r-So1L	Decatur, Ga. (Tucker HS)
16	Austin Reed	QB	6-2	220	r-Sr1L	St. Augustine Beach, Fla. (St. Augustine HS/West Florida)
16	Kendrick Simpkins	DB	6-0	196	Jr3L	Montgomery, Ala. (Robert E. Lee HS)
17	Lucas Carneiro	K	5-11	175	r-FrHS	Cornelius, N.C. (Community School of Davidson)
17	Josh Shodipo	DB	5-11	196	r-SrTR	Oswego, Ill. (Oswego HS/Northern Michigan)
17	Dalvin Smith	WR	6-3	188	r-Jr3L	Glasgow, Ky. (Glasgow HS)
18	Moussa Barry	WR	6-2	190	r-FrTR	Dacula, Ga. (Dacula HS/Mars Hill)
19	Javy Bunton	RB	6-0	205	r-SoHS	5 , , , , , ,
19	Craig Burt, Jr.	WR	6-4	205	r-Sr3L	Columbus, Ohio (Centennial HS)
19	Virgil Marshall	DB	6-0	205	So1L	Cocoa, Fla. (Cocoa HS)
20	Jaleel Walker	WR	6-3	195		Phoenix, Ariz. (Cesar Chavez HS/Allen Hancock College)
20	Bryson Washington	LB	6-0	238	r-Sr4L	Louisville, Ky. (Pleasure Ridge Park HS)
21	Marvin Sims	WR	5-10			Miami, Fla. (Champagnat Catholic HS/Alderson Broaddus)
21	Upton Stout	DB	5-9	185	r-So1L	
22	Darius Thomas	DB	6-2	210	So1L	Miramar, Fla. (Miramar HS)
23	Jax Cooper	WR	6-3	200	r-FrHS	Scottsville, Ky. (Allen County-Scottsville HS)
23	Rashion Hodge	LB	6-2	220	JrTR	Phoenix, Ariz. (Mountain Pointe HS/Iowa Western CC)
24	Daniel Edwards, Jr.	DB	5-11	178	r-SoTR	Winter Park, Fla. (Winter Park HS/Illinois)
25	Rickie Davis, Jr.	DB	6-0	198	r-SoTR	3 1 1
26	Jarvis Hayes	WR	6-1	180	FrHS	Waycross, Ga. (Waycross HS)
26	Amaari Smith	DB	6-0	181	r-FrHS	Pompano Beach, Fla. (MTI Preparatory)
27	Corey Landers	RB	5-8	185	FrHS	Montgomery, Ala. (Alabama Christian Academy)
27	Nazir Ward	DB	6-0	170	FrHS	Miami, Fla. (Miami Northwestern HS)
28	Ely George	LB	5-11	205	r-SoTR	North Bergen, N.J. (Paramus Catholic HS/Shippensburg)
29	Joshua Mensah	DB	6-1	192	SoTR	Riverdale, Ga. (Charles Drew HS/Independence CC)
30	Xavier Shaw	DB	6-0	185	r-SoHS	
30	Markese Stepp	RB	6-1	225	r-Sr1L	Indianapolis, Ind. (Cathedral HS/USC/Nebraska)
31	Anthony Brackenridge	LB	6-2	224	So1L	Jacksonville, Fla. (Sandalwood HS)
32	Kylan Guidry	LB	6-4	232	r-JrTR	Opelusas, La. (Northwest HS/Kilgore College)
33	Eli Jones	LB	6-1	225	r-FrHS	Knoxville, Tenn. (Knoxville HS)
34	Koron Hayward	LB	6-5	235	FrHS	Jacksonvile, Fla. (Sandalwood HS)
35	Dallas Walker	DL r.,	6-4	312	r-SoTR	•
36	Chavaris Dumas	Fr.	6-1	180	FrHS	Palatka, Fla. (Palatka HS)



37	Zach Burt	WR	6-0	205	FrHS	Bowling Green, Ky. (Bowling Green HS)
38	Reginald Allen, Jr.	LB	6-0	228	FrHS	Interlachen, Fla. (Interlachen HS)
39	Antonio Chadha	K	5-8	210	r-FrTR	Bryn Mawr, Pa. (St. Joseph's Prep/Rutgers)
40	Reid Jamerson	DE	5-11	228	r-FrHS	Whitefish Bay, Wis. (Whitefish Bay HS)
41	Alex Ford	DB	5-11	196	r-FrHS	Nashville, Tenn. (Father Ryan HS)
42	Trent Zappe	LB	6-0	225	r-FrHS	Victoria, Texas (Victoria East HS)
43	Manny Moss	DB	6-0	197	r-Fr. HS	Fayetteville, Ga. (Fayette County HS)
44	Dareon Goodrum	DT	6-1	290	Sr1L	Athens, Ga. (Oconee County HS/East Central CC)
45	Nathan Griffin	LB	6-1	232	r-So1L	St. Leon, Ind. (East Central HS)
46	Cory Munson	K	6-2	210	Sr4L	Warner Robins, Ga. (Northside HS)
47	Tom Ellard	Р	5-10	170	So1L	Melbourne, Australia (Prokick Australia)
48	Niko Cooper	LB	6-5	242	r-Jr2L N	1emphis, Tenn. (Douglass HS/Hutchinson CC/Nebraska)
49	Nolan McCord	K	6-0	189	r-SoTR	Lilburn, Ga. (Parkview HS)
50	Wesley Horton	OL	6-3	303	r-So1L	Atlanta, Ga. (North Atlanta HS)
50	Lonnie Rice	LB	6-2	236	r-SrTR	Philadelphia, Pa. (Lackawanna College)
51	Devon Lynch	LB	6-1	231	r-JrTR	Springfield, Va. (John R. Lewis HS/Shepherd)
52	Trey Naughton	LS	6-0	195	r-FrHS	Tucson, Ariz. (Salpoint HS)
53	Marshall Jackson	OL	6-6	299	r-So1L	Brandenburg, Ky. (Meade County HS)
54	Jared White	Р	6-2	211	FrHS	Southlake, Texas (Southlake Carrol HS)
55	Rex Robich	LS	6-3	225	r-SoTR	Palm Coast, Fla. (Matanzas HS/Mississippi State)
56	Leavy Johnson	OL	6-3	302	FrHS	Panama City, Fla. (Bay HS)
57	Wyatt Anderson	OL	6-3	295	r-Fr HS	Newnan, Ga. (Heritage School)
58	Evan Wibberley	OL	6-5	300	r-FrHS	Edgewood, Ky. (Dixie Heights HS)
59	Sebastian Benjamin	LB	6-2	240	r-JrTR	Philadelphia, Pa. (Northeast HS/Saint Francis)
60	Mason Williams	OL	6-2	298	r-Jr-TRMu	urfreesboro, Tenn. (Middle Tennessee Christian HS/Harvard)
62	Michael Moment	OL	6-3	297	JrTR	Tampa, Fla. (Tampa Bay Tech HS/Alcorn State)
64	Vincent Murphy	OL	6-2	309	r-Jr1L Fo	ort Lauderdale, Fla. (St. Thomas Aquinas HS/South Carolina)
67	Hayden Todd	OL	6-2	280	r-FrHS	Knoxville, Tenn. (Knoxville Catholic HS)
68	Colt Jackson	OL	6-3	297	r-So1L	Bowling Green, Ky. (South Warren HS)
70	Darrell Johnson, Jr.	OL	6-5	310	JrTR	Indianapolis, Ind. (Lawrence North HS/Dodge City CC)
72	Colten Cable	OL	6-4	298	r-JrTR	Tulsa, Okla. (Union HS/Butler CC)
73	Wes Dorsey	OL	6-7	315	r-Jr3L	Knoxville, Tenn. (Grace Christian Academy)
74	Michael Ondelacy	OL	6-7	320	r-JrTR	North Richland Hills, Texas (Richland HS/Tyler JC)
76	Mark Goode	OL	6-6	298	Jr2L	Hodgenville, Ky. (LaRue County HS)
77	Tyrese Black	DL/OL		314		lcDonough, Ga. (Eagles' Landing Christian Academy/ULM)
78	Quantavious Leslie	OL	6-3	318	Jr3L	Rome, Ga. (Rome HS)
80	Ze'Vian Capers	WR	6-4	190	SoTR	Alpharetta, Ga. (Denmark HS/Auburn)
81	Noah Meyers	TE	6-5	230	FrHS	Louisville, Ky. (Trinity HS)
82	Denzil Alleyne	WR	6-2	212	So1L	Lakeland, Fla. (Independence CC)
83	Alex Williams Elvin Fofanah	TE TE	6-4	224	r-SoHS r-JrTR	Geneva, III. (Fork Union Military Academy) Bowling Green, Ky. (Bowling Green HS/Lindsey Wilson)
84 85	Tylon Webb	WR	6-3 6-2	240 180	FrHS	Lexington, Ky. (Frederick Douglass HS)
86	Trevor Borland	TE	6-3	255	JrTR	Bolingbrook, Ill. (Bolingbrook HS/Buffalo)
87	River Helms	TE	6-4	242	r-So1L	Lester, Ala. (West Limestone HS)
88	Aiden Miller	TE	6-3	225	FrHS	Glasgow, Ky. (Barren County HS)
88	Ryan Williams	DL	6-3	292	r-SoTR	Pearland, Texas (Shadow Creek HS/Colorado)
89	Lofton Howard	TE	6-4	225	FrHS	Bowling Green, Ky. (Greenwood HS)
90	Keaton Law	DT	6-3	275	r-FrHS	Saraland, Ala. (Saraland HS)
92	Marcus Patterson	DE	6-3	272	r-FrHS	Crestview, Fla. (Sandalwood HS)
93	Jalen Hand	DL	6-3	275	FrHS	Lexington, Ky. (Frederick Douglass HS)
94	Jayden Loving	DL	6-3	302	r-SoTR	Hamilton, Ala. (Hamilton HS/Bethune Cookman)
95	Deante McCray	DE	6-4	268	r-FrHS	Jacksonville, Fla. (Sandalwood HS)
96	Marquis Black	DL	6-4	304		VicDonough, Ga. (Eagle's Landing Christian Academy/Nebraska)
97	Ki'Shawn Harvey	DL	6-1	325	FrHS	Raleigh, N.C. (Knightdale HS)
98	Hosea Wheeler	DL	6-3	298	JrTR	Elk Grove, Calif. (Sacramento City College)
99	Kenyonte Davis	DL	6-5	301	r-SrTR	Columbia, Tenn. (Columbia Central HS/UT Martin)
	•					

ROSTER NOTES 56 Leavy Johnson.....OL Noah MeyersTE 81 Tylon Webb.....WR 88 Aiden Miller.....TE 89 Lofton HowardTE 93 Jalen HandDL 97 Ki'Shawn Harvey......DL ARE 6-FOOT-4 OR TALLER (22) Blue Smith.....WR 10 Caden Veltcamp.....QB 32 Kylan Guidry.....LB 34 Koron HaywardLB 35 Dallas Walker.....DL 48 Niko CooperLB 53 Marshall Jackson.....OL 58 Evan Wibberley.....OL 70 Darrell Johnson Jr.....OL 72 Colten Cable.....OL 73 Wes DorseyOL 74 Michael Ondelacy.....OL 76 Mark Goode.....OL 77 Tyrese BlackDL/OL 80 Ze'Vian Capers.....WR 81 Noah Meyers.....TE 83 Alex Williams.....TE 87 River Helms.....TE Lofton HowardTE 95 Deante McCray.....DE 96 Marquis Black.....DL 99 Kenyonte DavisDL

35	Dallas Walker	DL
50	Wesley Horton	OL
56	Leavy Johnson	OL
58	Evan Wibberley	OL
64	Vincent Murphy	OL
70	Darrell Johnson Jr	OL
73	Wes Dorsey	OL
74	Michael Ondelacy	OL
77	Tyrese Black	DL/OL
78	Quantavious Leslie	OL
94	Jayden Loving	DL
96	Marquis Black	DL
97	Ki'Shawn Harvey	DL
99	Kenyonte Davis	DL

ARE 300 LBS OR HEAVIER (14)



Experience BREAKDOWN

OFFENSE RETURNING LETTERMEN FROM 2022 (17)

Quarterbacks (1)

Austin Reed

Tight Ends (1)

River Helms

Running Backs (3)Davion Ervin-Poindexter

L.T. Sanders Markese Stepp

Offensive Line (7)

Wes Dorsey Mark Goode Wesley Horton Colt Jackson Marshall Jackson Quantavious Leslie Vincent Murphy Wide Receivers (5)

Craig Burt Jr. Malachi Corley Michael Mathison Dalvin Smith Josh Sterns

DEFENSE RETURNING LETTERMEN FROM 2022 (16)

Defensive Tackles (2)

Dareon Goodrum Terrion Thompson

Linebackers (6)

Anthony Brackenridge Niko Cooper Jaques Evans Nathan Griffin

Aaron Key Bryson Washington Defensive Backs (8)

Talique Allen Virgil Marshall Kendrick Simpkins

T.J. Springer Upton Stout Darius Thomas Rome Weber Davion Williams SPECIALISTS (2)

Tom Ellard, P Cory Munson, K

CAREER STARTS AT WKU

OFFENSE	Yr.	Total	Cons.	. Starts by Year			
		Starts	Starts		2022	2021	2020
Quantavious Leslie, Ol	_ Jr.	37	26	12	14	11	
Malachi Corley, WR	Jr.	31	10	11	14	5	1
Vincent Murphy, OL	r-Jr.	26	26	12	14		
Austin Reed, QB	r-Sr.	26	26	12	14		
Wes Dorsey, OL	r-Jr.	16	5	10	6		
Dalvin Smith, WR	r-Jr.	15	5	8	4	2	1
Mark Goode, OL	Jr.	13		7	6		
Craig Burt, Jr., WR	r-Sr.	14	2	6			8
Michael Mathison, W	R Sr.	9			9		
Davion Ervin-Poindexter, R	B r-Sr.	9	-	3	6		
Wesley Horton, OL	r-So.	9	1	9			
River Helms, TE	r-So.	8	11	8			
Elijah Young, RB	Jr.	9	9	9			
Marshall Jackson, OL	r-So.	8	7	8	1		
Jimmy Holiday, WR	So.	5		5			
Blue Smith, WR	r-Sr.	3		3			
K.D. Hutchinson, WR	r-Fr.	3		3			
Moussa Barry, WR	r-Fr.	2		2			
Colten Cable, OL	r-Jr.	3		3			
Easton Messer, WR	r-Fr.	11		1			
Josh Sterns, WR	r-So.	11				11	
Trevor Borland, TE	Jr.	11		11			

DEFENSE	Yr.	Total	Cons.		Starts l	by Year	r
		Starts	Starts	2023	2022	2021	2020
Kendrick Simpkins, D	B Jr.	21	9	11	9	1	
JaQues Evans, LB	Jr.	20		6	14		
Talique Allen, DB	r-So.	18	2	7	11		
Upton Stout, DB	r-So.	17	11	6	11		
Davion Williams, DB	r-Sr.	12	11	8	3	11	
Kenyonte Davis, DL	r-Sr.	12	12	12			
Niko Cooper, LB	r-Sr.	11		10	11		
<u>Hosea Wheeler, DT</u>	Jr.	10	9	10			
Anthony Johnson Jr., DB	Jr.	8	2	8			
Aaron Key, LB	r-So.	6	1	6			
<u>Virgil Marshall, DB</u>	So.	6		6			
Takulve Williams, DB	r-Sr.	6		6			
Rome Weber, DB	r-Sr.	6		6			
Desmyn Baker, LB	r-Jr.	6		6			
Kylan Guidry, LB	r-Jr.	6	6	6			
Devon Lynch, LB	r-Jr.	4		4			
Deante McCray, DE	r-Fr.	3	2	3			
Sebastian Benjamin, LE	3 r-Jr.	2	2	2			
T.J. Springer, DB	r-Jr.	2		2			
Anthony Brackenridge, LE	So.	2		2			
Bryson Washington, LE	r-Sr.	2		2			
Rashion Hodge, LB	Jr.	2		2			
Jayden Loving, DL	r-So.	1		1			

HILLTOPPERS BY CLASS

Seniors (16)

Tyrese Black (RS), Craig Burt Jr. (RS), Niko Cooper (RS), Kenyonte Davis (RS), Davion Ervin-Poindexter (RS), Dareon Goodrum, Michael Mathison, Cory Munson, Austin Reed (RS), Josh Shodipo (RS), Markese Stepp (RS), Blue Smith (RS), Bryson Washington (RS), Rome Weber (RS), Davion Williams, Takulve Williams (RS)

Juniors (28)

Denzil Alleyne, Desmyn Baker (RS), Bronson Barron, Sebastian Benjamin (RS), Trevor Borland, Colten Cable (RS), Malachi Corley, Wes Dorsey (RS), Jaques Evans, R.J. Evans (RS), Mark Goode, Kylan Guidry (RS), Elvin Fofanah (RS), Rashion Hodge, Anthony Johnson Jr., Darrell Johnson Jr., Quantavious Leslie, Devon Lynch (RS), Michael Moment, Vinnie Murphy (RS), Michael Ondelacy (RS), Kendrick Simpkins, Dalvin Smith (RS), T.J. Springer (RS), Terrion Thompson, Jaleel Walker, Mason Williams (RS), Elijah Young

Sophomores (33)

Talique Allen (RS), Marquis Black (RS), Anthony Brackenridge, Javy Bunton (RS), Ze'Vian Capers, Rickie Davis Jr. (RS), Daniel Edwards Jr. (RS), Tom Ellard (RS), Ely George (RS), Nathan Griffin (RS), River Helms (RS), Jimmy Holiday, Wesley Horton (RS), Colt Jackson (RS), Marshall Jackson (RS), Aaron Key (RS), Jayden Loving (RS), Virgil Marshall, Nolan McCord (RS), Joshua Mensah, Lonnie Rice (RS), Rex Robich (RS), L.T. Sanders, Xavier Shaw (RS), Marvin Sims, Josh Sterns (RS), Upton Stout (RS), Willie Taggart Jr. (RS), Darius Thomas, Dallas Walker (RS), Hosea Wheeler (RS), Alex Williams (RS), Ryan Williams (RS)

Redshirt Freshmen (21)

Wyatt Anderson, Moussa Barry, Lucas Carneiro, Antonio Chadha, Jax Cooper, Alex Ford, Turner Helton, K.D. Hutchinson, Reid Jamerson, Eli Jones, Keaton Law, Deante McCray, Easton Messer, Manny Moss, Trey Naughton, Marcus Patterson, Amaari Smith, Hayden Todd, Caden Veltkamp, Evan Wibberley, Trent Zappe

True Freshmen (15)

Reginald Allen Jr., Zach Burt, Chavaris Dumas, Jalen Hand, Ki'Shawn Harvey, Jarvis Hayes, Koron Hayward, Lofton Howard, Leavy Johnson, Corey Landers, Noah Meyers, Aiden Miller, Nazir Ward, Tylon Webb, Jared White



Depth **CHART**

OFFENSE (LISTED NUMERICALLY)

(PREVIOUS GAME STARTERS IN BOLD)

			_		
QB		Caden Veltkamp	r-Fr.	6-6	235
		Turner Helton	r-Fr.	6-2	180
	13		Jr.	6-3	215
	16	AUSTIN REED	R-SR.	6-2	220
OL		WESLEY HORTON	R-SO.		303
	53	MARSHALL JACKSON	R-SO.	6-6	299
	64	VINCENT MURPHY	R-JR.	6-2	309
	68	Colt Jackson	r-So.	6-3	297
	72	Colten Cable	r-Jr.	6-4	298
	73	WES DORSEY	R-JR.	6-7	315
	74	Michael Ondelacy	r-Jr.	6-7	320
	76	Mark Goode	Jr.	6-6	298
	78	QUANTAVIOUS LESLIE	JR.	6-3	318
RB	2	Davion Ervin-Poindexter	r-Sr.	5-11	195
	3	ELIJAH YOUNG	JR.	5-9	190
	7	L.T. Sanders	So.	5-8	195
	30	Markese Stepp	r-Sr.	6-1	225
WR	5	Blue Smith	Sr.	6-4	210
	6	Jimmy Holiday	So.	6-0	205
	8	Easton Messer	r-Fr.	5-9	195
	11	MALACHI CORLEY	JR.	5-11	210
	15.	K.D. Hutchinson	r-Fr.	5-8	180
	17	DALVIN SMITH	R-JR.	6-3	188
	18	Moussa Barry	r-Fr.	6-2	190
	19	CRAIG BURT JR.	R-SR.	6-4	205
	21	Marvin Sims	So.	5-10	180
	80	Ze'Vian Capers	So.	6-4	190
	82	Denzil Alleyne	Jr.	6-2	212
TE	84	Elvin Fofanah	r-Jr.	6-3	240
	86	Trevor Borland	Jr.	6-3	255
	87	RIVER HELMS	R-SO.	6-4	242

KICK RETURNERS

KR	3	Elijah Young	Jr.	5-9	190
	8	EASTON MESSER	R-FR.	5-9	195
	15	K.D. Hutchinson	r-Fr.	5-8	180
PR	8	Easton Messer	r-Fr.	5-9	195
	15	K.D. HUTCHINSON	R-FR.	5-8	180
	19	Craig Burt Jr.	r-Sr.	6-4	205

DEFENSE (LISTED NUMERICALLY)

(PREVIOUS GAME STARTERS IN BOLD)

DE	40	Reid Jamerson	r-Fr.	5-11	228
	92	Marcus Patterson	r-Fr.	6-3	272
	94	Jayden Loving	r-So.	6-3	302
	95	DEANTE MCCRAY	R-FR.	6-4	268
DT	13	Terrion Thompson	Jr.	6-0	292
	35	Dallas Walker	r-So.	6-4	312
	44	Dareon Goodrum	Sr.	6-1	290
	88	Ryan Williams	r-So.	6-3	292
	98	HOSEA WHEELER	R-SO.	6-3	298
	99	KENYONTE DAVIS	R-SR.	6-5	301
LB	3	JaQues Evans	Jr.	6-2	250
	10	Desmyn Baker	r-Jr.	6-2	233
	12	R.J. Evans	r-Jr.	6-1	230
	15	AARON KEY	R-SO.	6-2	232
	20	Bryson Washington	r-Sr.	6-0	238
	23	Rashion Hodge	Jr.	6-2	220
	31	Anthony Brackenridge	So.	6-2	224
	32	KYLAN GUIDRY	R-JR.	6-4	232
	34	Koron Hayward	Fr.	6-5	235
	38	Reginald Allen Jr.	Fr.	6-0	228
	45	Nathan Griffin	r-So.	6-1	232
	48	Niko Cooper	r-Sr.	6-5	
	48 50	Niko Cooper Lonnie Rice	r-Sr. r-So.	6-2	236
	48 50 51	Niko Cooper Lonnie Rice Devon Lynch	r-Sr. r-So. r-Jr.	6-2 6-1	236 231
	48 50	Niko Cooper Lonnie Rice	r-Sr. r-So. r-Jr.	6-2	236 231
	48 50 51 59	Niko Cooper Lonnie Rice Devon Lynch SEBASTIAN BENJAMIN	r-Sr. r-So. r-Jr. I R-JR.	6-2 6-1 6-2	236 231 240
	48 50 51 59	Niko Cooper Lonnie Rice Devon Lynch SEBASTIAN BENJAMIN ANTHONY JOHNSON JR	r-Sr. r-So. r-Jr. R-JR.	6-2 6-1 6-2 5-10	236 231 240
CB	48 50 51 59 4 5	Niko Cooper Lonnie Rice Devon Lynch SEBASTIAN BENJAMIN ANTHONY JOHNSON JR Rome Weber	r-Sr. r-So. r-Jr. I R-JR.	6-2 6-1 6-2 5-10 5-11	236 231 240 180 190
CB	48 50 51 59 4 5 14	Niko Cooper Lonnie Rice Devon Lynch SEBASTIAN BENJAMIN ANTHONY JOHNSON JR Rome Weber DAVION WILLIAMS	r-Sr. r-So. r-Jr. R-JR. LJR. r-Sr. R-SR.	6-2 6-1 6-2 5-10 5-11 6-0	236 231 240 180 190 180
CB	48 50 51 59 4 5 14 21	Niko Cooper Lonnie Rice Devon Lynch SEBASTIAN BENJAMIN ANTHONY JOHNSON JR Rome Weber DAVION WILLIAMS UPTON STOUT	r-Sr. r-So. r-Jr. R-JR. LJR. r-Sr. R-SR. R-SO.	6-2 6-1 6-2 5-10 5-11 6-0 5-9	236 231 240 180 190 180
	48 50 51 59 4 5 14	Niko Cooper Lonnie Rice Devon Lynch SEBASTIAN BENJAMIN ANTHONY JOHNSON JR Rome Weber DAVION WILLIAMS	r-Sr. r-So. r-Jr. R-JR. LJR. r-Sr. R-SR.	6-2 6-1 6-2 5-10 5-11 6-0	236 231 240 180 190 180
	48 50 51 59 4 5 14 21 27	Niko Cooper Lonnie Rice Devon Lynch SEBASTIAN BENJAMIN ANTHONY JOHNSON JR Rome Weber DAVION WILLIAMS UPTON STOUT Nazir Ward	r-Sr. r-So. r-Jr. R-JR. 4.JR. r-Sr. R-SR. R-SO. Fr.	6-2 6-1 6-2 5-10 5-11 6-0 5-9 6-0	236 231 240 180 190 180 170
CB	48 50 51 59 4 5 14 21 27	Niko Cooper Lonnie Rice Devon Lynch SEBASTIAN BENJAMIN ANTHONY JOHNSON JR Rome Weber DAVION WILLIAMS UPTON STOUT Nazir Ward T.J. Springer	r-Sr. r-So. r-Jr. R-JR. r-Sr. R-SR. R-SO. Fr.	6-2 6-1 6-2 5-10 5-11 6-0 5-9 6-0	236 231 240 180 190 180 170
	48 50 51 59 4 5 14 21 27 6	Niko Cooper Lonnie Rice Devon Lynch SEBASTIAN BENJAMIN ANTHONY JOHNSON JR Rome Weber DAVION WILLIAMS UPTON STOUT Nazir Ward T.J. Springer Takulve Williams	r-Sr. r-So. r-Jr. R-JR. r-Sr. R-SR. R-SO. Fr.	6-2 6-1 6-2 5-10 5-11 6-0 5-9 6-0 6-1 6-0	236 231 240 180 190 180 170 195 211
	48 50 51 59 4 5 14 21 27 6 7	Niko Cooper Lonnie Rice Devon Lynch SEBASTIAN BENJAMIN ANTHONY JOHNSON JR Rome Weber DAVION WILLIAMS UPTON STOUT Nazir Ward T.J. Springer Takulve Williams TALIQUE ALLEN	r-Sr. r-So. r-Jr. R-JR. r-Sr. R-SR. R-SO. Fr. r-Jr. r-Sr. R-SO. R-SO.	6-2 6-1 6-2 5-10 5-11 6-0 5-9 6-0 6-1 6-0 6-1	236 231 240 180 190 180 170 195 211 200
	48 50 51 59 4 5 14 21 27 6 7 11	Niko Cooper Lonnie Rice Devon Lynch SEBASTIAN BENJAMIN ANTHONY JOHNSON JR Rome Weber DAVION WILLIAMS UPTON STOUT Nazir Ward T.J. Springer Takulve Williams TALIQUE ALLEN KENDRICK SIMPKINS	r-Sr. r-So. r-Jr. R-JR. r-Sr. R-SR. R-SO. Fr. r-Sr. r-Sr. r-Sr.	6-2 6-1 6-2 5-10 5-11 6-0 5-9 6-0 6-1 6-0 6-1 6-0	236 231 240 190 180 170 195 211 200 196
	48 50 51 59 4 5 14 21 27 6 7 11 16	Niko Cooper Lonnie Rice Devon Lynch SEBASTIAN BENJAMIN ANTHONY JOHNSON JR Rome Weber DAVION WILLIAMS UPTON STOUT Nazir Ward T.J. Springer Takulve Williams TALIQUE ALLEN KENDRICK SIMPKINS Virgil Marshall	r-Sr. r-So. r-Jr. R-JR. r-Sr. R-SR. R-SO. Fr. r-Jr. r-Sr. R-So. Fr. s-So. G-JR. So.	6-2 6-1 6-2 5-10 5-11 6-0 6-0 6-1 6-0 6-0 6-0	236 231 240 180 180 170 195 211 200 196 205
	48 50 51 59 4 5 14 21 27 6 7 11 16 19 25	Niko Cooper Lonnie Rice Devon Lynch SEBASTIAN BENJAMIN ANTHONY JOHNSON JR Rome Weber DAVION WILLIAMS UPTON STOUT Nazir Ward T.J. Springer Takulve Williams TALIQUE ALLEN KENDRICK SIMPKINS Virgil Marshall Rickie Davis Jr.	r-Sr. r-So. r-Jr. R-JR. r-Sr. R-SR. R-SO. Fr. r-Jr. r-Sr. R-SO. Fr. so. Fr. So. r-So.	6-2 6-1 6-2 5-10 5-11 6-0 5-9 6-0 6-1 6-0 6-0 6-0	236 231 240 180 180 170 195 211 200 196 205 198
	48 50 51 59 4 5 14 21 27 6 7 11 16	Niko Cooper Lonnie Rice Devon Lynch SEBASTIAN BENJAMIN ANTHONY JOHNSON JR Rome Weber DAVION WILLIAMS UPTON STOUT Nazir Ward T.J. Springer Takulve Williams TALIQUE ALLEN KENDRICK SIMPKINS Virgil Marshall	r-Sr. r-So. r-Jr. R-JR. r-Sr. R-SR. R-SO. Fr. r-Jr. r-Sr. R-So. Fr. s-So. G-JR. So.	6-2 6-1 6-2 5-10 5-11 6-0 6-0 6-1 6-0 6-0 6-0	242 236 231 240 180 180 170 195 211 200 196 205 188

SPECIALISTS (LISTED NUMERICALLY)

(PREVIOUS GAME STARTERS IN BOLD)

K	17	LUCAS CARNEIRO	R-FR.	5-11	175
	39	Antonio Chadha	r-Fr.	5-8	210
Р	46	CORY MUNSON	SR.	6-2	210
	47	Tom Ellard	r-So.	5-10	170
	54	Jared White	Fr.	6-2	211
KO	46	CORY MUNSON	SR.	6-2	210
LS	52	TREY NAUGHTON	R-FR.	6-0	195
	55	Rex Robich	r-So.	6-3	225

PRONUNCIATION GUIDE

3	JaQUES Evans	juh-QUEZ
7	TAKULVE Williams	Tuh-cull-vay
18	MOUSSA Barry	Moose-a
19	JAVY Bunton	JV
23	RASHION Hodge	Ray-she-on
32	Kylan GUIDRY	Gid-ree
39	Antonio CHADHA	Chod-uh
42	Trent ZAPPE	Zap-ee
48	NIKO Cooper	NEE-co
74	Michael ONDELACY	On-duh-lace-ee
80	ZE'VIAN Capers	Zay-vee-on
82	Denzil ALLEYNE	Uh-lean
84	Elvin FOFANAH	Foe-fan-uh
99	KENYONTE Davis	Ken-yawn-tay

Full-Time ASSISTANT COACHES

IN-GAME COACHING LOCATION

Andy LaRussa, Special Teams/Tight Ends	Sideline
Tyson Summers, Defensive Coordinator	Sideline
Drew Hollingshead, Offensive Coordinator/QBs	Sideline
Zach Lankford, Co-OC/Offensive Line	Sideline
Andre Crenshaw, Running Backs	Sideline
Da'Von Brown, Defensive Backs	Sideline
Michael Spurlock, Receivers	Sideline
Carson Hall, Defensive Line	Sideline
Davis Merritt, Inside Linebackers	Press Box
Jamar Chaney, Outside Linebackers	Sideline
Jason Martin, Defensive Backs Pass Game Specialist	Sideline



ANDY LARUSSA **SIDELINE**



DA'VON Brown **SIDELINE**



TYSON **SUMMERS SIDELINE**



MICHAEL SPURLOCK **SIDELINE**



DREW HOLLINGSHEAD **SIDELINE**

HALL

SIDELINE



SIDELINE



ANDRE CRENSHAW SIDELINE



MERRITT PRESS BOX



JAMAR CHANEY **SIDELINE**



ALL-CONFERENCE AWARDS

MALACHI CORLEY HIGHLIGHTED WKU'S REPRESENTATIVES ON CUSA'S ALL-CONFERENCE TEAMS

BOWLING GREEN, Ky. – WKU Football wide receiver Malachi Corley highlighted WKU's selections on the Conference USA All-Conference Teams, which were voted on by the league's head coaches.

Corley was named a member of CUSA's All-Conference First Team Offense, while defensive tackle Hosea Wheeler and defensive back Kendrick Simpkins were named All-Conference Second Team Defense, and quarterback Austin Reed, offensive lineman Vincent Murphy, defensive back Anthony Johnson, Jr., kicker Lucas Carneiro, wide receiver/kick returner Easton Messer, and long snapper Trey Naughton received All-Conference Honorable Mention honors. WKU had 14 selections for the CUSA All-Freshman Team.

Corley, a 5-foot-11, 210-pound junior, led CUSA with 11 touchdown receptions in 11 games played this season for the Hilltoppers, who finished the regular season with a 7-5 overall record and 5-3 mark in CUSA play. Corley finished the year with 958 yards and 11 touchdowns on 75 receptions – an average of 87.1 yards receiving per game.

He was fifth in the league in scoring (6.18 points/game), second in scoring from non-kickers (6.18 points/game), second in receptions per game (6.82), second in receiving yards per game (87.1), ninth in all-purpose yards (88.09), third in receptions (75), and fourth in receiving yards (958). He's one of two players to record over 200 receiving yards in a single game this season – he had 207 at Louisiana Tech – and is the only player in the league to record three touchdown receptions in a single game this season, also doing so in Ruston, Louisiana. Corley had three 100-yard receiving games this fall.

In WKU's 41-28 win at FIU in the regular-season finale, Corley broke the WKU program record for career receptions, and now has 255 catches. He also ranks second in WKU history in touchdown receptions with 29 and third in receiving yards with 3,007.

Simpkins started at safety for much of the season and led the Hilltopper defense with his big-play ability. The junior from Montgomery, Alabama, finished the regular season with 46 total tackles, including 10 tackles for loss and 6.5 sacks. He's forced four fumbles, recorded eight quarterback hurries and has one pass breakup. He has more sacks than any other FBS defensive back this season.

Wheeler became a big part of WKU's defensive line this fall in his second season with the program after transferring from Sacramento City College. Wheeler posted 40 tackles, with 2.5 for loss and a pair of sacks. He had a forced fumble and interception – both of



which came at then-No. 6/4 Ohio State – and a quarterback hurry this season.

Reed threw for 3,340 yards and 31 touchdowns on 289-of-470 passing with 11 touchdowns in his second season as WKU's starting quarterback. He ranks first in CUSA in passing yards per game (278.3), total passing yards (3,340), completions (289), and passing touchdowns (31), and he is third in CUSA in total offense (286.7) and second total offensive touchdowns (35).

Murphy made the move to center this season after serving as the team's starting right guard in 2022. He led an offensive line this fall that is tied for third nationally and is second in CUSA in sacks allowed per game.

Johnson finished the regular season with 36 tackles, including one for loss. He had three interceptions, five pass breakups, a fumble recovery, and blocked a kick in his first season with the program after transferring from Division II West Florida. He ranks fourth in CUSA in passes defended and third in interceptions.

A trio of redshirt freshmen received All-Conference Honorable Mention honors on special teams. Messer received honorable mention status as a kick returner. He ranks third in CUSA in kick return yards with 311 on 14 attempts this season – a 22.21 average. Naughton served as the team's starting long snapper, while Carneiro was WKU's kicker. Carneiro was 8-for-11 on field goals and 42-of-42 on PATs this season.

Representing WKU on the CUSA All-Freshman Team on offense were receivers K.D. Hutchinson, Moussa Barry, and Messer; tight end Noah Meyers; and offensive lineman Evan Wibberley. Representing the Hilltoppers on defense were defensive end Deante McCray; linebackers Koron Hayward and Reginald Allen, Jr.; and defensive backs Alex Ford and Nazir Ward. WKU claimed all four spots on special teams – no punter was selected – with Messer and Hutchinson at kick returner and punt returner, respectively, Naughton at long snapper, and Carneiro at kicker.



AUSTIN REED

AUSTIN REED NAMED TO CUSA ALL-ACADEMIC TEAM NOVEMBER 30, 2023

BOWLING GREEN, Ky. – WKU Football quarter-back Austin Reed has been named to the Conference USA Football All-Academic Team.

Reed is one of 11 players to be included on the All-Academic Team and one of two quarterbacks featured.

Off the field, the redshirt senior from St. Augustine Beach, Florida, boasts a 3.75 GPA in his Recreation and Sport Administration graduate program at WKU. He has been featured on the Commissioner's Honor Roll, the WKU Dean's List, and the WKU President's List during his time with the Hilltoppers.

Reed has been just as impressive on the field, and on Monday he was named CUSA's Offensive Player of the Week after his standout performance at FIU in WKU's regular-season finale – a 41-28 win over the Panthers. He threw for 280 yards and four touchdowns on 26-of-35 passing in just three quarters of action, helping the Hilltoppers build a large lead over the host Panthers before coming out of the game. Reed's four touchdown passes were to four different receivers – a 2-yard pass to Malachi Corley, a 39-yard pass to Jimmy Holiday, a 16-yard pass to Easton Messer, and a 45-yard pass to K.D. Hutchinson on his final play of the game.

In 12 games this season, he has thrown for 3,340 yards and 31 touchdowns on 289-of-470 passing. He ranks first in CUSA in passing yards per game (278.3), total passing yards (3,340), completions (289), and passing touchdowns (31), and he is second in CUSA in total offense (286.7) and total offensive touchdowns (35).





THE HILLTOPPERS NATIONALLY (2022)

Pa	Passing Yards			
Pla	nyer -	YDS		
1.	Austin Reed (WKU)	4,746		
2.	Michael Penix Jr. (Washington)	4,641		
3.	Caleb Williams (USC)	4,537		
4.	Drake Maye (North Carolina)	4,321		
5.	Kyle Vantrease (Georgia Souther	n) 4,243		
Points Responsible For				
Pla	iyer	PRF		
1.	Caleb Williams (USC)	312		
2	Austin Dood (MVIII)	206		

	iyei			
1.	Caleb Williams (USC)	312		
2.	Austin Reed (WKU)	296		
3.	Clayton Tune (Houston)	276		
4.	Drake Maye (North Carolina)	272		
5.	Bo Nix (Oregon)	266		
Pa	Passing Yards Per Game			

Passing Yards Per Game			
Player	YPG		
1. Michael Penix Jr. (Washington)	357.0		
2. Austin Reed (WKU)	339.0		
3. Kyle Vantrease (Georgia Souther	n) 326.4		
4. Caleb Williams (USC)	324.1		
5. Clayton Tune (Houston)	313.4		

Passing Touchdowns			
Player	TDS		
1. Caleb Williams (USC)	42		
2. C.J. Stroud (Ohio State)	41		
3. Austin Reed (WKU)	40		
Clayton Tune (Houston)	40		
5. Sam Hartman (Wake Forest)	38		
Drake Maye (North Carolina) 38			

Total Offense			
Player	YPG		
1. Michael Penix Jr. (Washington)	364.1		
2. Drake Maye (North Carolina)	358.5		
3. Clayton Tune (Houston)	355.2		
4. Austin Reed (WKU)	355.0		
5. Caleb Williams (USC)	351.4		

Receiving Yards			
Player		YPG	
1.	Nathaniel Dell (Houston)	1,398	
2.	Charlie Jones (Purdue)	1,361	
3. Rashee Rice (SMU)		1,355	
4.	Malachi Corley (WKU)	1,295	
5.	Jalin Hyatt (Tennessee)	1,267	

Defensive Touchdowns			
Team		TD	
1.	WKU	6	
	lowa	6	
3.	Pitt	5	
4.	Cincinnati + 8 teams	4	

4. Ciricillian + o teams			
Turnovers Gained			
Team	TOG		
1. WKU	32		
Illinois	32		
3. Louisville	30		
Middle Tenn.	30		
5. Marshall	29		
Interceptions Team INT			
1. Illinois	24		
2. Middle Tennessee	20		

19

19

19

TOPS ON TOP

From 2014-2022, WKU won more games then any Conference USA league member.

TEAM	2014-22
WKU	72-47
LA Tech	63-51
MTSU	58-54
UAB	56-32
UTSA	56-56
FAU	51-58
North Texas	49-64
FIU	41-63
Rice	33-71
UTEP	33-73
Charlotte	29-62

CHANGING COLLEGE FOOTBALL THROUGH THE TRANSFER PORTAL

Head Coach Tyson Helton has not been shy about his intentions to continue utilizing the transfer portal to build his team each year. In his media day to kick off the season, Helton certainly pounded home that exact point.

"I really like the transfer portal. I've said that all along. It has its goods and its bads. The good thing is you can always transform a roster when you need to. I don't think there's really any excuses anymore to say hey, well we weren't really able to get this guy or develop this group or we're really young, because you have an opportunity from year to year to create the team you want to create."

This year's WKU Football roster includes...

- -52 total transfers
- -15 transfers who previously played at Power 5 programs
- -8 transfers from Group of 5 programs
- -7 transfers from FCS programs
- -21 transfers from Division II/junior colleges

Thanks to Helton's willingness to adopt and embrace the transfer portal, ESPN last fall named him one of The 11 Biggest Power Brokers and Advocates Shaping the Future of College Football.

"I look at NFL free agency," Helton told ESPN. "You get an opportunity to make your team what you want it to be every year. You know, you can't get down when a guy leaves, because there's the next star out there somewhere and you just got to keep flipping those rocks over to find them. My job as a head coach is to recreate that team and to get that production again. The next Bailey Zappe is out there somewhere."



WKU

USC

NC State



REED AND EVANS EARN CONFERENCE USA PRESEASON AWARDS

Austin Reed was selected as the Conference USA Offensive Player of the Year while JaQues Evans was named Conference USA Defensive Player of the Year, league officials announced in July. Reed is coming off a 2022 season in which he was the leading passer in all of college football with 4,746 yards. The Florida native also tossed 40 touchdowns while rushing for an additional eight. Reed's biggest performance of the season came in WKU's win over South Alabama in the New Orleans Bowl when he threw for 497 yards and four touchdowns, which led to him being named the bowl game's MVP. Reed was also named Conference USA's Newcomer of the Year at the end of the season.

Evans was WKU's leading tackler in 2022 with 106 takedowns, including 14 tackles for loss and nine sacks. The sophomore linebacker also broke up four passes, hurried the quarterback eight times and recovered two fumbles. In WKU's bowl-clinching victory against Rice, Evans returned a fumble for a touchdown, one of the WKU defense's six touchdowns on the season, which led all of college football. Evans and the Hilltopper defense also forced 32 turnovers on the season, which was the best mark in the country. He hit double-digit tackles on three games throughout the year, his season-high being 15 against North Texas. Evans was named to CUSA's First Team at season's end for his big year.

REED AND CORLEY NAMED TO MAXWELL AWARD WATCH LIST

WKU quarterback Austin Reed and receiver Malachi Corley were named to the Maxwell Award watch list, the Maxwell Football Club announced in July. The Maxwell Award has been presented annually to the most outstanding player in college football since 1937 and is named in honor of Robert "Tiny" Maxwell who was a former standout at Swarthmore College and a renowned sports writer and football official. The Maxwell Football Club along with Pro Football Focus (PFF) and Phil Steele Publications will once again partner for the selection committee for this award. PFF provides detailed metrics and performance-based assessments to selection committee staff, with several senior PFF analysts are members of the Maxwell Football Club selection committee. Phil Steele's College Football Preview is generally recognized as the most complete preseason magazine. Semifinalists for the Maxwell Award will be announced November 13, 2023, while the three finalists for the Maxwell Award will be unveiled November 28, 2023. The winners of the 87th Maxwell Award will be announced as part of the ESPN Home Depot College Football Awards Show held on December 7, 2023. The formal presentations of the Maxwell Award will be made at the Maxwell Football Club Awards in March 2024.

EVANS NAMED TO THREE DEFENSIVE WATCH LISTS

WKU linebacker JaQues Evans has racked up four preseason watch lists nominations including the Bronko Nagurski Trophy, Butkus Award, and the Bednarik Award. The Bronko Nagurski Trophy is awarded to the top defensive player in college football, voted on by members of the FWAA and the Charlotte Touchdown Club. Finalists for the Bronko Nagurski Trophy will be announced on November 15 with the winner being unveiled December 4 at the Bronko Nagurski Awards Banquet in Charlotte, N.C. The Butkus Award selects the top 51 linebackers in the country as a nod to the storied "51" pro jersey worn by the award's namesake, Dick Butkus, who was named by NFL Films as the greatest defensive player in football history. The award semifinalists are expected to be named Oct. 30 with finalists to follow Nov. 20. The winner will be named on or before Dec. 6. The Bednarik Award has been presented to the College Defensive Player of the Year since 1994 and is named in honor of Chuck "Concrete Charlie" Bednarik who was an All-American player at the University of Pennsylvania and later a multiple year All Pro linebacker and center for the Philadelphia Eagles. He is a member of both the College and Pro Football Halls of Fame and was the last NFL player to be a full-time player on both offense and defense. Semifinalists for the Chuck Bednarik Award will be announced November 13, 2023, while the three finalists for the Bednarik Award will be unveiled November 28, 2023. The winners of the 29th Chuck Bednarik Award will be announced as part of the ESPN Home Depot College Football Awards Show held on December 7, 2023. The formal presentations of the Chuck Bednarik Award will be made at the Maxwell Football Club Awards in March 2024.

IT RUNS IN THE FAMILY

The 2023 Hilltoppers feature all sorts of family ties up and down the roster. Redshirt freshman quarterback Turner Helton is the nephew of head coach Tyson Helton. Coach Helton's brother, Clay Helton, who is the head football coach at Georgia Southern, is Turner Helton's father. The other redshirt freshman quarterback on the roster, Caden Veltkamp, is the son of WKU's head strength and conditioning coach, Jason Veltkamp. The all-star duo of Bailey Zappe and Jerreth Sterns from the 2021 WKU team both have younger brothers suiting up for the Tops this season. Redshirt sophomore Josh Sterns plays wide receiver for WKU while redshirt freshman Trent Zappe is part of WKU's linebacker room.

HOMETOWN HEROES

WKU features seven players this season from Bowling Green, Ky. Javy Bunton, Terrion Thompson, Zach Burt, and Elvin Fofanah all came to The Hill from Bowling Green High School while Caden Veltkamp and Colt Jackson attended South Warren High School. Lofton Howard is the only Bowling Green native on the roster to attend Greenwood High School.

2023 PRESEASON HONORS

AUSTIN REED

East-West Shrine Bowl 1000 CUSA Preseason Offensive Player of the Year Maxwell Award Watch List Wuerffel Trophy Watch List Davey O'Brien Award Watch List Walter Camp Award Watch List Manning Award Watch List ESPN College Football's Top 100 Reese's Senior Bowl Watch List

MALACHI CORLEY

Phil Steele Preseason All-American East-West Shine Bowl 1000 Maxwell Award Watch List Wuerffel Trophy Watch List Biletnikoff Award Watch List Bruce Feldman's Freak List Reese's Senior Bowl Watch List

JAQUES EVANS

2023 All-State AFCA Good Works Team Nominee East-West Shine Bowl 1000 CUSA Preseason Defensive Player of the Year Bronko Nagurski Trophy Watch List Wuerffel Trophy Watch List Butkus Award Watch List Bednarik Award Watch List

QUANTAVIOUS LESLIE

East-West Shrine Bowl 1000 Outland Trophy Watch List

DAVION ERVIN-POINDEXTER

Doak Walker Award Watch List

UPTON STOUT

Jim Thorpe Award Watch List

WES DORSEY

East-West Shrine Bowl 1000

CUSA PLAYERS OF THE WEEK

Aug. 28	Oct. 16
O: WR Smoke Harris, La Tech	O: QB Diego Pavia, NMSU
D: S Jeremiah Harris, Jax State	D: DLMauriceWestmoreland,UTEP
ST: P Jack Dawson, Jax State	ST:P Joshua Sloan, UTEP
Sept. 4	Oct. 23
O: WR Kris Mitchell, FIU	O: QB Zion Webb, Jax State
D: LB JaQues Evans, WKU	D: LB Reggie Peterson, FIU
ST: K Lucas Carneiro, WKU	ST: K Alen Karajic, Jax State
C 11	Oct. 30
Sept. 11 O: RB Kejon Owens, FIU	O: QB Kaidon Salter, Liberty
D: LB Tyrice Knight, UTEP	D: DL J-Rock Swain, Jax State
ST: K Jacob Barnes, La Tech	ST: K Buzz Flabiano, UTEP
31. K Jacob Barries, La Tecri	31. K Buzz Flabiano, OTEF
Sept. 18	Nov. 6
O: QB Kaidon Salter, Liberty	O: RB Quinton Cooley, Liberty
D: LB Sam Brumfield, MTSU	D: DB Da'Marcus Crosby, SHSU
ST: K Ethan Albertson, NMSU	ST: K Colby Sessums, SHSU
Sept. 25	Nov. 13
O: QB Kaidon Salter, Liberty	O: QB Kaidon Salter, Liberty
D: DL Chris Hardie, Jax State	D: LB Kavian Gaither, SHSU
ST: P Jack Dawson, Jax State	ST: K Ethan Albertson, NMSU
	l
Oct. 2	Nov. 20
O: QB Logan Smothers, Jax State	O: QB Diego Pavia, NMSU
D: LB Bryson Washington, WKU	D: LB Gabe Peterson, NMSU
ST:PR Smoke Harris, LA Tech	ST: DB Kekoura Tamue, Jax State
Oct. 9	
O: WR Malachi Corley, WKU	Nov. 27
D: DL Chris Hardie, Jax State	O: QB Austin Reed, WKU
ST:P Max Morgan, Liberty	D: LB Trevor Williams, SHSU
21. Max morgan, Liberty	ST: K Ethan Albertson, NMSU



TOPS IN THE WKU RECORD BOOK

Completions (Career)			
Player Completions			
1. Brandon Doughty, 2011-	-15 1,023		
2. Jef Cesarone, 1984-87	735		
3. Austin Reed, 2021-pres.	678		
4. Kawaun Jakes, 2009-12	648		
5. Mike White, 2016-17	648		
Touchdown Passes (Career)			
Player TDs			
1. Brandon Doughty, 2011-	-15 111		
2. Austin Reed, 2022-pres.	71		
3. Mike White, 2016-17	63		
4. Bailey Zappe, 2021	62		
5. Kawaun Jakes, 2009-12	51		
Parantians (Caraor)			

Receptions	(Career)
------------	----------

ns
55
253
109
94
71

Touchdown Receptions (Career)

Pla	nyer	TDs
1.	Taywan Taylor, 2013-16	41
2.	Malachi Corley, 2020-pres.	29
3.	Nicholas Norris, 2013-16	26
4.	Eddie Preston, 1976-79	22
5.	Willie McNeal, 2010-14	21
	Porter Williams, 1970-73	21
7.	Jared Dangerfield, 2014-15	19
	Curtis Hamilton, 2004-07	19
	Jay Davis, 1968-71	19
10	17	

Receiving Yards (Career)

Player

1.	Taywan Taylor, 2013-16	4,234	
2.	Nicholas Norris, 2013-16	3,091	
3.	Malachi Corley, 2020-pres.	3,235	
4.	Lucky Jackson, 2016-19	2,680	
5.	Curtis Hamilton, 2004-07	2,324	
6.	Jay Davis, 1968-71	2,236	
7.	Willie McNeal, 2010-14	2,181	
8.	Keith Paskett, 1983-86	2,117	
9.	Eddie Preston, 1976-79	2,083	
10.	10. Joey Stockton, 1995-97 2,057		

Field Goals, Made (Career)

Pla	FGs		
1.	Garrett Schwettman, 2012-15	54	
2.	Brayden Narveson, 2020-22	51	
	Chris James, 2004-07	51	
4.	Peter Martinez, 2000-02	49	
5.	Dan Maher, 1985-88	47	
6.	Jeff Poisel, 1996-99	31	
7.	Matt Lange, 2002-03	23	
8.	Cory Munson, 2019-pres.	20	
9.	Jim Griffiths, 1980-82	19	
10	10. Ryan Nuss, 2015-18 18		

ALL-CENTURY TEAM

WKU is playing its 105th season of football this fall. The program played its first game in 1913. The Hilltoppers celebrated their 100th season of football in 2018 and, uniquely enough, it was also the 100th season of men's basketball and baseball on The Hill. To celebrate, WKU voted on and named an All-Century Team and wore a commemorative patch on the team's jerseys.

WKU FOOTBALL ALL-CENTURY TEAM (2018)

CO-HEAD COACHES			
Jimmy Feix	1968-83		
Jack Harbaugh	1989-02		
OFFENSE			
Brandon Doughty	2013-15	Quarterback	
Bobby Rainey	2008-11	Running Back	
Dickie Moore	1965-68	Running Back	
Jack Doyle	2009-12	Tight End	
Taywan Taylor	2013-16	Wide Receiver	
Porter Williams	1970-73	Wide Receiver	
Nicholas Norris	2013-16	Wide Receiver	
Forrest Lamp	2013-16	Offensive Line	
Buster Ashley	2001-04	Offensive Line	
Chris Price	1999-02	Offensive Line	
David Carter	1973-76	Offensive Line	
Jim "Yogi" Hardin	1955-58	Offensive Line	

BOLD - Denotes captain	n of that group
-------------------------------	-----------------

DEFENSE		
Lawrence Brame	1967-70	Defensive Line
John Bushong	1971-74	Defensive Line
Tim Ford	1979-81	Defensive Line
Quanterus Smith	2009-12	Defensive Line
Sherrod Coates	1999-02	Linebacker
Paul Gray	1980-83	Linebacker
Rick Green	1972-75	Linebacker
Dale Lindsey	1963-64	Linebacker
Jim Burt	1961-64	Defensive Back
Joseph Jefferson	1998-01	Defensive Back
Virgil Livers	1971-74	Defensive Back
Mel Mitchell	1999-01	Defensive Back

SPECIAL TEAMS/ALL-PURPOSE Garrett Schwettman 2012-15 Kicker Brian Claybourn 2001-04 Punter Antonio Andrews 2010-13 Kick Returner Joey Stockton 1994-97 Kick Returner Willie Taggart 1995-98 All-Purpose

PRO TOPS

Hilltoppers going on to play at the next level has become a regular tradition for WKU as 12 former Tops currently have spots on NFL rosters. Nine former Hilltoppers are listed on active NFL rosters, while there are three on practice squads.

Player	Years at WKU	NFL Team
George Fant, OT	2011-15	Houston Texans
Tyler Higbee, TE	2011-15	Los Angeles Rams
Mike White, QB	2015-17	Miami Dolphins
Lucky Jackson, WR	2015-19	Minnesota Vikings*
DeAngelo Malone, DE	2017-21	Atlanta Falcons
Bailey Zappe, QB	2021	New England Patriots
Brodric Martin, DT	2021-22	Detroit Lions
Kahlef Hailassie, DB	2021-22	Cleveland Browns
Jordan Meredith, OG	2016-20	Las Vegas Raiders
Devon Key, DB	2016-20	Denver Broncos*
Mitchell Tinsley, WR	2020-21	Washington Commanders
Mason Brooks, OL	2018-21	Washington Commanders*
		*Denotes practice squad

NEW THREADS

Yards

WKU is wearing new uniform this fall, starting with a black pants, red top and chrome helmet combo in the Week 1 win over South Florida and a white out uniform in Week 2 against HCU. WKU debuted new helmets at No. 6/4 Ohio State. Stripes were added to the jerseys, the pants and the helmets this fall. There are bigger helmet decals and a new facemask cover. The pants also include the "Tops" script logo under the belt. WKU wore helmets featuring seven different variations of Big Red against Liberty, based on position, and broke out the old-school stacked WKU logo on helmets for the homecoming game against New Mexico State.

COACHING CAROUSEL

Of WKU's 11 full-time assistant coaches, only three (defensive coordinator Tyson Summers, special teams coordinator/tight ends coach Andy LaRussa, and co-offensive coordinator/O-line coach Zach Lankford) were on staff in 2022. Head coach Tyson Helton hired offensive coordinator and quarterbacks coach Drew Hollingshead, running backs coach Andre Crenshaw and receivers coach Michael Spurlock on the offensive side, and defensive backs coach Da'Von Brown, defensive line coach Carson Hall, inside linebackers coach Davis Merritt, outside linebackers coach Jamar Chaney, and defensive backs pass game specialist Jason Martin on the defensive side.

TOPS LIVE RADIO SHOW

Tune in for the Tops Live Radio Show on select Monday nights during the season. The show can be heard live on 100.7 FM and 1450 AM in Bowling Green, or seen on the WKU Athletics Facebook page via Facebook live.

COLLEGE PRESS BOX

Collegepressbox is the official media website for Division I football. Access and download game notes, quotes, statistics, media guides, headshots, logos and more for all FBS schools, conferences, postseason games, awards and the College Football Playoff. For access, please register for an account at collegepressbox.com/register.



UNIFORM TRACKER

Since 2013, the Hilltoppers have worn multiple jersey combinations. WKU swtiched to Nike uniforms in 2017 after wearing Russell previously. Here is the breakdown of WKU's record by uniform combination.

RECORD BY UNIFORM COMBINATION SINCE 2013

RED-RED (12-4)

Sept. 28, 2013 Navy	W, 19-7
Oct. 3, 2013 at UL Monroe	W, 31-10
Nov. 30, 2013 Arkansas State	W, 34-31
Aug. 29, 2014Bowling Green	W, 59-31
Oct. 4, 2014 UAB	L, 39-42
Nov. 8, 2014 UTEP	W, 35-27
Oct. 10, 2015 MTSU	W, 58-28
Sept. 24, 2016Vanderbilt	L, 30-31 (OT)
Nov. 5, 2016 FIU	W, 49-21
Sept. 8, 2018 Maine	L, 28-31
Oct. 19, 2019 Charlotte	W, 30-14
Sept. 19, 2020Liberty	L, 24-30
Oct. 30, 2021 Charlotte	W, 45-13
Dec. 18, 2021 vs. App State	W, 59-38
Nov. 11, 2022 vs. Rice	W, 45-10
Sept. 28, 2023 vs. MTSU	W, 31-10

RED-W洲语(9-4)

Aug. 31, 2013 vs. Kentucky	W, 35-26
Oct. 26, 2013 Troy	L, 26-32
Dec. 24, 2014 vs. Central Michiga	nW, 49-48
Dec. 5, 2015 Southern Miss	W, 45-28
Oct. 22, 2016 Old Dominion	W, 59-24
Dec. 3, 2016 LA Tech	W, 58-44
Sept. 2, 2017 Eastern Kentucky	W, 31-17
Sept. 16, 2017LA Tech	L, 22-23
Oct. 14, 2017 Charlotte	W, 45-14
Oct. 27, 2018 FIU	L, 17-38
Oct. 12, 2019 Amy	W, 17-8
Oct. 10, 2020 Marshall	L, 14-38
Nov. 11, 2023 New Mexico State	L, 29-38

RED-BLACK (12-5)

W, 45-7
W, 41-38
W, 35-19
W, 46-14
W, 45-7
W, 51-31
L, 28-42
W,41-38 (30T)
L, 21-38
W, 31-26
L, 10-41
W, 10-7
L, 46-52
W, 48-21
W, 38-27
L, 13-40
W, 41-24

BLACK-RED (2-1)

Nov. 2, 2019 1	-lorida Atlantic	L, 24-35
Nov. 20, 2021 I	Florida Atlantic	W, 52-17
Nov. 18, 2023 S	Sam Houston	W, 28-23

BLACK-W洲堰 (1-0)

Nov. 17, 2018 UTEP W, 40-16

BLACK-BLACK (5-5)

Oct. 15, 2013 Louisiana Lafayette	L,	20-	37
Oct. 25, 2014 Old Dominion	W,	66-	51
Nov. 15, 2014 Army	W,	52-	24
Nov. 27, 2015 Marshall	W,	49-	28
Sept. 29, 2018Marshall	L,	17-	20
Aug. 29, 2019Central Arkansas	L,	28-	35
Nov. 21, 2020 FIU	W,	38-	21
Sept. 25, 2021Indiana	L,	31-	33
Oct. 21, 2022 UAB	W,	20-	17
Oct. 24, 2023 Liberty	L.	29-	42

W:::-RED (22-10)

Sept. 7, 2013 at Tennessee	L, 20-52
Nov. 2, 2013 at Georgia State	W, 44-28
Nov. 9, 2013 at Army	W, 21-17
Nov. 23, 2013 at Texas State	W, 38-7
Sept. 6, 2014 at Illinois	L, 34-42
Sept. 27, 2014at Navy	W, 36-27
Oct. 18, 2014 at Florida Atlantic	L, 38-45
Nov. 1, 2014 at LA Tech	L, 10-59
Nov. 28, 2014 at #19 Marshall W,	67-66 (OT)
Sept. 3, 2015 at Vanderbilt	W, 14-12
Sept. 19, 2015at Indiana	L, 35-38
Oct. 15, 2015 at North Texas	W, 55-28
Oct. 31, 2015 at Old Dominion	W, 55-30
Dec. 21, 2015 vs. South Florida	W, 45-35
Sept. 17, 2016at Miami (Ohio)	W, 31-24
Nov. 26, 2016 at Marshall	W, 60-6
Aug. 31, 2018at #4 Wisconsin	L, 3-34
Nov. 10, 2018 at Florida Atlantic	L, 15-34
Sept. 7, 2019 at FIU	W, 20-14
Oct. 5, 2019 at Old Dominion	W, 20-3
Oct. 17, 2020 at UAB	L, 14-37
Dec. 6, 2020 at Charlotte	W, 37-19
Sept. 11, 2021at Army	L, 35-38
Oct. 16, 2021 at Old Dominion	W, 43-20
Oct. 23, 2021 at FIU	W, 34-19
Nov. 13, 2021 at Rice	W, 42-21
Oct. 15, 2022 at MTSU	W, 35-17
Oct. 29, 2022 at Florida Atlantic	W, 32-31
Dec. 21, 2022 vs. South Alabama	W, 44-23
Sept. 23, 2023 at Troy	L, 24-27
Oct. 5, 2023 at LA Tech	W, 35-28
Nov. 4, 2023 at UTEP	W, 21-13

W出版。W知版 (17-13)

Sept. 14, 2013at South Alabama	L, 24-31
Sept. 21, 2013Morgan State	W, 58-17
Sept. 19, 2014 at MTSU L, 4	7-50 (3OT)
Sept. 26, 2015Miami (Ohio)	W, 56-14
Oct. 3, 2015 at Rice	W, 49-10
Oct. 24, 2015 at #5 LSU	L, 20-48
Nov. 21, 2015 at FIU	W, 63-7
Sept. 10, 2016at #1 Alabama	L, 10-38
Oct. 1, 2016 Houston Baptist	W, 50-3
Oct. 15, 2016 at MTSU W, 4	4-43 (2OT)
Sept. 9, 2017 at Illinois	L, 7-20
Sept. 23, 2017Ball State	W, 33-21
Oct. 7, 2017 at UTEP	W, 15-14
Oct. 20, 2017 at Old Dominion	W, 35-31
Nov. 11, 2017 at Marshall	L, 23-30
Dec. 16, 2017 vs. Georgia State	L, 17-27
Sept. 22, 2018at Ball State	W, 28-20
Oct. 13, 2018 at Charlotte	L, 14-40
Oct. 20, 2018 Old Dominion	L, 34-37
Nov. 24, 2018 at LA Tech	W, 30-15
Sept. 28, 2019UAB	W, 20-13
Oct. 26, 2019 at Marshall	L, 23-26
Oct. 24, 2020 Chattanooga	W, 13-10
Sept. 2, 2021 UT Martin	W, 59-21
Dec. 3, 2021 at UTSA	L, 41-49
Sept. 3, 2022 at Hawaii	W, 49-17
Sept. 24, 2022 FIU	W, 73-0
Oct. 1, 2022 Troy	L, 27-34
Sept. 9, 2022 Houston Christian	W, 52-22
Oct. 17, 2023 at Jax State	L, 17-20

₩₩₩₩**Ξ-BLACK (7-13)**

Oct. 6, 2016 at LA Tech	L, 52-55
Oct. 29, 2016 at Florida Atlanti	c W, 52-3
Nov. 4, 2017 at Vanderbilt	L, 17-31
Nov. 24, 2017 at FIU	L, 17-41
Sept. 15, 2018at Louisville	L, 17-20
Nov. 2, 2018 at MTSU	L, 10-29
Nov. 9, 2019 at Arkansas	W, 45-19
Nov. 23, 2019 at Southern Miss	W, 28-10
Dec. 30, 2019 vs. Western Michig	gan W, 23-20
Sept. 12, 2020at Louisville	L, 21-35
Oct. 3, 2020 at MTSU	W, 20-17
Nov. 7, 2020 at Florida Atlanti	c L, 6-10
Dec. 26, 2020 vs. Georgia State	L, 21-39
Oct. 2, 2020 at #16/17 Michiga	n St. L, 31-48
Nov. 21, 2021 at Marshall	W, 53-21
Sept. 17, 2022 at Indiana	L, 30-33 (OT)
Oct. 8, 2022 at UTSA	L, 28-31
Nov. 5, 2022 at Charlotte	W, 59-7
Nov. 19, 2022 at Auburn	L, 17-41
Sept. 16, 2023 at No. 6/4 Ohio S	tate L, 10-63
Nov. 25, 2023 at FIU	W, 41-28

TOPS IN CONFERENCE USA (2023)

Conference USA Standi	ngs	
Team	Ovr.	Conf.
Liberty*	13-0	9-0
New Mexico State^	10-4	7-2
Jax State	8-4	6-2
WKU	<i>7-5</i>	5-3
Middle Tennessee	4-8	3-5
UTEP	3-9	2-6
Sam Houston	3-9	2-6
Louisiana Tech	3-9	2-6
FIU	4-8	1-7
	*CUSA Champion	
	^CUSA Runner-Up	

Scoring Offense

Tea	Team Points/G	
1.	Liberty	40.77
2.	WKU	29.83
3.	Jax State	29.83
4.	New Mexico State	28.71
5.	Louisiana Tech	25.92

Total Touchdowns Scored

TD
72
50
48
45
39

Offensive Yards Per Play

Tea	am	Avg./Play
1.	Liberty	7.27
2.	New Mexico State	6.98
3.	WKU	5.90
4.	Louisiana Tech	5.74
5.	Middle Tennessee	5.71

Passing Offense

Tea	am	Yards/G
1.	WKU	287.92
2.	Middle Tennessee	266.00
3.	Louisiana Tech	260.92
4.	FIU	229.33
5.	New Mexico State	224.86

Turnover Margin

Tea	am	Margin
1.	Liberty	9
2.	Jax State	9
3.	WKU	7
4.	Sam Houston	4
5.	New Mexico State	-3

Sacks Against

Te	am	Avg.
1.	Liberty	0.69
2.	WKU	0.75
3.	Jax State	1.25
4.	New Mexico State	1.42
5.	Sam Houston	1.58



CAREER-HIGHS at WKU

QUARTERBACK

#16 Austin Reed

Completions: 39, vs. Troy 10/1/22 Attempts: 56, vs. Troy 10/1/22 Passing Yards: 497, vs. South Alabama 12/21/22 Passing Touchdowns: 6, at Charlotte 11/5/22 Interceptions: 0, 8x, most recently at FIU 11/25/23 Longest Completion: 76, vs. FIU 9/24/22 Rushing Attempts: 12, at Middle Tennessee 10/15/22 Rushing Yards: 43, 2x, at UTSA 10/8/22 Longest Rush: 26, at Jax State 10/17/23 Rushing Touchdowns: 2, vs. UAB 10/21/22

RUNNING BACK

#2 Davion Ervin-Poindexter

Attempts: 17, at Florida Atlantic 11/26/22 Rushing Yards: 108, at Florida Atlantic 11/26/22 Longest Rush: 37, at Charlotte 11/5/22 Rushing Touchdowns: 2, vs. FIU 9/24/22 Receptions: 3, 3x, most recently at FIU 11/25/23 Receiving Yards: 33, vs. South Alabama 12/21/22 Longest Reception: 34, vs. South Alabama 12/21/22 Receiving Touchdowns: 1, vs. Middle Tennessee 9/28/23

#3 Elijah Young

Attempts: 15, vs. Sam Houston 11/18/23 Rushing Yards: 139, at UTEP 11/4/23 Longest Rush: 64, at UTEP 11/4/23 Rushing Touchdowns: 2, at UTEP 11/4/23 Receptions: 4, 2x, most recently at FIU 11/25/23 Receiving Yards: 84, vs. New Mexico State 11/11/23 Longest Reception: 72, vs. New Mexico State 11/11/23 Receiving Touchdowns: 1, 2x, most recently vs. New Mexico State 11/11/23

#7 L.T. Sanders

Attempts: 16, vs. UAB 10/21/22 Rushing Yards: 120, vs. UAB 10/21/22 Longest Rush: 56, vs. Middle Tennessee 9/28/23 Rushing Touchdowns: 1, vs. FIU 9/24/22

#30 Markese Stepp

Attempts: 9, 2x, most recently at LA Tech 10/5/23 Rushing Yards: 76, at LA Tech 10/5/23 Longest Rush: 56, at LA Tech 10/5/23 Rushing Touchdowns: 1, 2x, most recently vs. Sam Houston 11/18/23

WIDE RECEIVER

#4 Michael Mathison

Receptions: 9, vs. Troy 10/1/22 Receiving Yards: 160, vs. Troy 10/1/22 Longest Reception: 55, vs. Troy 10/1/22 Receiving Touchdowns: 1, 3x, most recently at Charlotte 11/5/22

#5 Blue Smith

Receptions: 5, vs. USF 9/2/23 Receiving Yards: 50, vs. USF 9/2/23 Longest Reception: 21, at No. 6/4 Ohio State, 9/16/23 Receiving Touchdowns: 1, vs. HCU 9/9/23

#6 Jimmy Holiday

Receptions: 4, vs. HCU 9/9/23 Receiving Yards: 62, vs. HCU 9/9/23 Longest Reception: 39, at FIU 11/25/23

Receiving Touchdowns: 1, 2x, most recently at FIU 11/25/23

#8 Easton Messer

Receptions: 9, vs. HCU 9/9/23 Receiving Yards: 116, vs. HCU 9/9/23 Longest Reception: 44, vs. FIU 9/24/22

Receiving Touchdowns: 1, 5x, most recently at FIU 11/25/23

#9 Josh Sterns

Receptions: 4, vs. Middle Tennessee 11/6/21 Receiving Yards: 32, vs. Indiana 9/25/21 Longest Reception: 24, 2x, most recently vs. UTSA 10/9/21

#11 Malachi Corley

Receptions: 12, at Auburn 11/19/22 Receiving Yards: 207, at LA Tech 10/5/23 Longest Reception: 76, vs. FIU 9/24/22 Receiving Touchdowns: 3, 2x, most recently at LA Tech 10/5/23

#15 K.D. Hutchinson

Receptions: 5, vs. FIU 9/24/22 Receiving Yards: 52, at Jax State 10/17/23 Longest Reception: 45, at FIU 11/25/23 Receiving Touchdowns: 1, at FIU 11/25/23

#17 Dalvin Smith

Receptions: 8, vs. Liberty 10/24/23 Receiving Yards: 145, vs. South Alabama 12/21/22 Longest Reception: 47, at Charlotte 11/5/22 Receiving Touchdowns: 1, 14x, most recently vs. Sam Houston 11/18/23

#18 Moussa Barry

Receptions: 3, vs. Middle Tennessee 9/28/23 Receiving Yards: 51, vs. USF 9/2/23 Longest Reception: 51, vs. USF 9/2/23 Receiving Touchdowns: 1, vs. USF 9/2/23

#19 Craig Burt Jr.

Receptions: 6, vs. Sam Houston 11/18/23 Receiving Yards: 68, vs. UT Martin 9/2/21 Longest Reception: 54, vs. UT Martin 9/2/21

Receiving Touchdowns: 1, 6x, most recently at FIU 11/25/23

#82 Denzil Alleyne

Receptions: 2, vs. FIU 9/24/22 Receiving Yards: 13, vs. FIU 9/24/22 Longest Reception: 8, vs. FIU 9/24/22 Receiving Touchdowns, 1 vs. HCU 9/9/23

TIGHT END

87 River Helms

Receptions: 3, 2x, most recently vs. Liberty 10/24/23 Receiving Yards: 76, vs. Liberty 10/24/23 Longest Reception: 63, vs. Liberty 10/24/23 Receiving Touchdowns: 1, 3x, most recently vs. Liberty 10/24/23

DEFENSIVE LINE

#13 Terrion Thompson

Tackles: 6, vs. USF 9/2/23 Solo Tackles: 4, at Jax State 10/17/23 Assist Tackles: 3, 2x, most recently vs USF 9/2/23 TFL: 1.0, 7x, most recently vs. New Mexico State 11/11/23 TFL Yards: 5, 2x, most recently vs. USF 9/2/23 Sacks: 1.0, 3x, most recently at Troy 9/23/23 Sack Yards: 5, 2x, most recently vs. USF 9/2/23 QB Hurries: 1, 3x, most recently at Charlotte Fumble Recoveries: 1, at Troy 9/23/23 Fumble Recovery yards: 63, at Troy 9/23/23

#44 Dareon Goodrum

Tackles: 3, vs. South Alabama 12/21/22 Solo Tackles: 2, 2x, most recently at Auburn 11/19/22 Assist Tackles: 2, 2x, most recently vs. South Alabama 12/21/22 TFL: 1.5, 5, vs. Austin Peay 8/27/22 TFL Yards: 12, vs. South Alabama 12/21/22 Sacks: 1.5, vs. South Alabama 12/21/22 Sack Yards: 12, vs. South Alabama 12/21/22 Fumble Recoveries: 1, vs. Rice 11/12/22 Pass Breakups: 1, at Jax State 10/17/23



CAREER-HIGHS at WKU

#92 Marcus Patterson

Tackles: 3, 2x, most recently vs. Sam Houston 11/18/23 Solo Tackles: 2, vs. FIU 9/24/22 Assist Tackles: 2, vs. Sam Houston 11/18/23 QB Hurries: 1, vs. Sam Houston 11/18/23

94 Jayden Loving

Tackles: 7, at Troy 9/23/23 Solo Tackles: 4, at Troy 9/23/23 Assist Tackles: 3, 2x, most recently vs. Middle Tennessee 9/28/23 Sacks: 1.0, 2x, most recently at UTEP 11/4/23 TFL: 1.0, 3x, most recently at UTEP 11/4/23 Pass Breakups: 1, 2x, most recently at Troy 9/23/23 QB Hurries: 2, at FIU 11/25/23

#95 Deante McCray

Tackles: 9, at Troy 9/23/23 Solo Tackles: 5, at Troy 9/23/23 Assist Tackles: 4, at Troy 9/23/23 Sacks: 2, at Troy 9/23/23 Sack Yards: 11, at Troy 9/23/23 TFL: 2, at Troy 9/23/23 TFL Yards: 11, at Troy 9/23/23 Forced Fumbles: 1, vs. Sam Houston 11/18/23 QB Hurries: 3, vs. Sam Houston 11/18/23 Pass Breakups: 1, at Jax State 10/17/23

#98 Hosea Wheeler

Tackles: 6, 2x, most recently vs. Middle Tennessee 9/28/23 Solo Tackles: 4, 2x, most recently vs. Middle Tennessee 9/28/23 Assist Tackles: 3, vs. vs. USF 9/2/23 Sacks: 1, 2x, most recently at Jax State 10/17/23 Sack Yards: 8, at Jax State 10/17/23 TFL: 1, 3x, most recently vs. New Mexico State 11/11/23 TFL Yards: 8, at Jax State 10/17/23 Interceptions: 1, at No. 6/4 Ohio State, 9/16/23 Forced Fumbles: 1, at No. 6/4 Ohio State, 9/16/23 QB Hurries: 1, at UTEP 11/4/23

LINEBACKERS

#3 JaQues Evans

Tackles: 15, vs. North Texas 10/29/22
Solo Tackles: 9, vs. Austin Peay 8/27/22
Assist Tackles: 7, vs. North Texas 10/29/22
TFL: 2.5, 3x., most recently vs. South Alabama 12/21/22
TFL Yards: 20, vs. Florida Atlantic 11/20/21
Sacke: 25, vs. Austin Peay 8/27/22 Sacks: 2.5, vs. Austin Peay 8/27/22 Sack Yards: 20, vs. Florida Atlantic 11/20/21 Fumble Recoveries: 1, 5x, most recently vs. HCU 9/9/23 Fumbles Returned For Touchdowns: 2x, most recently vs. USF 9/2/23 QB Hurries: 3, at Charlotte 11/5/22 Pass Breakups: 1, 6x, most recently vs. USF 9/2/23

#10 Desmyn Baker
Tackles: 9, at UTEP 11/4/23
Solo Tackles: 5, vs. New Mexico State 11/11/23
Assist Tackles: 6, at UTEP 11/4/23
Sacks: 1, at Jax State 10/17/23
Sack Yards: 5, at Jax State 10/17/23
TFL: 1.5, at UTEP 11/4/23
TFL Yards: 5, at Jax State 10/17/23
Interceptions: 1, 2x, most recently vs. Sam Houston 11/18/23
Interception Yards: 8, vs. USF 9/2/23
Forced Fumbles: 1, at Troy 9/23/23

#15 Aaron Key

Tackles: 5, 3x, most recently at UTEP 11/4/23
Solo Tackles: 5, 2x, most recently vs. USF 9/2/23
Assist Tackles: 3, 2x, most recently at UTEP 11/4/23
TFL: 2.0, at Middle Tennessee 10/15/22 TFL: 2.0, at Middle Tennessee 10/15/22 TFL Yards: 25, at Middle Tennessee 10/15/22 Sacks: 1.0, at Middle Tennessee 10/15/22 Sack Yards: 21, at Middle Tennessee 10/15/22 Forced Fumbles: 1, at UTSA 10/8/22 Fumble Recoveries: 1, vs. FIU 9/24/22 Interceptions: 1, vs. USF 9/2/23 Fumble Returned for Touchdown: 1, vs. FIU 9/24/22 QB Hurries: 1, vs. North Texas 10/29/22

#20 Bryson Washington

Tackles: 7, vs. Middle Tennessee 9/28/23 Solo Tackles: 3, 3x, most recently vs. Middle Tennessee 9/28/23 Assist Tackles: 4, vs. Middle Tennessee 9/28/23 TFL: 1, at LA Tech 10/5/23 TFL Yards: 1, at LA Tech 10/5/23 Forced Fumbles: 1, at No. 6/4 Ohio State, 9/16/23 Fumble Recoveries: 1, vs. Middle Tennessee 9/28/23 Interceptions: 1, vs. Middle Tennessee 9/28/23 Pass Breakups: 2, vs. Middle Tennessee 9/28/23

#23 Rashion Hodge

Tackles: 5, vs. USF, 9/2/23 Solo Tackles: 4, vs. USF, 9/2/23 Assist Tackles: 2, 3x, most recently vs. New Mexico State 11/11/23 Pass Breakups: 1, at Jax State 10/17/23

#31 Anthony Brackenridge

Tackles: 5, at UTSA 10/8/22 Solo Tackles: 3, at Charlotte 11/5/22 Assist Tackles: 4, at UTSA 10/8/22 TFL: 1, at No. 6/4 Ohio State, 9/16/23 TFL Yards: 1, at No. 6/4 Ohio State, 9/16/23 Forced Fumbles: 1, vs. Middle Tennessee 9/28/23 Interceptions: 1, at Charlotte 11/5/22 Interceptions Returned For Touchdowns: 1, at Charlotte 11/5/22 QB Hurries: 1, at UTEP 11/4/23

#32 Kylan Guidry

Tackles: 9, at Jax State 10/17/23 Solo Tackles: 7, at Jax State 10/17/23 Assist Tackles: 4, vs. Sam Houston 11/18/23 Sacks: 1, 2x, most recently at LA Tech 10/5/23 Sack Yards: 7, at LA Tech 10/5/23 TFL: 1.5, vs. Middle Tennessee 9/28/23 TFL Yards: 7, at LA Tech 10/5/23 Fumble Recoveries: 1, at Troy, 9/23/23 QB Hurries: 1, at Ohio State 9/16/23

#48 Niko Cooper

Tackles: 7, vs. USF 9/2/23 Solo Tackles: 7, vs. USF 9/2/23 Assist Tackles: 3, at Troy 9/23/23 Sacks: 1, at Troy 9/23/23 Sack Yards: 9, at Troy 9/23/23 TFL: 2, at Troy 9/23/23 TFL Yards: 10, at Troy 9/23/23 Forced Fumbles: 1, at Hawaii 9/3/22 QB Hurries:1, 4x, most recently at UTEP 11/4/23 Pass Breakups: 1, 2x, most recently vs. Sam Houston 11/18/23

#51 Devon Lynch

Tackles: 8, at Jax State 10/17/23 Solo Tackles: 6, at Jax State 10/17/23 Assist Tackles: 3, at Troy 9/23/23 TFL: 1, at Jax State 10/17/23 TFL Yards: 4, at Jax State 10/17/23

#59 Sebastian Benjamin

Tackles: 8, vs. Liberty 10/24/23 Solo Tackles: 6, vs. Liberty 10/24/23 Assist Tackles: 4, at UTEP 11/4/23 TFL: 1.5, at UTEP 11/4/23 TFL Yards: 13, at UTEP 11/4/23 Sacks: 1.5, at UTEP 11/4/23 Sack Yards: 13, at UTEP 11/4/23 QB Hurries: 1, 2x, most recently at FIU 11/25/23



CAREER-HIGHS at WKU

DEFENSIVE BACKS

#4 Anthony Johnson Jr.

Tackles: 7, at LA Tech 10/5/23 Solo Tackles: 6, vs. USF 9/2/23 Assist Tackles: 4, 2x, most recently vs. Liberty 10/24/23 TFL: 1, at LA Tech 10/5/23 TFL Yards: 2, at LA Tech 10/5/23 Interceptions: 1, 3x, most recently vs. Sam Houston 11/18/23 Interception Yards: 19, at Jax State 10/17/23 Pass Breakups: 2, 2x, most recently vs. HCU 9/9/23 Fumble Recovery: 1, vs. Sam Houston 11/18/23

#5 Rome Weber

Tackles: 6, vs. Sam Houston 11/18/23 Solo Tackles: 4, at No. 6/4 Ohio State, 9/16/23 Assist Tackles: 3, 3x, most recently vs. Sam Houston 11/18/23 TFL: 1, vs. Sam Houston 11/18/23 TFL Yards: 1, 2x, most recently vs. Sam Houston 11/18/23 Pass Break-Ups: 2, 2x, most recently at FIU 11/25/23

Fumble Recovery Yards: 2, vs. Sam Houston 11/18/23

#6 T.J. Springer

Tackles: 3, 3x, most recently vs. New Mexico State 11/11/23 Solo Tackles: 3, at BYU 10/31/20 Assist Tackles: 3, vs. New Mexico State 11/11/23 Pass Break-Ups: 3, vs. UT Martin 9/2/21 Interceptions: 1, vs. Rice 11/12/22

#7 Takulve Williams

Tackles: 12, 2x, most recently at UTEP 11/4/23 Solo Tackles: 7, vs. Middle Tennessee 9/28/23 Assist Tackles: 6, at UTEP 11/4/23 TFL: 1, at UTEP 11/4/23 TFL Yards: 2, at UTEP 11/4/23 Interceptions: 1, vs. Middle Tennessee 9/28/23 QB hurries: 1, 3x, most recently vs. New Mexico State 11/11/23 Pass Breakups: 1, at Jax State 10/17/23

#11 Talique Allen

Tackles: 9, at LA Tech 10/5/23
Solo Tackles: 6, at No. 6/4 Ohio State, 9/16/23
Assist Tackles: 4, 4x, at LA Tech 10/5/23
Pass Breakups: 2, at LA Tech 10/5/23
Forced Fumbles: 1, 3x, most recently vs. HCU 9/9/23
Fumble Recoveries: 1, at Middle Tennessee 10/15/22
QB Hurries: 1, 2x, most recently vs. New Mexico State 11/11/23

#14 Davion Williams

Tackles: 5, 3x, most recently at LA Tech 10/5/23 Solo Tackles: 4, 2x, most recently at Hawaii 9/3/22 Assist Tackles: 3, at LA Tech 10/5/23 Pass Breakups: 2, at Indiana 9/17/22 Interceptions: 1, 3x, most recently at UTEP 11/4/23 Defensive TD: 1, at Marshall 11/27/21

#16 Kendrick Simpkins

Tackles: 7, vs. Charlotte 10/30/21 Solo Tackles: 6, 2x, most recently at Jax State 10/17/23 Assist Tackles: 4, vs. Middle Tennessee 9/28/23 Sacks: 1.5, 2x, most recently vs. Sam Houston 11/18/23 Sacks Yards: 14, 2x, most recently at FIU 11/25/23 TFL: 2, most recently at Troy 9/23/23 TFL Yards: 14, 2x, most recently at FIU 11/25/23 Pass Breakups: 2, at Rice 11/13/21 Interceptions: 1, vs. Rice 11/12/22 Forced Fumbles: 1, 5x, most recently at FIU 11/25/23 QB Hurries: 3, at Troy 9/23/23

#19 Virgil Marshall

Tackles: 6, at Charlotte 11/5/22 Solo Tackles: 5, at Charlotte 11/5/22 Assist Tackles: 2, 2x, most recently at LA Tech 10/5/23 TFL: 1.0, at Charlotte 11/5/22 TFL Yards: 1, at Charlotte 11/5/22 Pass Breakups: 1, 3x, most recently vs. Middle Tennessee 9/28/23 Sacks: 1.0, at Charlotte 11/5/22 Sack Yards: 1, at Charlotte 11/5/22 Interceptions: 1, at LA Tech 10/5/23 Interception Return Yards: 40, at LA Tech 10/5/23

#21 Upton Stout

Tackles: 8, vs. South Alabama 12/21/22
Solo Tackles: 5, vs. South Alabama 12/21/22
Assist Tackles: 3, at Troy 9/23/23
Sacks: 0.5, vs. Sam Houston 11/18/23
Sack Yards: 5, vs. Sam Houston 11/18/23
TFL: 1, vs. Middle Tennessee 9/28/23
TFL Yards: 5, vs. Sam Houston 11/18/23
Pass Breakups: 2, 3, at FIU 11/25/23
Interceptions: 1, 5x, most recently vs. HCU 9/9/23
Interceptions Returned For Touchdowns: 1, 2x, most recently vs. HCU 9/9/23
Interception Return Yards: 53, vs. HCU 9/9/23
Forced Fumbles: 1, at Troy 9/23/23
Fumble Recoveries: 1, at FIU 11/25/23
Fumbles Returned For Touchdowns: 1, at FIU 11/25/23
Fumbles Returned For Touchdowns: 1, at FIU 11/25/23

#22 Darius Thomas

Tackles: 2, 3x, most recently vs. South Alabama 12/21/22 Solo Tackles: 2, vs. South Alabama 12/21/22 Assist Tackles: 1, 3x, most recently vs. UAB 10/21/22 Pass Breakups: 1, vs. Rice 11/12/22 Interceptions: 1, at Middle Tennessee 10/15/22 Interceptions Returned For Touchdowns: 1, at MTSU 10/15/22



WKU **GAME-BY-GAME**

GAME-BY-GAME NOTABLES

Opponent	Team Captains (O, D, ST)	Coin	Kick or	Game	Game	Game	Game	Helmet	Jersey	Pants	Game
		Toss	Receive	Start	End	Length	Temp.	Style	Color	Color	Result
South Florida	D. Ervin-Poindexter, A. Key, D. Smith	Win	Kick	2:32 p.m. CT	6:41 p.m. CT	4:09	89	Chrome	Red	Black	W, 41-24
Houston Christian	V. Murphy, J. Evans, E. Messer	Loss	Kick	6:02 p.m. CT	9:11 p.m.CT	3:08	79	White	White	White	W, 52-22
at No. 6/4 Ohio State	B. Smith, U. Stout, C. Munson	Loss	Kick	4:05 p.m. ET	7:39 p.m. ET	3:33	76	Black	White	Black	L, 10-63
at Troy	M. Corley, N. Cooper, T. Ellard	Win	Receive	11:07 a.m.CT	2:40 p.m. CT	3:32	83	Chrome	White	Red	L, 24-27
Middle Tennessee*	A. Reed, D. McCray, E. Young	Win	Receive	6:32 p.m. CT	10:10 p.m.CT	3:37	75	Chrome	Red	Red	W, 31-10
at Louisiana Tech*	R. Helms, B. Washington, D. Williams	Loss	Receive	7:03 p.m. CT	10:58 p.m. C	3:55	73	White	White	Red	W, 35-28
at Jacksonville State*	Q. Leslie, A. Johnson Jr., T Borland	Loss	Receive	6:33 p.m. CT	9:56 p.m. CT	3:23	62	Chrome	White	White	L, 17-20
Liberty*	R. Helms, K. Guidry, T. Springer	Win	Receive	6:34 p.m.CT	10:07 p.m.CT	3:33	66	Black	Black	Black	L, 29-42
at UTEP*	W. Dorsey, S. Benjamin, K. Hutchinson	Win	Receive	8:02 p.m.CT	10:58 p.m.CT	2:55	71	Black	White	Red	W,21-13
New Mexico State*	M. Stepp, K. Simpkins, R. Hodge	Loss	Receive	2:32 p.m.CT	5:43 p.m.CT	3:10	62	White	Red	White	L, 29-38
Sam Houston*	C.Burt, K.Davis, C.Munson	Loss	Receive	2:32 p.m.CT	6:05 p.m.CT	3:32	58	Black	Black	Red	W,28-23
at FIU*	M. Jackson, H. Wheeler, L, Carneiro	Win	Receive	2:02 p.m. CT	5:04 p.m. CT	3:02	81	Chrome	White	Black	W, 41-28

GAME-BY-GAME STARTERS – OFFENSE

OPPONENT	QB	QB RB/WR WR		WR	WR	TE/WR	LT	LG	C	RG	RT
South Florida	Reed	Ervin-Poindext	ter B. Smith	Burt	Corley	D. Smith	Goode	Leslie	Murphy	Horton	Dorsey
Houston Christian	Reed	Ervin-Poindext	ter B. Smith	D. Smith	Hutchinson	Helms	Goode	Leslie	Murphy	Horton	Dorsey
at No. 6/4 Ohio State	Reed	Ervin-Poindext	ter B. Smith	Burt	Corley	Helms	Goode	Leslie	Murphy	Horton	Dorsey
at Troy	Reed	Young	Hutchinson	Burt	Corley	Helms	Goode	Leslie	Murphy	Horton	Dorsey
Middle Tennessee*	Reed	Young Hutchinson		Burt	Corley	D. Smith	Goode	Leslie	Murphy	Horton	Dorsey
at Louisiana Tech*	Reed	Young Holiday		Barry	Corley	Helms	Goode	Leslie	Murphy	Horton	Jackson
at Jacksonville State*	Reed	Young	Holiday	Barry	Corley	Messer	Goode	Leslie	Murphy	Horton	Jackson
Liberty*	Reed	Young	Holiday	D. Smith	Corley	Helms	Jackson	Leslie	Murphy	Horton	Dorsey
at UTEP*	Reed	Young	Holiday	D. Smith	Corley	Helms	Jackson	Leslie	Murphy	Cable	Dorsey
New Mexico State*	Reed	Young	Holiday	D. Smith	Corley	Helms	Jackson	Leslie	Murphy	Cable	Dorsey
Sam Houston*			D. Smith	Corley	Borland	Jackson	Leslie	Murphy	Cable	Dorsey	
at FIU*	Reed	Young	Burt	D. Smith	Corley	Helms	Jackson	Leslie	Murphy	Horton	Dorsey

GAME-BY-GAME STARTERS – DEFENSE

OPPONENT	DE	NT	DT	JACK	MIKE	WILL	STAR	СВ	SS	FS	СВ
South Florida	Cooper	K. Davis	Wheeler	Evans	Key	Springer	Weber	Johnson Jr.	Simpkins	Allen	Stout
Houston Christian	Cooper	K. Davis	McCray	Evans	Key	Brackenridge	Weber	Johnson Jr.	Simpkins	Allen	Stout
at No. 6/4 Ohio State	Cooper	K. Davis	Loving	Evans	Baker	Brackenridge	Weber	Johnson Jr.	Springer	Allen	Stout
at Troy	Cooper	K. Davis	Wheeler	Evans	Key	Lynch	Marshall	D. Williams	Simpkins	Allen	Stout
Middle Tennessee*	Cooper	K. Davis	Wheeler	Evans	Key	Washington	Marshall	D. Williams	Simpkins	T. Williams	Stout
at Louisiana Tech*	Cooper	K. Davis	Wheeler	Evans	Key	Washington	Marshall	D. Williams	Simpkins	T. Williams	Johnson Jr.
at Jacksonville State*	Cooper	K. Davis	Wheeler	Guidry	Baker	Lynch	Marshall	D. Williams	Simpkins	T. Williams	Johnson Jr.
Liberty*	Cooper	K. Davis	Wheeler	Guidry	Baker	Lynch	Simpkins	D. Williams	Allen	T. Williams	Johnson Jr.
at UTEP*	Cooper	K. Davis	Wheeler	Guidry	Baker	Lynch	Marshall	D. Williams	Simpkins	T. Williams	Weber
New Mexico State*	Cooper	K. Davis	Wheeler	Guidry	Baker	Hodge	Marshall	D. Williams	Simpkins	T. Williams	Weber
Sam Houston*	McCray	K. Davis	Wheeler	Guidry	Baker	Benjamin	Hodge	Johnson Jr.	Simpkins	Allen	Weber
at FIU*	McCray	K. Davis	Wheeler	Guidry	Key	Benjamin	Stout	Johnson Jr.	Simpkins	Allen	Williams

GAME-BY-GAME STARTERS – SPECIALISTS

OPPONENT	K	Р	LS	КО	
South Florida	Carneiro	Ellard	Naughton	Munson	
Houston Christian	Carneiro	Ellard	Naughton	Munson	
at No. 6/4 Ohio State	Carneiro	Ellard	Naughton	Munson	
at Troy	Carneiro	Ellard	Naughton	Munson	
Middle Tennessee*	Carneiro	Ellard	Naughton	Munson	
at Louisiana Tech*	Carneiro	Ellard	Naughton	Munson	
at Jacksonville State*	Carneiro	Ellard	Naughton	Munson	
Liberty*	Carneiro	Ellard	Naughton	Munson	
at UTEP*	Carneiro	Ellard	Naughton	Munson	
New Mexico State*	Carneiro	Munson	Naughton	Munson	
Sam Houston*	Carneiro	Munson	Naughton	Munson	
at FIU*	Carneiro	Munson	Naughton	Munson	



Big Plays **OVERVIEW**

TURNOVERS GAINED

		Force	d by WKU			Pts. Off		Force	d by Oppo	nent	
Opponent	FUM	INT	Total	Pts. Off.	Def. TD	Margin	FUM	INT	Total	Pts. Off.	Def. TD
South Florida	1	2	3	13	1	+13	0	0	0	0	0
Houston Christian	2	1	3	20	1	+20	0	0	0	0	0
at No. 6/4 Ohio State	1	1	2	3	0	-23	2	2	4	26	2
at Troy	3	0	3	14	0	+14	2	0	2	0	0
Middle Tennessee*	1	2	3	6	0	+6	0	1	1	0	0
at Louisiana Tech*	0	2	2	7	0	0	0	1	1	7	0
at Jacksonville State*	1	1	2	7	0	+7	0	1	1	0	0
Liberty*	0	0	0	0	0	0	0	1	1	0	0
at UTEP*	0	1	1	7	0	+7	0	1	1	0	0
New Mexico State*	0	0	0	0	0	-6	0	1	1	6	1
Sam Houston*	1	2	3	0	0	-20	1	4	5	20	0
at FIU*	1	2	3	13	1	+6	1	0	1	7	1
TOTALS	11	14	25	90	3	+24	6	12	18	66	4

WKU BIG PLAYS

		Rus	hing			Pas	sing		Special	Teams	Defens	se (20+)
Opponent	10-19	20-29	30-39	40+	20-29	30-39	40-49	50+	KR (30+)	PR (20+)	INT	FUM
South Florida	3	1			1	1	1	1				1
Houston Christian	5	1			4	1					1	
at No. 6/4 Ohio State	1				1	2						
at Troy	1				3	2						1
Middle Tennessee*	2			1	1	1						
at Louisiana Tech*				1	3		1	1			1	
at Jacksonville State*	1	1			1	2						
Liberty*	3	1			2		1	1				
at UTEP*	1	2		1	1							
New Mexico State*	4	1			1	1		1				
Sam Houston*	1				3	2	1	1	1			
at FIU*	2				1	2	1					
TOTALS	24	7		3	22	14	5	5	1		2	2

OPPONENT BIG PLAYS

		Rushing				Pas	sing		Specia	Teams	Defense (20+)	
Opponent	10-19	20-29	30-39	40+	20-29	30-39	40-49	50+	KR (30+)	PR (20+)	INT	FUM
South Florida	7	5	1					1				
Houston Christian	5	1			2	1						
at No. 6/4 Ohio State	1	1		1	5		1	1			1	
at Troy	4	1			3	3	1		1			
Middle Tennessee*	2	1			3		1	1			1	
at Louisiana Tech*	5	1			1	1				1		-
at Jacksonville State*	4	1	1	1	2							
Liberty*	9	1	1		1		1					
at UTEP*	6				1		1	1				
New Mexico State*	7		1	1	1						1	
Sam Houston*	2				1	1	1			1		
at FIU*	2				1	2	1					1
TOTALS	54	12	4	3	21	8	7	4	1	2	3	



BIG PLAYS

(15+ Passing, 10+ Rushing, 20+ PR, 30+ KR, 20+ Def. Return)

Yards 75	Type Pass	Player/s Austin Reed to Malachi Corley	SHSU	Qtr
72 70	Pass	Austin Reed to Elijah Young	NMSU LA Tech	1
54	Pass Rush	Austin Reed to Malachi Corley Elijah Young	UTEP	1
53	Fumble	Terrion Thompson	Troy	-
53 56	Pass Rush	Austin Reed to River Helms Markese Stepp	Liberty LA Tech	1
56	Rush	L.T. Sanders	MTSU	- 4
53 51	Int. Pass	Upton Stout Austin Reed to Moussa Barry	HCU USF	1
1 8	Pass	Austin Reed to Malachi Corley	LA Tech	- 3
15 15	Pass Pass	Austin Reed to Dalvin Smith Austin Reed to K.D. Hutchinson	SHSU FIU	1
13	Pass	Austin Reed to Elijah Young	Liberty	
12	Pass	Austin Reed to Dalvin Smith	USF	- 5
10 39	Int. Pass	Virgil Marshall Austin Reed to Malachi Corley	LA Tech USF	-
39	Pass	Austin Reed to Malachi Corley	SHSU	-
39 39	Return Pass	Easton Messer Austin Reed to Jimmy Holiday	SHSU FIU	1
38 35	Pass	Austin Reed to Jimmy Holiday	HCU	2
35 35	Pass	Austin Reed to Easton Messer	Troy Jax State	- 3
34	Pass Pass	Austin Reed to K.D. Hutchinson Austin Reed to Malachi Corley	No. 6/4 OSU	_:
34	Pass	Austin Reed to Malachi Corley	NMSU	4
33 32	Pass Pass	Austin Reed to River Helms Dalvin Smith to Craig Burt Jr.	Jax State FIU	- 4
31	Pass	Austin Reed to Malachi Corley	Troy MTSU	
31 31	Pass	Austin Reed to Malachi Corley	MTSU SHSU	
30	Pass Pass	Austin Reed to Dalvin Smith Austin Reed to River Helms	No. 6/4 OSU	- 2
29	Pass	Austin Reed to Malachi Corley	LA Tech	- 2
27 27	Fumble Pass	JaQues Evans Austin Reed to Craig Burt Jr.	USF Jax State	
27	Rush	Elijah Young	Liberty	_ :
27	Pass	Austin Reed to Jimmy Holiday	UTEP 1	- 4
2 6 26	Pass Pass	Austin Reed to Craig Burt Jr. Austin Reed to Dalvin Smith	SHSU SHSU	7
26	Pass	Austin Reed to Easton Messer	HCU	_
26 26	Pass	Turner Helton to Easton Messer	HCU lay State	-
26	Rush Pass	Austin Reed Austin Reed to Malachi Corley	Jax State Liberty	-
26	Pass	Austin Reed to Markese Stepp	NMSƯ	3
25 24	Rush Pass	Dalvin Smith Austin Reed to Moussa Barry	NMSU Troy	- 2
24	Pass	Austin Reed to Malachi Corley	LA Tech	•
24	Pass	Austin Reed to River Helms	FIU	- 4
23 23	Pass Pass	Austin Reed to Easton Messer Austin Reed to Markese Stepp	Troy USF	1
23	Rush	K.D. Hutchinson	USF	- 7
23 2 2	Rush	Elijah Young	UTEP	- 3
22	Pass Rush	Austin Reed to Malachi Corley Elijah Young	Troy UTEP	- 2
21	Pass	Austin Reed to Easton Messer	HCU	- 7
21 21	Pass Pass	Austin Reed to Blue Smith Austin Reed to Jimmy Holiday	No. 6/4 OSU LA Tech	1
21	Pass	Austin Reed to Malachi Corley	Liberty	
20	Pass	Austin Reed to Blue Smith	HCU	_ 1
20 20	Rush Pass	Markese Stepp Austin Reed to Jimmy Holiday	HCU MTSU	1
20	Pass	Ausitn Reed to Elijah Young	SHSU	
9	Pass Pass	Austin Reed to Markese Stepp Austin Reed to K.D. Hutchinson	MTSU USF	- 2
9	Pass	Austin Reed to Blue Smith	ÜSF	4
9	Pass	Austin Reed to Malachi Corley	MTSU	- 2
9	Pass Pass	Austin Reed to Easton Messer Austin Reed to Dalvin Smith	Liberty Liberty	- 2
9	Pass	Austin Reed to L.T. Sanders	UTEP	- 1
8 8	Pass Pass	Austin Reed to Davion Ervin-Poindexter Turner Helton to Easton Messer	MTSU HCU	1
8	Rush	Easton Messer	HCU	_
8	Rush	Davion Ervin-Poindexter	No. 6/4 OSU	- 2
8	Pass Rush	Austin Reed to Davion Ervin-Poindexter Elijah Young	Liberty NMSU	- 4
8	Pass	Aústin Reed to Malachi Corley	FIU	
7	Pass Pass	Austin Reed to Malachi Corley Ausitn Reed to Malachi Corley	SHSU SHSU	
7	Pass	Austin Reed to Malachi Corley	No. 6/4 OSU	-
7	Pass	Austin Reed to Dalvin Smith	USF	3
7	Pass Pass	Austin Reed to Malachi Corley Austin Reed to Malachi Corley	Troy LA Tech	_
7	Pass	Austin Reed to L.T. Sanders Austin Reed to L.T. Sanders	Jax State	
7	Pass Pass	Austin Reed to L.T. Sanders Austin Reed to Easton Messer	UTEP NMSU	- 4
7	Rush	Elijah Young	NMSU	4
6	Pass	Elijah Young Austin Reed to Easton Messer	LA Tech	_;
6 6	Pass Pass	Austin Reed to Davion Ervin-Poindexter Austin Reed to Easton Messer	LA Tech Trov	2
6	Pass	Austin Reed to Blue Smith	Troy USF	
6 6	Pass Pass	Austin Reed to Blue Smith Austin Reed to Dalvin Smith	USF USF	
6	Rush	Austin Reed	USF	-:
6	Rush	Austin Reed	MTSU MTSU	
6 6	Pass Pass	Austin Reed to Craig Burt Jr. Austin Reed to Easton Messer	FIU	_
6	Pass	ustin Reed to Dalvin Smith	FIU	
5 5	Pass Pass	Austin Reed to Malachi Corley Austin Reed to Jimmy Holiday	Jax State Jax State	- 3
5	Pass	Austin Reed to Easton Messer	MTSU	
5	Pass	Austin Reed to Easton Messer	Liberty	
5 5	Pass Pass	Austin Reed to Dalvin Smith Austin Reed to Malachi Corley	Libertý NMSU	- 2
5	Rush	Caden Veltkamp	FIU	- 4
4	Rush	Elijah Young	MTSU	4
4	Rush Rush	Davion Ervin-Poindexter Davion Ervin-Poindexter	USF HCU	3
4	Rush	Markese Stepp	Liberty	
3	Rush	Markese Stepp	HCU '	•
13	Rush Rush	Austin Reed Elijah Young	NMSU SHSU	
13				
13 12 12	Rush Rush	Elijah Young Elijah Young	Liberty Liberty	

11 Rush Markese Stepp USF 11 Rush Davion Ervin-Poindexter HCU 10 Rush Elijah Young HCU 10 Rush Elijah Young Jax State 10 Rush K.D. Hutchinson Troy 10 Rush Davion Ervin-Poindexter UTEP	Yards	Туре	Player/s	Opp. Qtr
10		Rush	Markese Stepp Markese Stepp	FIU 4 USF 3
10	11	Rush	Davion Ervin-Poindexter	HCU 4
10			Elijah Young	
10			K.D. Hutchinson	Trov 1
Bold indicates touchdown-scoring play	10	Rush	Davion Ervin-Poindexter	UTEP 1
Passing		Rush ites toucho	Markese Stepp down-scoring play	NMSU
1 (0 Interception Return 1 (0 Interception Return 2 (1 Fumble Return 2 (1 F				81 (22)
Fumble Return				
Rushing				
Punt Return				
TOTAL				
BY OPPONENT South Florida.				
Houston Christian 14 (4 at of Nico State 50 to at Troy 92 Middle Tennessee* 10 (2 at Troy 92 Middle Tennessee* 10 (4 at Jacksonville State* 80 (Liberty* 13 (3 at UTEP* 13 (3 at UTEP* 14 (2 at Jacksonville State* 10 (4 at Jacksonville State* 10 (5 at Jacksonville State* 10 (5 at Jacksonville State* 10 (6 a	ву орро	NENT		•
at Ohio State. at Troy				
at Troy				
Middle Tennessee*				
at Louisiana Tech*				
at Jacksonville State*				
Liberty*	at Louisidi	na recnii.	*	4) ۱۵
at UTÉP*				
New Mexico State*				
Sam Houston* 11 (3 at FIU* BY GAME TYPE 78 (20 Non-Conference USA Conference USA 78 (20 Non-Conference BY QUARTER 1st. 1st. 31 (10 2nd 2nd 35 (7 3rd 3rd 25 (5 4th PASSING 29 (8 PASSING Austin Reed 78 (21 Turner Helton 20 Javin Smith 2 (0 Dalvin Smith Malachi Corley 23 (7 Easton Messer Dalvin Smith 9 (2 Dalvin Smith Craig Burt Jr. 4 (1 Dalvin Smith Craig Burt Jr. 4 (1 Dalvin Smith Craig Burt Jr. 4 (1 Dalvin Smith Craig Burt Jr. 3 (0 Dalvin Smith Li. T. Sanders 1 (1 Dalvin Smith Caber Dalvin Smith 1 (2 Dalvin Smith<				
at FIU* 9 (4 BY GAME TYPE Conference USA 78 (20 Non-Conference 42 (10 BY QUARTER 1st. 31 (10 2nd. 35 (7 3rd. 25 (5 4th. 29 (8 PASSING Austin Reed 78 (21 Turner Helton. 2 (0 Dalvin Smith. 1 (1 RECEIVING Malachi Corley. 23 (7 Easton Messer. 13 (1 Dalvin Smith. 9 (2 Jimmy Holiday. 6 (1) Blue Smith. 5 (1 Markese Stepp. 3 (0 Davion Ervin-Poindexter. 3 (0 Elijah Young. 3 (2 K.D. Hutchinson. 3 (0 Moussa Barry. 2 (1) RUSHING Elijah Young. 11 (2 Markese Stepp. 7 (1) Davion Ervin-Poindexter. 6 (0 Austin Reed. 4 (2 K.D. Hutchinson. 2 (1) Easton Messer. 1 (0 L.T. Sanders. 1 (0				
Conference USA 78 (20 Non-Conference 42 (10 BY QUARTER 1st. 31 (10 2nd 35 (7 37d 25 (5 4th 29 (8 PASSING 78 (21 Turner Helton 2 (0 Dalvin Smith 1 (1 RECEIVING Malachi Corley 23 (7 Easton Messer 13 (1 Dalvin Smith 9 (2 Jimmy Holiday 6 (1 Blue Smith 5 (1 Craig Burt Jr 4 (1 River Helms 4 (1 River Helms 4 (1 Markese Stepp 3 (0 Davion Ervin-Poindexter 3 (0 L.T. Sanders 3 (0 L.T. Sanders 3 (0 LI, D. Hutchinson 3 (2 K.D. Hutchinson 3 (2 KD. Hutchinson 3 (2 K.D. Hutchinson 2 (1 RUSHING 2 (1 Easton Messer 1 (0 LI, Sanders 1 (0 Auxin Reed 4 (2 K.D. Hutchinson 2 (1 Easton Messer 1 (0 LI, Sanders 1 (0 Auxin Reed 4 (2 K.D. Hutchinson				
Non-Conference	BY GAME	TYPE		
St				
1st. 31 (10 2nd. 35 (7 3rd. 25 (5 4th. 29 (8 PASSING Austin Reed 78 (21 Turner Helton 2 (0 Dalvin Smith 1 (1 RECEIVING 23 (7 Balachi Corley 23 (7 Easton Messer 13 (1 Dalvin Smith 9 (2 Jimmy Holiday 6 (1 Blue Smith 5 (1 Craig Burt Jr. 4 (1 River Helms 4 (1 Markese Stepp 3 (0 Davion Ervin-Poindexter 3 (0 L.T. Sanders 3 (0 Elijah Young 3 (2 K.D. Hutchinson 3 (0 Moussa Barry 2 (1 RUSHING Elijah Young 11 (2 Elijah Young 11 (2 Markese Stepp 7 (1 Davion Ervin-Poindexter 6 (0 Austin Reed 4 (2 K.D. Hutchinson 2 (1 Easton Messer 1 (0 L.T. Sanders 1 (0			•••••	42 (10
2nd. 35 (7) 3rd. 25 (5) 4th. 29 (8)				31 (10
### 29 (8 PASSING Austin Reed				
PASSING Austin Reed 78 (21 Turner Helton 2 (0 Dalvin Smith 1 (1 RECEIVING 33 (7 Balachi Corley 23 (7 Easton Messer 13 (1 Dalvin Smith 9 (2 Jimmy Holiday 6 (1 Blue Smith 5 (1 Craig Burt Jr. 4 (1 River Helms 4 (1 Markese Stepp 3 (0 Latter Helms 4 (2 Markese Stepp 3 (0 Latter Helms	3rd			25 (5
Austin Reed	4th			29 (8
Austin Reed	PASSING			
Turner Helton 2 (0 Dalvin Smith 1 (1 RECEIVING 23 (7 Malachi Corley 23 (7 Easton Messer 13 (1 Dalvin Smith 9 (2 Jimmy Holiday 6 (1 Blue Smith 5 (1 Craig Burt Jr. 4 (1 River Helms 4 (1 Markese Stepp 3 (0 Davion Ervin-Poindexter 3 (0 L.T. Sanders 3 (0 Elijah Young 3 (2 K.D. Hutchinson 3 (0 Moussa Barry 2 (1 RUSHING 11 (2 Blijah Young 11 (2 Markese Stepp 7 (1 Davion Ervin-Poindexter 6 (0 Austin Reed 4 (2 K.D. Hutchinson 2 (1 Easton Messer 1 (0 L.T. Sanders 1 (0 Dalvin Smith 1 (0 L.T. Sanders 1 (0	Austin Re	ed		
RECEIVING Malachi Corley 23 (7 Easton Messer 13 (1 Dalvin Smith 9 (2 Jimmy Holiday 6 (1 Blue Smith 5 (1 Craig Burt Jr. 4 (1 River Helms 4 (1 Markese Stepp 3 (0 Davion Ervin-Poindexter 3 (0 L.T. Sanders 3 (0 Elijah Young 3 (2 K.D. Hutchinson 3 (0 Moussa Barry 2 (1 RUSHING 11 (2 Baryin-Poindexter 6 (0 Austin Reed 4 (2 K.D. Hutchinson 2 (1 Easton Messer 1 (0 L.T. Sanders 1 (0 Dalvin Smith 1 (0 Caden Veltkamp 1 (0 INTERCEPTION RETURN 1 (1 Upton Stout 1 (1 Virgil Marshall 1 (0 FUMBLE RETURN 1 (1 JaQues Evans 1 (1 CKCKOFF RETURN 1 (1 Easton Messer 1 (0 FUMBLE RETURN 1 (1 <				
Malachi Corley 23 (7 Easton Messer 13 (1 Dalvin Smith 9 (2 Jimmy Holiday 6 (1 Blue Smith 5 (1 Craig Burt Jr. 4 (1 River Helms 4 (1 Markese Stepp 3 (0 Davion Ervin-Poindexter 3 (0 LT. Sanders 3 (0 Elijah Young 3 (2 K.D. Hutchinson 3 (0 Moussa Barry 2 (1 RUSHING 11 (2 Elijah Young 11 (2 Markese Stepp 7 (1 Davion Ervin-Poindexter 6 (0 Austin Reed 4 (2 K.D. Hutchinson 2 (1 Easton Messer 1 (0 LT. Sanders 1 (0 Dalvin Smith 1 (0 Caden Veltkamp 1 (0 INTERCEPTION RETURN 1 (1 Uytogil Marshall 1 (0 FUMBLE RETURN 1 (1 JaQues Evans 1 (1 Terrion Thompson 1 (6 KICKOFF RETURN 1 (1 Easton Messer	Dalvin Sm	ith		1 (1
Easton Messer 13 (1 Dalvin Smith 9 (2 Jimmy Holiday 6 (1 Blue Smith 5 (1 Craig Burt Jr. 4 (1 River Helms 4 (1 Markese Stepp 3 (0 Davion Ervin-Poindexter 3 (0 LT. Sanders 3 (0 Elijah Young 3 (2 K.D. Hutchinson 3 (0 Moussa Barry 2 (1 RUSHING 11 (2 Elijah Young 11 (2 Markese Stepp 7 (1 Davion Ervin-Poindexter 6 (0 Austin Reed 4 (2 K.D. Hutchinson 2 (1 Easton Messer 1 (0 L.T. Sanders 1 (0 </td <td>RECEIVIN</td> <td>G</td> <td></td> <td></td>	RECEIVIN	G		
Dalvin Smith 9 (2) Jimmy Holiday 6 (1) Blue Smith 5 (1) Craig Burt Jr. 4 (1) River Helms 4 (1) Markese Stepp 3 (0) Davion Ervin-Poindexter 3 (0) L.T. Sanders 3 (0) Elijah Young 3 (2) K.D. Hutchinson 3 (0) Moussa Barry 2 (1) RUSHING 11 (2) Elijah Young 11 (2) Markese Stepp 7 (1) Davion Ervin-Poindexter 6 (0) Austin Reed 4 (2) K.D. Hutchinson 2 (1) Easton Messer 1 (0) L.T. Sanders 1 (0) L.T. Sanders 1 (0) L.T. Sanders 1 (0) Loranders 1 (0) INTERCEPTION RETURN 1 (1) Upton Stout 1 (1) Virgil Marshall 1 (0) FUMBLE RETURN 1 (1) Lower Landers 1 (1) KICKOFF RETURN 1 (1) Easton Messer 1 (1) PUNT				
Jimmy Holiday 6 (1) Blue Smith 5 (1) Craig Burt Jr. 4 (1) River Helms 4 (1) Markese Stepp 3 (0) Davion Ervin-Poindexter 3 (0) L.T. Sanders 3 (0) Elijah Young 3 (2) K.D. Hutchinson 3 (0) Moussa Barry 2 (1) RUSHING 8 Elijah Young 11 (2) Markese Stepp 7 (1) Davion Ervin-Poindexter 6 (0) Austin Reed 4 (2) K.D. Hutchinson 2 (1) Easton Messer 1 (0) L.T. Sanders 1 (0) L.T. Sanders 1 (0) L.T. Sanders 1 (0) Dalvin Smith 1 (0) Caden Veltkamp 1 (0) INTERCEPTION RETURN 1 (1) Upton Stout 1 (1) Virgil Marshall 1 (0) FUMBLE RETURN 1 (1) JaQues Evans 1 (1) KICKOFF RETURN 1 (1) Easton Messer 1 (1) PUNT R				
Blue Smith 5 (1 Craig Burt Jr. 4 (1 River Helms 4 (1 Markese Stepp 3 (0 Davion Ervin-Poindexter 3 (0 L.T. Sanders 3 (0 Elijah Young 3 (2 K.D. Hutchinson 3 (0 Moussa Barry 2 (1 RUSHING 11 (2 Blijah Young 11 (2 Markese Stepp 7 (1 Davion Ervin-Poindexter 6 (0 Austin Reed 4 (2 K.D. Hutchinson 2 (1 Easton Messer 1 (0 L.T. Sanders 1 (0 L.T. Sanders 1 (0 Dalvin Smith 1 (0 Caden Veltkamp 1 (0 INTERCEPTION RETURN 1 (1 Uyroil Marshall 1 (0 FUMBLE RETURN 1 (1 JaQues Evans 1 (1 Terrion Thompson 1 (1 KICKOFF RETURN 1 (1 Easton Messer 1 (0 PUNT RETURN 1 (1				
Craig Burt Jr. 4 (1 River Helms. 4 (1 Markese Stepp. 3 (0 Davion Ervin-Poindexter. 3 (0 LT. Sanders. 3 (0 Elijah Young. 3 (2 K.D. Hutchinson 3 (0 Moussa Barry. 2 (1 RUSHING 2 Elijah Young. 11 (2 Markese Stepp. 7 (1 Davion Ervin-Poindexter. 6 (0 Austin Reed 4 (2 K.D. Hutchinson 2 (1 Easton Messer. 1 (0 L.T. Sanders 1 (0 Dalvin Smith. 1 (0 Caden Veltkamp. 1 (0 INTERCEPTION RETURN 1 (1 Uyirgil Marshall 1 (0 FUMBLE RETURN 1 (1 JaQues Evans. 1 (1 Terrion Thompson 1 (1 KICKOFF RETURN 1 (0 PUNT RETURN 1 (0	Rlue Smitl	nuay h		5 (1
River Helms 4 (1 Markese Stepp 3 (0 Davion Ervin-Poindexter 3 (0 L.T. Sanders 3 (0 Elijah Young 3 (2 K.D. Hutchinson 3 (0 Moussa Barry 2 (1 RUSHING 11 (2 Elijah Young 11 (2 Markese Stepp 7 (1 Davion Ervin-Poindexter 6 (0 Austin Reed 4 (2 K.D. Hutchinson 2 (1 Easton Messer 1 (0 L.T. Sanders 1 (0 L.T. Sanders 1 (0 Dalvin Smith 1 (0 Caden Veltkamp 1 (0 INTERCEPTION RETURN 1 (1 Uytrogil Marshall 1 (0 FUMBLE RETURN 1 (1 JaQues Evans 1 (1 Terrion Thompson 1 (1 KICKOFF RETURN 1 (0 FUNT RETURN 1 (0				
Markese Stepp 3 (0 Davion Ervin-Poindexter 3 (0 L.T. Sanders 3 (0 Elijah Young 3 (2 K.D. Hutchinson 3 (0 Moussa Barry 2 (1 RUSHING 11 (2 Elijah Young 11 (2 Markese Stepp 7 (1 Davion Ervin-Poindexter 6 (0 Austin Reed 4 (2 K.D. Hutchinson 2 (1 Easton Messer 1 (0 L.T. Sanders 1 (0 L.T. Sanders 1 (0 L.T. Sanders 1 (0 Interpretation Messer 1 (0 Interpretation Return 1 (0 Interpretation Return 1 (1 Virgil Marshall 1 (0 FUMBLE RETURN 1 (1 Jaques Evans 1 (1 KICKOFF RETURN 1 (1 Easton Messer 1 (1 PUNT RETURN 1 (1				
Davion Ervin-Poindexter				
Elijah Young 3 (2 K.D. Hutchinson 3 (0 Moussa Barry 2 (1 RUSHING Elijah Young 11 (2 Markese Stepp 7 (1 Davion Ervin-Poindexter 6 (0 Austin Reed 4 (2 K.D. Hutchinson 2 (1 Easton Messer 1 (0 L.T. Sanders 1 (0 L.T. Sanders 1 (0 Dalvin Smith 1 (0 Caden Veltkamp 1 (0 INTERCEPTION RETURN 1 (1 Uyirgil Marshall 1 (0 FUMBLE RETURN 1 (1 JaQues Evans 1 (1 Terrion Thompson 1 (1 KICKOFF RETURN 1 (0 FUNT RETURN 1 (0 PUNT RETURN 1 (0				
K.D. Hutchinson 3 (0 Moussa Barry 2 (1 RUSHING Elijah Young 11 (2 Markese Stepp 7 (1 Davion Ervin-Poindexter 6 (0 Austin Reed 4 (2 K.D. Hutchinson 2 (1 Easton Messer 1 (0 L.T. Sanders 1 (0 Dalvin Smith 1 (0 Caden Veltkamp 1 (0 INTERCEPTION RETURN 1 (1 Uyirgil Marshall 1 (0 FUMBLE RETURN 1 (1 JaQues Evans 1 (1 Terrion Thompson 1 (1 KICKOFF RETURN 1 (1 Easton Messer 1 (0 PUNT RETURN 1 (0				
Moussa Barry				
RUSHING Elijah Young 11 (2 Markese Stepp 7 (1 Davion Ervin-Poindexter 6 (0 Austin Reed 4 (2 K.D. Hutchinson 2 (1 Easton Messer 1 (0 L.T. Sanders 1 (0 Dalvin Smith 1 (0 Caden Veltkamp 1 (0 INTERCEPTION RETURN 1 (1 Uyingil Marshall 1 (0 FUMBLE RETURN 1 (1 JaQues Evans 1 (1 Terrion Thompson 1 (1 KICKOFF RETURN 1 (1 Easton Messer 1 (0 PUNT RETURN 1 (0				
Elijah Young	Moussa Ba	arry		2 (1
Markese Stepp 7 (1 Davion Ervin-Poindexter 6 (0 Austin Reed 4 (2 K.D. Hutchinson 2 (1 Easton Messer 1 (0 L.T. Sanders 1 (0 Dalvin Smith 1 (0 Caden Veltkamp 1 (0 INTERCEPTION RETURN 1 (1 Uyirgil Marshall 1 (0 FUMBLE RETURN 1 (1 JaQues Evans 1 (1 Terrion Thompson 1 (1 KICKOFF RETURN 1 (1 Easton Messer 1 (0 PUNT RETURN 1 (0				11 /2
Davion Ervin-Poindexter. 6 (0 Austin Reed 4 (2 K.D. Hutchinson 2 (1 Easton Messer. 1 (0 L.T. Sanders 1 (0 Dalvin Smith 1 (0 Caden Veltkamp 1 (0 INTERCEPTION RETURN 1 (1 Upton Stout 1 (1 Virgil Marshall 1 (0 FUMBLE RETURN 1 (1 JaQues Evans 1 (1 Terrion Thompson 1 (1 KICKOFF RETURN 1 (0 FUNT RETURN 1 (0				
Austin Reed				
K.D. Hutchinson 2 (1 Easton Messer 1 (0 L.T. Sanders 1 (0 Dalvin Smith 1 (0 Caden Veltkamp 1 (0 INTERCEPTION RETURN 10 Upton Stout 1 (1 Virgil Marshall 1 (0 FUMBLE RETURN 1 JaQues Evans 1 (1 Terrion Thompson 1 (1 KICKOFF RETURN 1 Easton Messer 1 (0 PUNT RETURN 1				
Easton Messer 1 (0 L.T. Sanders 1 (0 Dalvin Smith 1 (0 Caden Veltkamp 1 (0 INTERCEPTION RETURN 1 (1 Upton Stout 1 (1 Virgil Marshall 1 (0 FUMBLE RETURN 1 JaQues Evans 1 (1 Terrion Thompson 1 (1 KICKOFF RETURN Easton Messer 1 (0 PUNT RETURN				
L.T. Sanders				
Dalvin Smith 1 (0 Caden Veltkamp 1 (0 INTERCEPTION RETURN 1 (1 Upton Stout 1 (1 Virgil Marshall 1 (0 FUMBLE RETURN 1 (1 JaQues Evans 1 (1 Terrion Thompson 1 (0 KICKOFF RETURN 1 (0 Easton Messer 1 (0 PUNT RETURN 1 (0				
Caden Veltkamp				
Upton Stout 1 (1 Virgil Marshall 1 (0 FUMBLE RETURN 1 JaQues Evans 1 (1 Terrion Thompson 1 (0 KICKOFF RETURN 1 (0 PUNT RETURN 1 (0				
Virgil Marshall				
FUMBLE RETURN JaQues Evans				
JaQues Evans	•			1 (0
Terrion Thompson	TOMBLE I	KEIUKN		1 /1
KICKOFF RETURN Easton Messer				
Easton Messer				. (
		·		
	KICKOFF	RETURN		1 (0



Scoring Drive **SUMMARIES**

South Florida	Qtr.	Time	Plays	Yds.	Elapsed
Stepp, 2-yard rush	1	11:36	5	53	1:45
Carneiro, 41-yard field goal	2	7:37	10	56	2:10
Reed, 16-yard rush	2	3:04	9	66	3:52
Reed to D. Smith, 42-yard pass	3	13:01	6	75	1:59
Reed to Barry, 51-yard pass	3	8:03	6	82	2:02
Carneiro, 42-yard field goal	4	3:19	13	63	6:26
Houston Christian	Qtr.	Time	Plays	Yds.	Elapsed
Reed to Helms, 4-yard pass	1	11:54 8:12	4 7	27 65	1:30 2:56
Reed to B. Smith, 20-yard pass	1 1	4:13	8	44	3:56
Carneiro, 27-yard field goal	2	7:59	8	80	
Reed to Messer, 21-yard pass	3	9:43	10	75	3:27 5:17
Reed, 3-yard rush Reed to Holiday, 38-yard pass	4	9:43	5	75 75	1:57
Helton to Alleyne, 8-yard pass	4	2:42	10	73 70	5:16
at No. 6/4 Ohio State	Qtr.	Time	Plays	Yds.	Elapsed
Carneiro, 43-yard field goal	1	1:07	11	31	4:32
Reed to Corley, 2-yard pass	2	8:10	7	75	2:43
at Troy	Qtr.	Time	Plays	Yds.	Elapsed
Hutchinson, 10-yard run	1	1:35	6	26	4:39
Reed to Corley, 22-yard pass	3	7:54	8	77	3:36
Carneiro, 24-yard field goal	4	14:07	7	69	2:48
Reed to Messer, 12-yard pass	4	2:29	5	80	1:34
Middle Tennessee*	Qtr.	Time	Plays	Yds.	Elapsed
Reed to Ervin-Poindexter, 18-yard pass	1	7:34	4	49	0:30
Carneiro, 45-yard field goal	1	3:23	10	47	2:48
Reed to Messer, 8-yard pass	2	5:17	13	75	4:41
Reed, 1-yard run	2	0:09	3	30	0:23
Young, 14-yard run	4	5:52	11	57	5:21
at Louisiana Tech*	Qtr.	Time	Plays	Yds.	Elapsed
Reed to Corley, 70-yard pass	1	12:03	2	75	0:32
Stepp, 56-yard run	1	5:17	2	80	0:23
Ervin-Poindexter, 1-yard run	1	2:23	3	16	1:18
Reed to Corley, 48-yard pass	2	9:47	6	86	2:34
Reed to Corley, 29-yard pass	2	0:20	14	88	5:26
at Jacksonville State* Reed to D. Smith, 10-yard pass	Qtr.	8:52	Plays	Yds. 53	Elapsed
Carneiro, 28-yard field goal	1	1:55	8 13	55 79	2:20 5:01
Reed to Helms, 3-yard pass	2	8:36	5	40	2:09
Liberty*	Qtr.	Time	Plays	Yds.	Elapsed
Reed to Corley, 2-yard pass	1	8:55	13	75	6:05
Carneiro, 26-yard field goal	2	12:39	9	55	2:52
Reed to Young, 43-yard pass	4	11:24	8	75	2:57
Reed to Helms, 63-yard pass	4	8:32	ĭ	63	0:09
Reed to Corley, 21-yard pass	4	2:13	6	78	2:00
at UTEP*	Qtr.	Time	Plays	Yds.	Elapsed
Young, 64-yard rush	3	10:49	2	66	0:44
Reed to Corley, 3-yard pass	3	0:14	16	54	8:46
Young, 1-yard rush	4	9:34	8	75	4:41
New Mexico State*	Qtr.	Time	Plays	Yds.	Elapsed
Reed to Young, 72-yard pass	1	13:51	3	75	1:09
Reed, 13-yard rush	1	7:27	10	73	5:11
Reed to Burt, 4-yard pass	2	0:06	17	75	6:09
Reed to Corley, 15-yard pass	4	1:30	7	71	1:21
Sam Houston*	Qtr.	Time	Plays	Yds.	Elapsed
Reed to D. Smith, 45-yard pass	1	9:32	4	57	2:09
Stepp, 3-yard run	2	6:06	6	59	3:04
Reed to Burt, 26-yard pass	2	0:49	7	75	1:18
Reed to Corley, 75-yard pass	4 Qtr.	11:53	7 Plays	99 Yds.	2:58
at FIU*	Qtr.	Time 9:54	Plays 13	75	Elapsed 5:06
Reed to Corley, 2-yard pass	1	9:54 0:57	8	73 73	2:52
Reed to Holiday, 39-yard pass Reed to Messer, 16-yard pass	2	6:58	9	75 75	3:30
D. Smith to Burt, 32-yard pass	2	3:05	1	32	0:08
Reed to Hutchinson, 45-yard pass	3	0:05	6	67	3:06
to materimisori, is yara pass		5.05		٠,	5.00

WKU			

Opponent	No.	Plays	Yards	Time
South Florida	6	8.2	65.8	3:02
Houston Christian	7	7.4	62.3	3:28
at No. 6/4 Ohio State	2	9.0	53.0	3:37
at Troy	4	6.5	63.0	3:09
Middle Tennessee*	5	8.2	51.6	2:44
at Louisiana Tech*	5	5.4	69.0	2:02
at Jacksonville State*	3	8.7	57.3	3:10
Liberty*	5	7.4	69.2	2:48
at UTEP*	3	8.7	65.0	4:43
New Mexico State*	4	9.3	73.5	3:27
Sam Houston*	4	6.0	72.5	2:22
at FIU	5	7.4	64.4	2:56
TOTAL AVERAGES	4.4	7.5	64.4	3:03

WKU TOUCHDOWN DRIVES

Opponent	No.	Plays	Yards	Time
South Florida	4	6.5	69.0	2:24
Houston Christian	6	7.3	65.3	3:23
at No. 6/4 Ohio State	1	7	75.0	2:43
at Troy	3	6.3	61.0	3:16
Middle Tennessee*	4	7.8	52.8	2:43
at Louisiana Tech*	5	5.4	69.0	2:02
at Jacksonville State*	2	6.5	46.5	2:14
Liberty*	4	7	72.8	2:47
at UTEP*	3	8.7	65.0	4:43
New Mexico State*	4	9.3	73.5	3:27
Sam Houston*	4	6.0	72.5	2:22
at FIU	5	7.4	64.4	2:56
AVERAGES	3.8	7.1	65.9	2:55

GAME-OPENING DRIVES

	WKU						PP	
	Plays	Yds.	TOP	Result	Plays	Yds.	TOP	Result
South Florida	3	1	1:29	PUNT	13	75	3:24	TD
HCU	4	27	1:30	TD	3	20	1:36	FUMBLE
at No. 6/4 Ohio State	e 10	43	3:50	DOWNS	8	75	3:20	TD
at Troy	6	30	2:04	PUNT	16	76	6:42	FUMBLE
Middle Tenn.*	7	19	2:35	PUNT	3	-2	1:30	PUNT
at LA Tech*	2	1	0:45	INT	5	42	1:40	TD
at Jax State*	6	22	2:14	PUNT	3	-3	1:28	PUNT
Liberty*	13	75	6:05	TD	7	75	2:41	TD
at UTEP*	4	17	1:48	PUNT	4	10	2:09	PUNT
New Mexico Stat	e* 3	75	1:09	TD	3	3	1:04	PUNT
Sam Houston*	4	45	0:55	INT	3	1	2:19	PUNT
at FIU*	13	75	5:06	TD	6	17	2:41	PUNT
				, and the second				

SECOND HALF-OPENING DRIVES

	WKU				OPP			
	Plays	Yds.	TOP	Result	Plays	Yds.	TOP	Result
South Florida	6	75	1:59	TD	8	75	2:50	TD
HCU	10	75	5:17	TD	4	12	2:40	PUNT
at NO. 6/4 Ohio Stat	e 5	25	2:30	PUNT	5	13	2:35	PUNT
at Troy	8	77	3:36	TD	3	-2	1:33	PUNT
Middle Tenn.*	8	27	3:59	PUNT	15	75	5:57	TD
at LA Tech*	6	18	2:00	PUNT	3	6	2:02	PUNT
at Jax State*	3	2	1:00	PUNT	3	0	1:21	PUNT
Liberty*	3	7	1:15	PUNT	3	7	1:39	PUNT
at UTEP*	2	66	0:44	TD	8	41	3:27	DOWNS
New Mexico State	e* 4	35	2:39	PUNT	5	29	2:42	PUNT
Sam Houston*	3	6	1:09	INT	3	5	1:28	PUNT
at FIU*	6	4	4:01	PUNT	10	75	5:33	TD



0:28

21-41



USF WKU

14	3	7	0	24
7	10	14	10	41

Sept. 2, 2023 • Houchens-Smith Stadium • Bowling Green, Ky. • 15,438

	USF	WKU
FIRST DOWNS	26	22
Rushing	21	7
Passing	4	13
Penalty	1	2
NET YARDS RUSHING	374	129
Rushing Attempts	61	23
Average Per Rush	6.1	5.6
Rushing Touchdowns	2	2
Yards Gained Rushing	404	129
Yards Lost Rushing	30	0
NET YARDS PASSING	166	336
Completions-Attempts-Int	15-34-2	29-50-0
Average Per Attempt	4.9	6.7
Average Per Completion	11.1	11.6
Passing Touchdowns	1	2
TOTAL OFFENSE YARDS	540	465
Total offense plays	95	73
Average Gain Per Play	5.7	6.4
Fumbles: Number-Lost	1-1	0-0
Penalties: Number-Yards	11-100	9-55
PUNTS-YARDS	6-290	6-261
Average Yards Per Punt	48.3	43.5
Net Yards Per Punt	48.5	42.8
Inside 20	3	2
50+ Yards	2	1
Touchbacks	0	0
Fair catch	2	2
KICKOFFS-YARDS	5-305	8-516
Average Yards Per Kickoff	61.0	64.5
Net Yards Per Kickoff	43.4	41.9
Touchbacks	1	5
Fair Catch Yards	0	24
Punt returns: Number-Yards-TD	3-4-0	11-0
Average Per Return	1.3	-1.0
Kickoff returns: Number-Yds-TD	2-32-0	4-63-0
Average Per Return	16.0	15.8
Interceptions: Number-Yds-TD	0-0-0	2-8-0
Fumble Returns: Number-Yds-TD	0-0-0	1-27-1
Possession Time	30:29	29:31
3rd. Down Conv.	8-21	6-16
4th. Down Conversions	4-5	1-2
Red-Zone: Scores - Chances	2-4	3-3
Sacks: Total - Yds.	0-0	5-29
PAT: Total - Made	3-3	5-5
2PT Conversion: Total - Made	0-0	0-0
Field Goals: Total - Made	1 - 1	2-2

GAME NOTES

- WKU's team captains for the game were wide running back Davion Ervin-Poindexter, linebacker Aaron Key and wide receiver Dalvin Smith.
- WKU won the coin toss and elected to defer its choice to the second half. South Florida received to start the game.
- There was a reported attendance of 15,438.
- The game lasted 4:09 with a kickoff time of 2:32 p.m. CT.
- WKU improved to 4-4 all-time versus South Florida with the victory.
- WKU improved to 63-36-6 alltime in season openers. It is the third-consecutive season-opening victory for the Tops.
- WKU debuted new uniforms that featured bigger helmet decals, stripes on the jersey sleeves and pants, and the Tops script logo under the belt. The uniform combo consisted of chrome helmets, red jerseys, and black pants.
- Desmyn Baker intercepted a South Florida pass on its second possession of the game for his first career interception.
- Running back Markese Stepp punched it in from 2 yards out for the first WKU touchdown of the season. The score was Stepp's first as a Hilltopper.
- After leading the country in passing yards a season ago, Austin Reed picked up where he left off, completing 29-of-50 passes for 336 yards, and two touchdowns. He also rushed for 27 yards and one score.
- Dalvin Smith also continued momentum from last season's New Orleans Bowl posting seven receptions for 97 yards and a touchdown.
- Four Hilltoppers contributed to five total sacks with defensive back Kendrick Simpkins recording the lone multi-sack performance.
- After finishing tied for first in the country in takeaways a season ago, the Hilltopper defense opened the 2023 season with three takeaways.

		SCORING SUMMARY			
Q	Time	Scoring Play	Pl-Yds	ТОР	Score
1	11:36	Brown 6-yard rush (Cannon kick)	13-75	3:24	7-0
1	7:03	Stepp 2-yard rush (Carneiro kick)	5-53	1:45	7-7
1	4:28	K. Brown 84-yard pass from B. Brown (Cannon kick)	2-82	0:32	14-7
2	13:31	Cannon 37-yard field goal	13:62	4:58	17-7
2	7:37	Carneiro 41-yard field goal	10-56	2:10	17-10
2	3:04	Reed 16-yard rush (Carneiro kick)	9-66	3:52	17-17
3	13:01	D. Smith 42-yard pass from Reed (Carneiro kick)	6-75	1:59	17-24
3	10:11	B. Brown 28-yard rush (Cannon kick)	8-75	2:50	24-24
3	8:03	M. Barry 51-yard pass from Reed (Carneiro kick)	6-82	2:02	24-31
4	3:19	Carneiro 42-yard field goal	13-63	6:26	24-34
	1 1 1 2 2 2 2 3 3	1 11:36 1 7:03 1 4:28 2 13:31 2 7:37 2 3:04 3 13:01 3 10:11 3 8:03	Q Time Scoring Play 1 11:36 Brown 6-yard rush (Cannon kick) 1 7:03 Stepp 2-yard rush (Carneiro kick) 1 4:28 K. Brown 84-yard pass from B. Brown (Cannon kick) 2 13:31 Cannon 37-yard field goal 2 7:37 Carneiro 41-yard field goal 2 3:04 Reed 16-yard rush (Carneiro kick) 3 10:11 B. Brown 28-yard rush (Cannon kick) 3 8:03 M. Barry 51-yard pass from Reed (Carneiro kick)	Q Time Scoring Play Pl-Yds 1 11:36 Brown 6-yard rush (Cannon kick) 13-75 1 7:93 Stepp 2-yard rush (Carneiro kick) 5-53 1 4:28 K. Brown 84-yard pass from B. Brown (Cannon kick) 2-82 2 13:31 Cannon 37-yard field goal 13:62 2 7:37 Carneiro 41-yard field goal 10-56 2 3:04 Reed 16-yard rush (Carneiro kick) 9-66 3 10:11 B. Brown 28-yard rush (Cannon kick) 8-75 3 8:03 M. Barry 51-yard pass from Reed (Carneiro kick) 6-82	Q Time Scoring Play Pl-Yds TOP 1 11:36 Brown 6-yard rush (Cannon kick) 13-75 3:24 1 7:03 Stepp 2-yard rush (Carneiro kick) 5-53 1:45 1 4:28 K. Brown 84-yard pass from B. Brown (Cannon kick) 2-82 0:32 2 13:31 Cannon 37-yard field goal 13:62 4:58 2 7:37 Carneiro 41-yard field goal 10-56 2:50 2 3:04 Reed 16-yard rush (Carneiro kick) 9-66 3:52 3 13:01 D. Smith 42-yard pass from Reed (Carneiro kick) 6-75 1:59 3 10:11 B. Brown 29-yard rush (Cannon kick) 8-75 2:50 3 8:03 M. Barry 51-yard pass from Reed (Carneiro kick) 6-82 2:02

STAT LEADERS

Evans 27-yard fumble return

WKU

2:51

PASSING	C-A-I	Yds	TD	Long	Sack
Reed	29-50-0	336	2	51	0
RUSHING	Att.	Yds	TD	Long	Avg.
Ervin-Poindexter	10	45	0	14	4.5
Reed	3	27	3	16	9.0
Hutchinson	1	23	0	23	23.0
Stepp	4	21	1	11	5.2
RECEIVING	No.	Yds	TD	Long	
D. Smith	7	97	1	42	
B. Smith	5	50	0	19	
Corley	4	55	0	30	
Hutchinson	4	35	0	19	
Stepp	2	18	0	23	
Messer	2	18	0	14	
Ervin-Poindexter	2	1	0	3	
Barry	1	51	1	51	
Burt Jr.	1	6	0	6	
Jimmy Holiday	1	5	0	5	

South Florida

PASSING	C-A-I	Yds	TD	Long	Sack
B. Brown	15-34	2	1	84	5
RUSHING	Att.	Yds	TD	Long	Avg.
B. Brown	25	160	2	37	6.4
Wright	17	111	0	20	6.5
Dukes	8	64	0	23	8.0
Powell	11	39	0	20	3.5
RECEIVING	No.	Yds	TD	Long	
Atkins	5	43	0	14	
K. Brown	3	95	1	84	
Wright	2	10	0	10	





HCU WKU 0 14 0 8 22 24 7 7 14 52

Sept. 9, 2023 • Houchens-Smith Stadium • Bowling Green, Ky. • 20,712

GAME BREAKDOWN

	HCU	wĸu
FIRST DOWNS	24	27
Rushina	11	9
Passing	11	15
Penalty	2	3
NET YARDS RUSHING	155	115
Rushing Attempts	35	25
Average Per Rush	4.4	4.6
Rushing Touchdowns	1	1
Yards Gained Rushing	176	132
Yards Lost Rushing	21	17
NET YARDS PASSING	213	318
Completions-Attempts-Int	18-28-1	32-38-0
Average Per Attempt	7.6	8.4
Average Per Completion	11.8	9.9
Passing Touchdowns	2	5
TOTAL OFFENSE YARDS	368	433
Total offense plays	63	63
Average Gain Per Play	5.8	6.9
Fumbles: Number-Lost	5-2	1-0
Penalties: Number-Yards	9-92	4-50
PUNTS-YARDS	4-152	3-117
Average Yards Per Punt	38.0	39.0
Net Yards Per Punt	38.0	39.0
Inside 20	1	0
50+ Yards	0	0
Touchbacks	0	0
Fair catch	3	0
KICKOFFS-YARDS	4-259	8-518
Average Yards Per Kickoff	64.8	64.8
Net Yards Per Kickoff	63.0	63.4
Touchbacks	3	7
Punt returns: Number-Yards-TD	0-0-0	00
Average Per Return	0	0
Kickoff returns: Number-Yds-TD	1-7-0	1-11-0
Average Per Return	7.0	11.0
Interceptions: Number-Yds-TD	0-0-0	1-53-1
Fumble Returns: Number-Yds-TD	0-0-0	2-3-0
Possession Time	27:28	30:13
3rd. Down Conv.	7-11	5-10
4th. Down Conversions	0-1	1-1
Red-Zone: Scores - Chances	2-2	5-5
Sacks: Total - Yds.	0-0	1-5
PAT: Total - Made	2-2	7-7
2PT Conversion: Total - Made	1-1	0-0
Field Goals: Total - Made	0-0	1-1

GAME NOTES

- WKU's team captains. for the game were linebacker JaQues Evans, offensive lineman Vincent Murphy and wide receiver Easton Messer.
- HCU won the coin toss and elected to receive the opening kick. WKU kicked off to start the game.
- There was a reported attendance of 20,712.
- The game lasted 3:08 with a kickoff time of 6:02 p.m. CT.
- WKU improved to 2-0 all-time versus Houston Christian with the victory.
- WKU improved to 2-0 for the first time in back-to-back years for the first time since the 1999-00 seasons.
- WKU debuted the new version of its white uniforms in a White Out game. The Hilltoppers wore white helmets with the "Tops" script logo embedded with the WKU Seal, white jerseys, and white pants.
- On HCU's fourth offensive play, Kendrick Simpkins recorded a stripsack, recovered by JaQues Evans.
 Simpkins now has 2.5 sacks in the first two games.
- Tight end River Helms put the Tops on the board, scoring his first career touchdown as a Hilltopper.
- Just over three minutes later, wide receiver Blue Smith scored his first Hilltopper touchdown to put the Tops up 14-0 early in the first quarter.
- Upton Stout's fifth career interception turned into a 53-yard pick-six to put the Tops up 24-0 in the first quarter. It was Stout's second pick-six of his career.
- Austin Reed, completed 27-of-33 passes for 253 yards, and four touchdowns. Reed also rushed for 14 yards and one touchdown. It was Reed's third career five touchdown performance.
- Easton Messer led all Hilltopper receivers with nine receptions, 116 yards, and a touchdown. It was Messer's second career touchdown and first career 100-yard performance.
- After finishing tied for first in the country in takeaways a season ago, the Hilltopper defense has forced three turnovers in back-to-back games to start the 2023 campaign.

	SCORING SUMMARY							
Team	Q	Time	Scoring Play	PI-Yds	ТОР	Score		
WKU	1	11:54	Helms 4-yard pass from Reed (Carneiro kick)	4-27	1:30	7-0		
WKU	1	8:12	Smith 20-yard pass from Reed (Carneiro kick)	7-65	2:56	14-0		
WKU	1	4:13	Carneiro 27-yard field goal	8-44	3:56	17-0		
WKU	1	1:43	Stout 53-yard interception return (Carneiro kick)			24-0		
WKU	2	7:59	Messer 21-yard pass from Reed (Carneiro kick)	8-80	3:27	31-0		
HCU	2	2:36	Reynolds 14-yard pass from Suits (Fedor kick)	10-75	5:23	31-7		
HCU	2	0:19	Reynolds 22-yard pass from Suits (Fedor kick)	7-61	0:43	31-14		
WKU	3	9:43	Reed 3-yard rush (Carneiro kick)	10-75	5:17	38-14		
HCU	4	11:28	Dozier 9-yard rush (PAT pass by Fuller)	11-77	4:11	38-22		
WKU	4	9:31	Holiday 38-yard pass from Reed (Carneiro kick)	5-75	1:57	45-22		
WKU	4	2:42	Alleyne 8-yard pass from Helton (Carneiro kick)	10-70	5:16	52-22		

STAT LEADERS

WKU

PASSING	C-A-I	Yds	TD	Long	Sack
Reed	27-33-0	253	4	38	0
Helton	5-5-0	65	1	26	0
RUSHING	Att.	Yds	TD	Long	Avg.
Stepp	9	48	0	20	5.3
Ervin-Poindexter	5	33	0	14	6.6
Messer	1	18	0	18	18
Reed	4	14	1	8	3.5
Young	4	7	0	10	1.8
RECEIVING	No.	Yds	TD	Long	
Messer	9	116	1	26	
Holiday	4	62	1	38	
B. Smith	3	38	1	20	
Ervin-Poindexter	3	27	0	13	
Capers	3	18	0	14	
Hutchinson	3	4	0	7	
Barry	2	18	0	11	
Helms	2	17	1	13	
D. Smith	2	10	0	8	
Alleyne	1	8	1	8	

Houston Christian

PASSING	C-A-I	Yds	TD	Long	Sack
Suits	18-27-1	213	2	32	1
RUSHING	Att.	Yds	TD	Long	Avg.
Dozier	18	80	1	19	4.4
Valenzuela	8	51	0	27	6.4
Suits	8	30	0	11	3.8
RECEIVING	No.	Yds	TD	Long	
Reynolds	7	106	2	32	
Sotelo	4	52	0	21	
Sherfield	4	37	0	14	





WKU 10 35 No.6/4 Ohio State 7 63

Sept. 16, 2023 • Ohio Stadium • Columbus, Ohio • 100,217

GAME BREAKDOWN

	WKU NO). 6/4 OSU
FIRST DOWNS	15	24
Rushing	5	9
Passing	9	15
Penalty	1	0
NET YARDS RUSHING	80	204
Attempts	33	33
Avg. Per Rush	2.4	6.2
Rushing TDs	0	3
Yards Gained	103	207
Yds. Lost	23	3
NET YARDS PASSING	204	358
Comp Att Int.	22-39-2	22-27-1
Avg. / Att.	5.2	13.3
Avg. / Comp.	9.3	16.3
TDs	1	4
TOTAL OFFENSE YARDS	284	562
Plays	72	60
Avg. / Play	3.9	9.4
Fumbles - Lost	3-2	2-1
Penalties - Yards	3-24	5-40
PUNTS-YARDS	4-166	2-74
Avg. / Punt	41.5	37
Net / Punt	37.0	37.0
Inside 20	2	1
50+ Yards	0	0
Touchbacks	0	0
KICKOFFS-YARDS	3-192	10-639
Avg. Yards / Kickoff	64.0	63.9
Net Yards / Kickoff	44.0	48.3
Touchbacks	1	7
Fair Catch	0	41
RETURNS	-	
Punt: Total - Yards - TDs	0-0-0	1-18-0
Punt: Avg. / Return	NaN	18.0
Kickoff: Total - Yards - TDs	1-16-0	2-40-0
Kickoff: Avg. / Return	16.0	20.0
INT: Total - Yards - TDs	1-0-0	2-58-1
Fumble: Total - Yards - TDs	0-0-0	2-0-1
Possession Time	32:34	27:26
3rd Down Conversions	3 of 16	5 of 10
4th Down Conversions	3 of 6	2 of 2
Red-Zone Scores-Chances	2-2	3-3
Touchdowns	1-2	3-3
Field Goals	1-2	0-3
Sacks: Total - Yards	1-3	2-11
PAT: Total - Made	1-1	9-9
Field Goals: Total - Made	1-1	0-0
could lotal made		

GAME NOTES

- WKU's team captains for the game were defensive back Upton Stout, wide receiver Blue Smith and kicker Cory Munson
- Ohio State won the coin toss and elected to receive the opening kick. WKU kicked off to start the game.
- There was a reported attendance of 100,217. It's the fourth-largest crowd WKU has played in front of in program history.
- The game lasted 3:33 with a kickoff time of 3:02 p.m. CT.
- WKU fell to 0-1 all-time against Ohio State with the loss.
- WKU dropped to 1-13 against ranked teams since 2007. The lone win came against #19 Marshall, when the Tops beat the Thundering Herd, 67-66, in 2014.
- The 63 points surrendered marks the most allowed by a Hilltopper team since beating #19 Marshall, 67-66, in 2014.
- WKU debuted black helmets for the first time this season with a brandnew decal featuring an all-red version of the red towel.
- WKU forced its seventh turnover on the Buckeyes second possession of the game by way of a strip sack from Hosea Wheeler.
- Wheeler forced his second turnover of the game with an interception late in the fourth quarter.
- The Hilltoppers have forced multiple turnovers in all three games this season.
- Wide receiver Malachi Corley made his return to the field after a onegame absence. He finished with eight receptions for 88 yards and a touchdown.
- Kicker Lucas Carneiro remained perfect on the season, making his only field goal attempt from 43 yards out and nailing a PAT. He is now 4-for-4 field goal attempts and 13-for-13 on PATs.
- · Defensive back Talique Allen led the Hilltopper defense in tackles with eight, six solo.


	SCORING SUMMARY								
Team	Q	Time	Scoring Play	Pl-Yds	ТОР	Score			
OSU	1	11:32	Henderson 21-yard run (Fielding kick)	8-75	3:20	0-7			
WKU	1	1:07	Carneiro 43-yard field goal	11-31	4:32	3-7			
OSU	2	10:53	Henderson 7-yard run (Fielding kick)	12-82	5:07	3-14			
WKU	2	8:10	Corley 2-yard pass from Reed (Carneiro kick)	7-75	2:43	10-14			
OSU	2	8:00	Harrison 75-yard pass from McCord (Fielding kick)	1-75	0:10	10-21			
OSU	2	4:13	Trayanum 40-yard run (Fielding kick)	1-40	0:07	10-28			
OSU	2	1:55	Egbuka 15-yard pass from McCord (Fielding kick)	4-48	1:25	10-35			
OSU	2	0:08	Egbuka 14-yard pass from McCord (Fielding kick)	3-58	0:20	10-42			
OSU	3	4:38	Williams 0-yard fumble recovery (Fielding kick)			10-49			
OSU	4	12:37	Tate 28-yard pass from Brown (Fielding kick)	7-55	3:23	10-56			
OSU	4	5:26	Matthews 58-yard interception return			10-63			

STAT LEADERS

PASSING	C-A-I	Yds	TD	Long	Sack
Reed	21-37-1	207	1	34	1
RUSHING	Att.	Yds	TD	Long	Avg.
Sanders	7	26	0	9	3.7
Ervin-Poindexter	5	22	0	18	4.4
Stepp	8	19	0	8	2.4
Reed	7	14	0	4	2.0
RECEIVING	No.	Yds	TD	Long	
Corley	8	88	1	34	
Burt	3	20	0	10	
Helms	2	41	0	30	
B. Smith	2	30	0	21	
Ervin Poindexter	2	10	0	8	
Stepp	2	10	0	3	

No. 6/4 Ohio	o State				
PASSING	C-A-I	Yds	TD	Long	Sack
McCord	19-23-0	318	3	75	1
Brown	3-4-1	40	1	28	0
RUSHING	Att.	Yds	TD	Long	Avg.
Henderson	13	88	2	21	6.8
Trayanum	5	56	1	40	11.2
Williams	5	23	0	8	4.6
RECEIVING	No.	Yds	TD	Long	
Harrison	5	126	1	75	
Stover	5	90	0	40	
Egbuka	4	57	2	21	





WKU Troy 7 0 7 10 24 0 10 10 7 27

Sept. 23, 2023 • Veterans Memorial Stadium • Troy, Ala. • 26,124

GAME BREAKDOWN

	WKU	Troy
FIRST DOWNS	16	24
Rushing	2	10
Passing	11	13
Penalty	3	1
NET YARDS RUSHING	13	172
Attempts	13	46
Avg. Per Rush	1.0	3.7
Rushing TDs	1	2
Yards Gained	28	204
Yds. Lost	15	32
NET YARDS Passing	275	349
Comp Att Int.	24-40-0	22-35-0
Avg. / Att.	6.9	10.0
Avg. / Comp.	11.5	15.9
TDs	2	1
TOTAL OFFENSE YARDS	288	521
Plays	53	81
Avg. / Play	5.4	6.4
Fumbles - Lost	2-2	5-3
Penalties - Yards	3-21	7-71
PUNTS-YARDS	5-189	4-151
Avg. / Punt	37.8	37.8
Net / Punt	37.6	38.0
Inside 20	2	2
50+ Yards	0	1
Touchbacks	0	0
Fair Catch	3	0
KICKOFFS-YARDS	5-316	5-322
Avg. Yards / Kickoff	63.2	64.4
Net Yards / Kickoff	48.0	48.0
Touchbacks	3	3
Fair Catch	20	23
RETURNS		
Punt: Total - Yards - TDs	11-0	1-1-0
Punt: Avg. / Return	-1.0	1.0
Kickoff: Total - Yards - TDs	1-22-0	1-16-0
Kickoff: Avg. / Return	22.0	16.0
INT: Total - Yards - TDs	0-0-0	0-0-0
Fumble: Total - Yards - TDs	1-63-0	0-0-0
Possession Time	21:01	38:59
Red-Zone Scores-Chances	3-3	4-5
Touchdowns	2-3	2-5
Field Goals	1-3	2-5
Sacks: Total - Yards	5-25	1-9
PAT: Total - Made	3-3	3-3
Field Goals: Total - Made	1-1	2-2

GAME NOTES

- WKU's team captains. for the game were linebacker Niko Cooper, wide receiver Malachi Corley and punter Tom Ellard.
- WKU won the coin toss and elected to receive the opening kick. Troy kicked off to start the game.
- There was a reported attendance of 26,124.
- The game lasted 3:32 with a kickoff time of 11:07 a.m. CT.
- WKU fell to 2-11-1 all-time against Troy with the loss.
- WKU wore chrome helmets with white jerseys and red pants for the first time this season.
- WKU forced three turnovers for the third time this season. The Tops have now forced at least two turnovers in every game thus far.
- Kendrick Simpkins tallied his second strip-sack of the season on the first possession of the game.
 Terrion Thompson picked it up and returned it 63 yards to setup the first touchdown of the game.
- Redshirt freshman defensive end Deante McCray notched his first two sacks of his collegiate career while also leading the team in tackles with nine on the day.
- Defensive Back Upton Stout had two of the three total pass breakups on the day to add onto his seven total tackles.
- Wide receiver Malachi Corley picked up right where he left off from last week, hauling in nine catches for 112 yards and a touchdown. The YAC King now has 21 catches for 255 yards and two touchdowns in just over two full games of action.
- Wide receiver Easton Messer fell just short of his second career 100-yard receiving game, totaling 6 receptions for 96 yards while scoring his third career touchdown.
- Kicker Lucas Carneiro remains perfect on the season, making his only field goal attempt from 24 yards out and nailing three PATs. He is now 5-for-5 field goal attempts and 16-for-16 on PATs.

SCORING SUMMARY								
Team	Q	Time	Scoring Play	PI-Yds	ТОР	Score		
WKU	1	1:35	Hutchinson 3-yard run (Carneiro kick)	6-26	4:39	7-0		
TROY	2	6:09	Renfroe 25-yard field goal	12-56	6:27	7-3		
TROY	2	0:00	Lewis 40-yard pass from Watson (Renfroe kick)	5-56	0:30	7-10		
TROY	3	11:37	Vidal 19-yard run (Renfroe kick)	4-38	1:50	7-17		
WKU	3	7:54	Corley 22-yard pass from Reed (Carneiro kick)	8-77	3:36	14-17		
TROY	3	1:55	Renfroe 26-yard field goal	9-66	5:59	14-20		
WKU	4	14:07	Carneiro 24-yard field goal	7-69	2:48	17-20		
TROY	4	5:37	Vidal 11-yard run (Renfroe kick)	10-89	4:56	17-27		
WKU	4	2:29	Messer 12-yard pass from Reed (Carneiro kick)	5-80	1:34	24-27		

STAT LEADERS

WKU

PASSING	C-A-I	Yds	TD	Long	Sack
Reed	24-40-0	275	2	35	1
RUSHING	Att.	Yds	TD	Long	Avg.
Young	5	9	0	4	1.8
Corley	1	6	0	6	6.0
Sanders	2	6	0	4	2.5
Hutchinson	1	3	1	3	3
RECEIVING	No.	Yds	TD	Long	
Corley	9	107	1	31	
Messer	6	96	1	35	
Hutchinson	3	16	0	8	
Barry	1	24	0	24	
Burt Jr.	2	12	0	8	

Troy

1109					
PASSING	C-A-I	Yds	TD	Long	Sack
Watson	22-35-0	349	1	40	5
RUSHING	Att.	Yds	TD	Long	Avg.
Vidal	26	156	2	27	6.0
Taylor	8	28	0	7	3.5
Martin	2	6	0	4	3.0
RECEIVING	No.	Yds	TD	Long	
Lewis	3	101	1	40	
Stoudemire	6	99	0	30	
Vidal	4	58	0	28	
Ross	3	55	0	38	
Barber	3	18	0	8	





MTSU WKU

0	3	7	0	10
10	13	0	8	31

Sept. 28, 2023 • Houchens-Smith Stadium • Bowling Green, Ky. • 14,712

	١	V	۷N
--	---	---	----

GAINE BILEAU		
	MTSU	WKU
FIRST DOWNS	20	22
Rushing	6	6
Passing	11	16
Penalty	3	0
NET YARDS RUSHING	121	147
Attempts	28	28
Avg. Per Rush	4.3	5.3
Rushing TDs	1	2
Yards Gained	129	156
Yds. Lost	8	9
NET YARDS Passing	252	297
Comp Att Int.	27-45-2	30-52-1
Avg. / Att.	5.6	5.7
Avg. / Comp.	9.3	9.9
TDs	0	2
TOTAL OFFENSE YARDS	373	444
Plays	73	80
Avg. / Play	5.1	5.6
Fumbles - Lost	1-1	0-0
Penalties - Yards	7-40	8-68
PUNTS-YARDS	5-210	6-251
Avg. / Punt	42	41.8
Net / Punt	40.6	41.2
Inside 20	2	2
50+ Yards	1	0
Touchbacks	0	0
Fair Catch	1	5
KICKOFFS-YARDS	3-189	6-366
Avg. Yards / Kickoff	63.0	61.0
Net Yards / Kickoff	51.3	49.7
Touchbacks	1	2
Fair Catch	20	48
RETURNS		
Punt: Total - Yards - TDs	1-4-0	3-7-0
Punt: Avg. / Return	4.0	2.3
Kickoff: Total - Yards - TDs	2-28-0	1-15-0
Kickoff: Avg. / Return	14.0	15.0
INT: Total - Yards - TDs	1-20-0	2-0-0
Fumble: Total - Yards - TDs	0-0-0	1-1-0
Possession Time	28:07	31:53
3rd Down Conversions	5 of 16	10 of 19
4th Down Conversions	2 of 4	1 of 1
Red-Zone Scores-Chances	2-3	4-4
Touchdowns	1-3	4-4
Field Goals	1-3	0-4
Sacks: Total - Yards	0-0	1-4
PAT: Total - Made	1-1	2-2
Field Goals: Total - Made	1-1	1-1

GAME NOTES

- WKU's team captains for the game were defensive lineman Deante McCray, quarterback Austin Reed, and running back Elijah Young.
- WKU won the coin toss and elected to receive the opening kick. MTSU kicked off to start the game.
- There was a reported attendance of 14,712.
- The game lasted 3:37 with a kickoff time of 6:32 p.m. CT.
- WKU improved to 37-35-1 all-time versus MTSU. Including five straight wins in the Tyson Helton Era.
- WKU wore chrome helmets with red jerseys and red pants for the first time this season.
- WKU forced three turnovers for the fourth time this season. The Tops have now forced three or more turnovers in four of five games this season.
- Quarterback Austin Reed finished with multiple touchdowns for the fourth time in five games, completing 30-of-52 passes for 297 yards and three total touchdowns. His two touchdown passes give him 52 total on his WKU career, tying Kawuan Jakes for fourth place on the program's all-time touchdown passes list.
- Receiver Malachi Corley recorded eight receptions for 81 yards, all eight coming in the first half.
- Running back Elijah Young tallied his first career Hilltopper touchdown in amazing fashion, hurdling a defender on his way to the endzone.
- Running back LT Sanders broke loose for the longest rush of the season for WKU, going 56 yards to ice the game late in the fourth quarter.
- Defensive back Takulve Williams totaled the most tackles on the defensive side with 12 as well as notching his first interception late in the fourth quarter.
- In the first start of his career, Bryson Washington made it count, recovering a fumble and coming down with a one-handed interception.

	SCORING SUMMARY						
Team	Q	Time	Scoring Play	PI-Yds	ТОР	Score	
WKU	1	7:34	Ervin-Poindexter 18-yard pass from Reed (Carneiro kick)	4-49	0:30	0-7	
WKU	1	3:23	Carneiro 45-yard field goal	10-47	2:48	0-10	
MTSU	2	9:58	Rankin 23-yard field goal	8-50	3:37	3-10	
WKU	2	5:17	Messer 8-yard pass from Reed (Carneiro kick)	13-75	4:41	3-17	
WKU	2	0:09	Reed 1-yard run (PAT failed)	3-30	0:23	3-23	
MTSU	3	9:03	Peasant 16-yard run (Rankin kick)	15-75	5:57	10-23	
WKU	4	5:52	Young 14-yard run (D. Smith pass)	11-57	5:21	10-31	

STAT LEADERS

WKU

PASSING	C-A-I	Yds	TD	Long	Sack
Reed	30-52-1	297	2	31	0
RUSHING	Att.	Yds	TD	Long	Avg.
Sanders	7	83	0	56	11.9
Young	6	30	1	14	5.0
Reed	6	23	1	16	3.8
Stepp	6	16	0	5	2.7
RECEIVING	No.	Yds	TD	Long	
Corley	8	81	0	31	
Messer	4	43	1	15	
Holiday	3	42	0	20	
Barry	3	36	0	14	
Burt Jr.	3	23	0	16	
Stepp	1	19	0	19	
Ervin-Poindexter	1	18	1	18	
Helms	2	15	0	10	

Middle Tennessee						
PASSING	C-A-I	Yds	TD	Long	Sack	
Vattiato	27-45-2	252	0	40	1	
RUSHING	Att.	Yds	TD	Long	Avg.	
Peasant	14	76	1	16	5.4	
Credle	7	39	0	23	5.6	
Vattiato	7	6	0	5	0.0	
RECEIVING	No.	Yds	TD	Long		
Olson	6	76	0	28		
Willis	6	70	0	25		
Metcalf	5	43	0	40		
Credle	5	31	0	8		
England-Chisolm	3	20	0	8		





WKU LA Tech 35 28

Oct. 5, 2023 • Joe Aillet Stadium • Ruston, La. • 13,014

GAME BREAKDOWN

	WKU	LA Tech
FIRST DOWNS	14	19
Rushing	2	6
Passing	11	12
Penalty	1	1
NET YARDS RUSHING	129	138
Attempts	28	38
Avg. Per Rush	4.6	3.6
Rushing TDs	2	3
Yards Gained	131	184
Yds. Lost	2	46
NET YARDS Passing	297	259
Comp Att Int.	19-34-1	21-41-2
Avg. / Att.	8.7	6.3
Avg. / Comp.	15.6	12.3
TDs	3	1
TOTAL OFFENSE YARDS	426	397
Plays	62	79
Avg. / Play	6.9	5
Fumbles - Lost	1-0	3-0
Penalties - Yards	4-43	7-55
PUNTS-YARDS	7-285	6-272
Avg. / Punt	40.7	45.3
Net / Punt	30.7	45.3
Inside 20	0	2
50+ Yards	0	0
Touchbacks	0	0
Fair Catch	2	4
KICKOFFS-YARDS	6-388	5-321
Avg. Yards / Kickoff	64.7	64.2
Net Yards / Kickoff	45.5	48.2
Touchbacks	4	4
Fair Catch	0	21
RETURNS		
Punt: Total - Yards - TDs	0-0-0	5-70-0
Punt: Avg. / Return	NaN	14.0
Kickoff: Total - Yards - TDs	0-0-0	2-35-0
Kickoff: Avg. / Return	NaN	17.5
INT: Total - Yards - TDs	2-40-0	1-0-0
Fumble: Total - Yards - TDs	0-0-0	0-0-0
Possession Time	26:03	33:57
3rd Down Conversions	3 of 14	4 of 17
4th Down Conversions	1 of 2	4 of 6
Red-Zone Scores-Chances	2-2	3-4
Touchdowns	2-2	3-4
Field Goals	0-2	0-4
Sacks: Total - Yards	2-21	0-4
PAT: Total - Made	<u>2-21</u> 5-5	<u>0-0</u> 4-4
Field Goals: Total - Made	0-0	4-4 0-1
i ieiu Goais. Iotai - Maue	U-U	<u> </u>

GAME NOTES

- WKU's team captains. for the game were tight end River Helms, cornerback Davion Williams and linebacker Bryson Washington.
- · LA Tech won the toss and deferred to the second half. WKU received the opening kickoff.
- There was a reported attendance
- · The game lasted 3:55 with a kickoff time of 7:03 p.m. CT.
- WKU improved to 5-5 all-time against LA Tech and won back-toback games in the series for the first time.
- WKU wore red pants, white jerseys, and white helmets.
- With two more interceptions tonight, the Tops have forced at least two turnovers in every game this season, including three or more in four of six games.
- Receiver Malachi Corley had a career night, posted eight receptions for 207 yards and three touchdowns. The 207 yards were a career-high and the three touchdown receptions tied a career-high previously set last season against Austin Peay. He moved into sole possession of second all-time in program history in career receptions with 217. He also moved into third alltime in program history in career touchdown receptions with 23 now as a Hilltopper.
- · Quarterback Austin Reed finished the night 19-for-34 passing for 297 yards and three passing touchdowns.
- Running backs Markese Stepp and Davion Ervin-Poindexter each tallied a rushing touchdown.
- Stepp's came from 56 yards out while Ervin-Poindexter's was from
- · Defensive back Virgil Marshall notched his first career interception midway through the first quarter.
- Defensive back Anthony Johnson recorded his first career interception to ice the game late in the fourth quarter.

	SCORING SUMMARY						
Team	Q	Time	Scoring Play	PI-Yds	TOP	Score	
_A Tech	1	12:35	Shelton 25-yared run (Barnes kick)	5-42	1:40	0-7	
WKU	1	12:03	Corley 70-yard pass from Reed (Carneiro kick)	2-75	0:32	7-7	
WKU	1	5:17	Stepp 56-yard run (Carneiro kick)	2-80	0:23	14-7	
WKU	1	2:23	Ervin-Poindexter 1-yard run (Carneiro kick)	3-16	1:18	21-7	
WKU	2	9:47	Corley 48-yard pass from Reed (Carneiro kick)	6-86	2:34	28-7	
WKU	2	0:20	Corley 29-yard pass from Reed (Carneiro kick)	14-88	5:26	35-7	
_A Tech	3	8:41	Maxwell 19-yard pass from Turner (Barnes kick)	7-65	2:17	35-14	
_A Tech	3	3:13	Turner 1-yard run (Barnes kick)	4-54	1:58	35-21	
_A Tech	4	3:09	Shelton 1-yard run (Barnes kick)	6-47	1:43	35-28	

STAT LEADERS

PASSING	C-A-I	Yds	TD	Long	Sack
Reed	19-34-1	297	3	70	0
RUSHING	Att.	Yds	TD	Long	Avg.
Stepp	9	76	1	56	8.4
Young	7	22	0	6	3.1
Ervin-Poindexter	4	14	1	6	3.5
Sanders	3	14	0	9	4.7
RECEIVING	No.	Yds	TD	Long	
Corley	8	207	3	70	
Holiday	2	27	0	21	
Messer	2	19	0	16	
Ervin-Poindexter	1	16	0	16	
D. Smith	2	12	0	7	

LA Tech					
PASSING	C-A-I	Yds	TD	Long	Sack
Turner	21-41-2	259	1	35	2
RUSHING	Att.	Yds	TD	Long	Avg.
Shelton	21	118	2	25	5.6
Thornton	4	22	0	7	5.5
Turner	11	18	1	12	1.6
RECEIVING	No.	Yds	TD	Long	
Harris	11	117	0	35	
Edwards	3	51	0	21	
Rivera	3	41	0	18	
Maxwell	2	34	1	19	
Allen	1	18	0	18	





WKU Jax State
 10
 7
 0
 0
 17

 0
 10
 0
 10
 20

Oct. 17, 2023 • JSU Stadium • Jacksonville, Ala. • 17,977

GAME BREAKDOWN

	1411/11	
FIRST DOWNIS	WKU	Jax State
FIRST DOWNS	<u>16</u>	27
Rushing	3	16
Passing	13	11
Penalty	0	0
NET YARDS RUSHING	89	262
Attempts	24	55
Avg. Per Rush	3.7	4.8
Rushing TDs	0	2
Yards Gained	99	292
Yds. Lost	10	30
NET YARDS Passing	250	222
Comp Att Int.	24-48-1	23-40-1
Avg. / Att.	5.2	5.6
Avg. / Comp.	10.4	9.7
TDs	2	0
TOTAL OFFENSE YARDS	339	484
Plays	72	95
Avg. / Play	4.7	5.1
Fumbles - Lost	1-0	2-1
Penalties - Yards	1-6	2-13
PUNTS-YARDS	8-312	5-184
Avg. / Punt	39	36.8
Net / Punt	39.1	36.8
Inside 20	5	2
50+ Yards	1	0
Touchbacks	0	0
Fair Catch	2	3
KICKOFFS-YARDS	4-249	4-245
Avg. Yards / Kickoff	62.3	61.3
Net Yards / Kickoff	57.3	40.5
Touchbacks	1	0
Fair Catch	64	0
RETURNS		
Punt: Total - Yards - TDs	0-0-0	11-0
Punt: Avg. / Return	NaN	-1.0
Kickoff: Total - Yards - TDs	4-83-0	0-0-0
Kickoff: Avg. / Return	20.8	NaN
INT: Total - Yards - TDs	1-19-0	1-18-0
Fumble: Total - Yards - TDs	0-0-0	0-0-0
Possession Time	26:56	33:04
3rd Down Conversions	7 of 18	10 of 21
4th Down Conversions	0 of 1	1 of 3
Red-Zone Scores-Chances	3-3	3-3
Touchdowns	2-3	1-3
Field Goals	1-3	2-3
Sacks: Total - Yards	3-15	1-8
PAT: Total - Made	2-2	2-2
Field Goals: Total - Made	1-1	2-2

GAME NOTES

- WKU's team captains for the game were defensive back Anthony Johnson Jr., offensive lineman Quantavious Leslie and tight end Trevor Borland.
- Jax State won the toss and deferred to the second half. WKU received the opening kickoff.
- There was a reported attendance of 17,977.
- The game lasted 3:23 with a kickoff time of 6:33 p.m. CT.
- WKU dropped to 4-2 all-time against Jax State, losing its first game to the Gamecocks since 1996.
- WKU wore white pants, white jerseys, and chrome helmets for the first time this season.
- With two more turnovers tonight, the Tops have forced at least two turnovers in every game this season, including three or more in four of seven games.
- Offensive lineman Wesley Horton forced a fumble on a Jax State defender after he intercepted a pass for the first WKU forced turnover of the game.
- Defensive back Anthony Johnson Jr. retrieved his second Hilltopper interception in as many games for the Tops second turnover of the night.
- Tight end River Helms set a new career-high for receiving yards in a game, catching three passes for 50 yards and one touchdown.
- Quarterback Austin Reed moved into fifth place all-time at WKU for career pass completions with 563.
 He passed Justin Haddix who had a mark of 541. Reed finished the night 24-for-48 for 250 yards, two touchdowns and one interception.
- Wide Receiver Dalvin Smith found the endzone for the first time since the first game of the year. Smith finished the game with three receptions for 23 yards and one touchdown.
- Kicker Lucas Carneiro remained perfect on the season, making his only field goal attempt of the game.
 He improved to 7-of-7 on field goal attempts and 25-of-25 on PAT attempts.

SCORING SUMMARY PI-Yds TOP Time **Scoring Play** Score 2:20 WKU 8:52 D. Smith 10-yard pass from Reed (Carneiro kick) 8-53 13-79 WKU 1.55 Carneiro 28-yard field goal 10-0 Webb 10-yard run (Karajic kick) Helms 3-yard pass from Reed (Carneiro kick JSU 12:45 11-75 4:10 10-7 WKU 8:36 2:09 JSU Karajic 23-yard field goal 10-70 3:01 17-10 JSU 4:40 Lewis 26-yard run (Karajic kick) 11-91 3:39 17-17 JSU 2:32 0:00 Karajic 41-yard field goal 10-45 17-20

STAT LEADERS

WKU

DACCING	6.4.1	V-1-	TD		CI
PASSING	C-A-I	Yds	TD	Long	Sack
Reed	24-48-1	250	2	35	1
RUSHING	Att.	Yds	TD	Long	Avg.
Young	10	39	0	10	3.9
Stepp	7	23	0	8	3.3
Reed	2	18	0	26	9.0
Ervin-Poindexter	3	7	0	5	2.3
RECEIVING	No.	Yds	TD	Long	
Hutchinson	4	52	0	35	
Helms	3	50	1	33	
Corley	6	47	0	15	
Burt Jr.	1	27	0	27	
D. Smith	3	23	1	10	
1					

D. Silliul	3	23		10	
Jacksonville	State				
PASSING	C-A-I	Yds	TD	Long	Sack
Webb	22-39-1	218	0	23	3
Smothers	1-1-0	4	0	4	0
RUSHING	Att.	Yds	TD	Long	Avg.
Webb	28	146	1	42	5.2
Lewis	17	85	1	26	5.0
Evans	3	15	0	8	5.0
Bennett	5	10	0	6	2.0
RECEIVING	No.	Yds	TD	Long	
Wells	5	53	0	23	
Carter	2	27	0	21	
Joiner	2	26	0	18	
Brown	2	23	0	18	
Lewis	4	21	0	9	





Liberty WKU 7 7 7 21 42 7 3 0 19 29

Oct. 24, 2023 • Houchens-Smith Stadium • Bowling Green, Ky. • 16,036

GAME BREAKDOWN

Rushing 17 7 Passing 7 15 Penalty 3 2 NET YARDS RUSHING 323 119 Rushing Attempts 54 22 Average Per Rush 6.0 5.4 Rushing Touchdowns 3 0 Yards Gained Rushing 333 126 Yards Lost Rushing 10 7 NET YARDS PASSING 169 365 Completions-Attempts-Int 10-15-0 30-44-1 Average Per Attempt 11.3 8.3 Average Per Completion 16.9 12.2 Passing Touchdowns 3 4 TOTAL OFFENSE YARDS 492 484 Total offense plays 69 66 Average Gain Per Play 7.1 7.3 Fumbles: Number-Lost 1-0 0-0 Penalties: Number-Yards 4-55 7-57 PUNTS-YARDS 3-101 3-136 Average Yards Per Punt 33.7 45.3 Net Yards	GAME DILAK		
Rushing 17 7 Passing 7 15 Penalty 3 2 NET YARDS RUSHING 323 119 Rushing Attempts 54 22 Average Per Rush 6.0 5.4 Rushing Touchdowns 3 0 Yards Gained Rushing 333 126 Yards Lost Rushing 10 7 NET YARDS PASSING 169 365 Completions-Attempts-Int 10-15-0 30-44-1 Average Per Attempt 11.3 8.3 Average Per Completion 16.9 12.2 Passing Touchdowns 3 4 TOTAL OFFENSE YARDS 492 484 Total offense plays 69 66 Average Gain Per Play 7.1 7.3 Fumbles: Number-Lost 1-0 0-0 Penalties: Number-Yards 4-55 7-57 PUNTS-YARDS 3-101 3-136 Average Yards Per Punt 33.7 45.3 Net Yards		Liberty	WKU
Passing 7 15 Penalty 3 2 NET YARDS RUSHING 323 119 Rushing Attempts 54 22 Average Per Rush 6.0 5.4 Rushing Touchdowns 3 0 Yards Gained Rushing 333 126 Yards Lost Rushing 10 7 NET YARDS PASSING 169 365 Completions-Attempts-Int 10-15-0 30-44-1 Average Per Attempt 11.3 8.3 Average Per Completion 16.9 12.2 Passing Touchdowns 3 4 TOTAL OFFENSE YARDS 492 484 TOTAL OFFENSE YARDS 492 484 Total offense plays 69 66 Average Gain Per Play 7.1 7.3 Fumbles: Number-Lost 1-0 0-0 Penalties: Number-Yards 4-55 7-57 PUNTS-YARDS 3-101 3-136 Average Yards Per Punt 33.7 45.3	FIRST DOWNS	27	24
Penalty 3 2 NET YARDS RUSHING 323 119 Rushing Attempts 54 22 Average Per Rush 6.0 5.4 Rushing Touchdowns 3 0 Yards Gained Rushing 333 126 Yards Lost Rushing 10 7 NET YARDS PASSING 169 365 Completions-Attempts-Int 10-15-0 30-44-1 Average Per Attempt 11.3 8.3 Average Per Completion 16.9 12.2 Passing Touchdowns 3 4 TOTAL OFFENSE YARDS 492 484 Total offense plays 69 66 Average Gain Per Play 7.1 7.3 Fumbles: Number-Vards 4-55 7-57 PUNTS-YARDS 3-101 3-136 Average Yards Per Punt 33.7 45.3 Net Yards Per Punt 33.7 36.7 Inside 20 0 2 50+ Yards 0 1 Touchback	Rushing	17	7
NET YARDS RUSHING 323 119 Rushing Attempts 54 22 Average Per Rush 6.0 5.4 Rushing Touchdowns 3 0 Yards Gained Rushing 333 126 Yards Lost Rushing 10 7 NET YARDS PASSING 169 365 Completions-Attempts-Int 10-15-0 30-44-1 Average Per Attempt 11.3 8.3 Average Per Completion 16.9 12.2 Passing Touchdowns 3 4 TOTAL OFFENSE YARDS 492 484 Total offense plays 69 66 Average Gain Per Play 7.1 7.3 Fumbles: Number-Lost 1-0 0-0 Penalties: Number-Yards 4-55 7-57 PUNTS-YARDS 3-101 3-136 Average Yards Per Punt 33.7 45.3 Net Yards Per Punt 33.7 36.7 Inside 20 0 2 50+ Yards 0 1	Passing	7	15
Rushing Attempts 54 22 Average Per Rush 6.0 5.4 Rushing Touchdowns 3 0 Yards Gained Rushing 333 126 Yards Lost Rushing 10 7 NET YARDS PASSING 169 365 Completions-Attempts-Int 10-15-0 30-44-1 Average Per Attempt 11.3 8.3 Average Per Completion 16.9 12.2 Passing Touchdowns 3 4 TOTAL OFFENSE YARDS 492 484 Total offense plays 69 66 Average Gain Per Play 7.1 7.3 Fumbles: Number-Lost 1-0 0-0 Penalties: Number-Yards 4-55 7-57 PUNTS-VARDS 3-101 3-136 Average Yards Per Punt 33.7 45.3 Net Yards Per Punt 33.7 36.7 Inside 20 0 2 50+ Yards 0 1 Touchbacks 0 1 F	Penalty	3	2
Rushing Attempts 54 22 Average Per Rush 6.0 5.4 Rushing Touchdowns 3 0 Yards Gained Rushing 333 126 Yards Lost Rushing 10 7 NET YARDS PASSING 169 365 Completions-Attempts-Int 10-15-0 30-44-1 Average Per Attempt 11.3 8.3 Average Per Completion 16.9 12.2 Passing Touchdowns 3 4 TOTAL OFFENSE YARDS 492 484 Total offense plays 69 66 Average Gain Per Play 7.1 7.3 Fumbles: Number-Lost 1-0 0-0 Penalties: Number-Yards 4-55 7-57 PUNTS-VARDS 3-101 3-136 Average Yards Per Punt 33.7 45.3 Net Yards Per Punt 33.7 36.7 Inside 20 0 2 50+ Yards 0 1 Touchbacks 0 1 F	NET YARDS RUSHING	323	119
Average Per Rush 6.0 5.4 Rushing Touchdowns 3 0 Yards Gained Rushing 333 126 Yards Lost Rushing 10 7 NET YARDS PASSING 169 365 Completions-Attempts-Int 10-15-0 30-44-1 Average Per Attempt 11.3 8.3 Average Per Completion 16.9 12.2 Passing Touchdowns 3 4 TOTAL OFFENSE YARDS 492 484 Total offense plays 69 66 Average Gain Per Play 7.1 7.3 Fumbles: Number-Lost 1-0 0-0 Penalties: Number-Yards 4-55 7-57 PUNTS-YARDS 3-101 3-136 Average Yards Per Punt 33.7 45.3 Net Yards Per Punt 33.7 45.3 Net Yards Per Punt 33.7 36.7 Inside 20 0 2 50+ Yards 0 1 Touchbacks 0 1		54	22
Rushing Touchdowns 3 0 Yards Gained Rushing 333 126 Yards Lost Rushing 10 7 NET YARDS PASSING 169 365 Completions-Attempts-Int 10-15-0 30-44-1 Average Per Attempt 11.3 8.3 Average Per Completion 16.9 12.2 Passing Touchdowns 3 4 TOTAL OFFENSE YARDS 492 484 Total offense plays 69 66 Average Gain Per Play 7.1 7.3 Fumbles: Number-Lost 1-0 0-0 Penalties: Number-Yards 4-55 7-57 PUNTS-YARDS 3-101 3-136 Average Yards Per Punt 33.7 45.3 Net Yards Per Punt 33.7 45.3 Inside 20 0 2 50+ Yards 0 1 Touchbacks 0 1 Fair catch 2 0 KICKOFF-YARDS 7-368 5-325 Average	Average Per Rush	6.0	5.4
Yards Lost Rushing 10 7 NET YARDS PASSING 169 365 Completions-Attempts-Int 10-15-0 30-44-1 Average Per Attempt 11.3 8.3 Average Per Completion 16.9 12.2 Passing Touchdowns 3 4 TOTAL OFFENSE YARDS 492 484 Total offense plays 69 66 Average Gain Per Play 7.1 7.3 Fumbles: Number-Lost 1-0 0-0 Penalties: Number-Yards 4-55 7-57 PUNTS-YARDS 3-101 3-136 Average Yards Per Punt 33.7 45.3 Net Yards Per Punt 33.7 36.7 Inside 20 0 2 50+ Yards 0 1 Touchbacks 0 1 Fair catch 2 0 KICKOFF-VARDS 7-368 5-325 Average Yards Per Kickoff 39.4 40 Touchbacks 2 2 Fair Catch	Rushing Touchdowns	3	0
Yards Lost Rushing 10 7 NET YARDS PASSING 169 365 Completions-Attempts-Int 10-15-0 30-44-1 Average Per Attempt 11.3 8.3 Average Per Completion 16.9 12.2 Passing Touchdowns 3 4 TOTAL OFFENSE YARDS 492 484 Total offense plays 69 66 Average Gain Per Play 7.1 7.3 Fumbles: Number-Lost 1-0 0-0 Penalties: Number-Yards 4-55 7-57 PUNTS-YARDS 3-101 3-136 Average Yards Per Punt 33.7 45.3 Net Yards Per Punt 33.7 36.7 Inside 20 0 2 50+ Yards 0 1 Touchbacks 0 1 Fair catch 2 0 KICKOFF-YARDS 7-368 5-325 Average Yards Per Kickoff 39.4 40 Touchbacks 2 2 Fair Catch	Yards Gained Rushing	333	126
NET YARDS PASSING 169 365 Completions-Attempts-Int 10-15-0 30-44-1 Average Per Attempt 11.3 8.3 Average Per Completion 16.9 12.2 Passing Touchdowns 3 4 TOTAL OFFENSE YARDS 492 484 Total offense plays 69 66 Average Gain Per Play 7.1 7.3 Fumbles: Number-Lost 1-0 0-0 Penalties: Number-Yards 4-55 7-57 PUNTS-YARDS 3-101 3-136 Average Yards Per Punt 33.7 45.3 Net Yards Per Punt 33.7 36.7 Inside 20 0 2 50+ Yards 0 1 Touchbacks 0 1 Fair catch 2 0 KICKOFF-YARDS 7-368 5-325 Average Yards Per Kickoff 52.6 65.0 Net Yards Per Kickoff 39.4 40 Touchbacks 2 2 Fai		10	7
Completions-Attempts-Int 10-15-0 30-44-1 Average Per Attempt 11.3 8.3 Average Per Completion 16.9 12.2 Passing Touchdowns 3 4 TOTAL OFFENSE YARDS 492 484 Total offense plays 69 66 Average Gain Per Play 7.1 7.3 Fumbles: Number-Lost 1-0 0-0 Penalties: Number-Yards 4-55 7-57 PUNTS-YARDS 3-101 3-136 Average Yards Per Punt 33.7 45.3 Net Yards Per Punt 33.7 36.7 Inside 20 0 2 50+ Yards 0 1 Touchbacks 0 1 Fair catch 2 0 KICKOFF-YARDS 7-368 5-325 Average Yards Per Kickoff 52.6 65.0 Net Yards Per Kickoff 39.4 40 Touchbacks 2 2 Fair Catch Yards 34 75 Punt r			365
Average Per Attempt 11.3 8.3 Average Per Completion 16.9 12.2 Passing Touchdowns 3 4 TOTAL OFFENSE YARDS 492 484 Total offense plays 69 66 Average Gain Per Play 7.1 7.3 Fumbles: Number-Lost 1-0 0-0 Penalties: Number-Yards 4-55 7-57 PUNTS-YARDS 3-101 3-136 Average Yards Per Punt 33.7 36.7 Inside 20 0 2 50+ Yards 0 1 Touchbacks 0 1 Fair catch 2 0 KICKOFF-YARDS 7-368 5-325 Average Yards Per Kickoff 52.6 65.0 Net Yards Per Kickoff 39.4 40 Touchbacks 2 2 Fair Catch Yards 34 75 Punt returns: Number-Yards-TD 1-6-0 0-0-0 Average Per Return 6.0 0.0 Interce			
Average Per Completion 16.9 12.2 Passing Touchdowns 3 4 TOTAL OFFENSE YARDS 492 484 Total offense plays 69 66 Average Gain Per Play 7.1 7.3 Fumbles: Number-Lost 1-0 0-0 Penalties: Number-Yards 4-55 7-57 PUNTS-YARDS 3-101 3-136 Average Yards Per Punt 33.7 45.3 Net Yards Per Punt 33.7 36.7 Inside 20 0 2 50+ Yards Per Punt 33.7 36.7 Inside 20 0 2 50+ Yards Per Punt 0 1 Touchbacks 0 1 Fair catch 2 0 KICKOFF-YARDS 7-368 5-325 Average Yards Per Kickoff 52.6 65.0 Net Yards Per Kickoff 39.4 40 Touchbacks 2 2 Fair Catch Yards 34 75 Punt returns: Number-Yar	-		
Passing Touchdowns 3 4 TOTAL OFFENSE YARDS 492 484 Total offense plays 69 66 Average Gain Per Play 7.1 7.3 Fumbles: Number-Lost 1-0 0-0 Penalties: Number-Yards 4-55 7-57 PUNTS-YARDS 3-101 3-136 Average Yards Per Punt 33.7 45.3 Net Yards Per Punt 33.7 36.7 Inside 20 0 2 50+ Yards 0 1 Touchbacks 0 1 Fair catch 2 0 KICKOFF-YARDS 7-368 5-325 Average Yards Per Kickoff 52.6 65.0 Net Yards Per Kickoff 39.4 40 Touchbacks 2 2 Fair Catch Yards 34 75 Punt returns: Number-Yards-TD 1-6-0 0-0-0 Average Per Return 6.0 0.0 Kickoff returns: Number-Yds-TD 0-0-0 2-38-0			
TOTAL OFFENSE YARDS 492 484 Total offense plays 69 66 Average Gain Per Play 7.1 7.3 Fumbles: Number-Lost 1-0 0-0 Penalties: Number-Yards 4-55 7-57 PUNTS-YARDS 3-101 3-136 Average Yards Per Punt 33.7 45.3 Net Yards Per Punt 33.7 36.7 Inside 20 0 2 50+ Yards 0 1 Touchbacks 0 1 Touchbacks 0 1 Fair catch 2 0 KICKOFF-YARDS 7-368 5-325 Average Yards Per Kickoff 52.6 65.0 Net Yards Per Kickoff 39.4 40 Touchbacks 2 2 Fair Catch Yards Per Kickoff 39.4 40 Touchbacks 2 2 Fair Catch Yards 34 75 Punt returns: Number-Yards-TD 1-6-0 0-0-0 Average Per Return			
Total offense plays 69 66 Average Gain Per Play 7.1 7.3 Fumbles: Number-Lost 1-0 0-0 Penalties: Number-Yards 4-55 7-57 PUNTS-YARDS 3-101 3-136 Average Yards Per Punt 33.7 45.3 Net Yards Per Punt 33.7 36.7 Inside 20 0 2 50+ Yards 0 1 Touchbacks 0 1 Fair catch 2 0 KICKOFF-YARDS 7-368 5-325 Average Yards Per Kickoff 52.6 65.0 Net Yards Per Kickoff 39.4 40 Touchbacks 2 2 Fair Catch Yards Per Kickoff 34 75 Punt returns: Number-Yards-TD 1-6-0 0-0-0 Average Per Return 6.0 0.0 Kickoff returns: Number-Yds-TD 0-0-0 2-38-0 Average Per Return 0.0 19.0 Interceptions: Number-Yds-TD 0-0-0 0-0-0 <td></td> <td></td> <td></td>			
Average Gain Per Play Fumbles: Number-Lost Penalties: Number-Yards Puntrs-YARDS Average Yards Per Punt Average Yards Per Funt Size Care Return Pount Penalties: Number-Yards Average Per Return Average Per Return Number-Yds-TD Possession Time Red-Zone Scores-Chances Penalties: Number-Yards 1-0 Po-0 Post Sarbin Mumber-Yards Punt 7.3 P-2 Part Punt Puntred Prent Punt 33.7 Punt 7.3 Punt 7.5 Pu			
Fumbles: Number-Lost 1-0 0-0 Penalties: Number-Yards 4-55 7-57 PUNTS-YARDS 3-101 3-136 Average Yards Per Punt 33.7 45.3 Net Yards Per Punt 33.7 36.7 Inside 20 0 2 50+ Yards 0 1 Touchbacks 0 1 Fair catch 2 0 0 RICKOFF-YARDS 7-368 5-325 Average Yards Per Kickoff 52.6 65.0 Net Yards Per Kickoff 39.4 40 Touchbacks 2 2 Fair Catch 34 75 Punt returns: Number-Yards-TD 1-6-0 0-0-0 Average Per Return 6.0 0.0 Kickoff returns: Number-Yds-TD 0-0-0 2-38-0 Average Per Return 0.0 19.0 Interceptions: Number-Yds-TD 1-0-0 0-0-0 Possession Time 33:07 26:53 Fourth-Down Conversions 2-9 8-14 Touchdowns 1-4 2-4 Touchdowns 1-7 1-8 PAT Kicks 6-6 2-2 E2Pts Conversions 0-0 0-2 Field Goals 0-0 1-2			
Penalties: Number-Yards 4-55 7-57 PUNTS-YARDS 3-101 3-136 Average Yards Per Punt 33.7 45.3 Net Yards Per Punt 33.7 36.7 Inside 20 0 2 50+ Yards 0 1 Touchbacks 0 1 Fair catch 2 0 KICKOFF-YARDS 7-368 5-325 Average Yards Per Kickoff 52.6 65.0 Net Yards Per Kickoff 39.4 40 Touchbacks 2 2 Fair Catch Yards 34 75 Punt returns: Number-Yards-TD 1-6-0 0-0-0 Average Per Return 6.0 0.0 Kickoff returns: Number-Yds-TD 0-0-0 2-38-0 Average Per Return 0.0 19.0 Interceptions: Number-Yds-TD 1-0-0 0-0-0 Fumble Returns: Number-Yds-TD 0-0-0 0-0-0 Fourth-Down Conversions 2-9 8-14 Fourth-Down Conversions 3-3			
PUNTS-YARDS 3-101 3-136 Average Yards Per Punt 33.7 45.3 Net Yards Per Punt 33.7 36.7 Inside 20 0 2 50+ Yards 0 1 Touchbacks 0 1 Fair catch 2 0 KICKOFF-YARDS 7-368 5-325 Average Yards Per Kickoff 52.6 65.0 Net Yards Per Kickoff 39.4 40 Touchbacks 2 2 Fair Catch Yards 34 75 Punt returns: Number-Yards-TD 1-6-0 0-0-0 Average Per Return 6.0 0.0 Kickoff returns: Number-Yds-TD 0-0-0 2-38-0 Average Per Return 0.0 19.0 Interceptions: Number-Yds-TD 1-0-0 0-0-0 Fumble Returns: Number-Yds-TD 1-0-0 0-0-0 Possession Time 33:07 26:53 Third-Down Conversions 2-9 8-14 Fourth-Down Conversions 3-3 1-1			
Average Yards Per Punt 33.7 45.3 Net Yards Per Punt 33.7 36.7 Inside 20 0 2 50+ Yards 0 1 Touchbacks 0 1 Fair catch 2 0 KICKOFF-YARDS 7-368 5-325 Average Yards Per Kickoff 52.6 65.0 Net Yards Per Kickoff 39.4 40 Touchbacks 2 2 Fair Catch Yards 34 75 Punt returns: Number-Yards-TD 1-6-0 0-0-0 Average Per Return 6.0 0.0 Kickoff returns: Number-Yds-TD 0-0 2-38-0 Average Per Return 0.0 19.0 Interceptions: Number-Yds-TD 1-0-0 0-0-0 Fourth-Down Conversions 2-9 8-14 Fourth-Down Conversions 3-3 1-1 Red-Zone Scores-Chances 4-4 3-4 Touchdowns 4-4 2-4 Field goals 0-4 1-4 Sacks By: Number-Yards 1-7 1-8 PAT Kicks 6-6 2-2 2Pts Conversions 0-0 0-2 Field Goals 0-0 1-2			
Net Yards Per Punt 33.7 36.7 Inside 20 0 2 50+ Yards 0 1 Touchbacks 0 1 Fair catch 2 0 KICKOFF-YARDS 7-368 5-325 Average Yards Per Kickoff 52.6 65.0 Net Yards Per Kickoff 39.4 40 Touchbacks 2 2 Fair Catch Yards 34 75 Punt returns: Number-Yards-TD 1-6-0 0-0-0 Average Per Return 6.0 0.0 Kickoff returns: Number-Yds-TD 0-0-0 2-38-0 Average Per Return 0.0 19.0 Interceptions: Number-Yds-TD 1-0-0 0-0-0 Fumble Returns: Number-Yds-TD 0-0-0 0-0-0 Possession Time 33:07 26:53 Third-Down Conversions 2-9 8-14 Fourth-Down Conversions 3-3 1-1 Red-Zone Scores-Chances 4-4 3-4 Touchdowns 4-4 2-4			
Inside 20			
50+ Yards 0 1 Touchbacks 0 1 Fair catch 2 0 KICKOFF-YARDS 7-368 5-325 Average Yards Per Kickoff 52.6 65.0 Net Yards Per Kickoff 39.4 40 Touchbacks 2 2 Fair Catch Yards 34 75 Punt returns: Number-Yards-TD 1-6-0 0-0-0 Average Per Return 6.0 0.0 Kickoff returns: Number-Yds-TD 0-0-0 2-38-0 Average Per Return 0.0 19.0 Interceptions: Number-Yds-TD 1-0-0 0-0-0 Fourther Device Sumber-Yds-TD 0-0-0 0-0-0 Fumble Returns: Number-Yds-TD 0-0-0 0-0-0 Possession Time 33:07 26:53 Third-Down Conversions 2-9 8-14 Fourth-Down Conversions 3-3 1-1 Red-Zone Scores-Chances 4-4 3-4 Touchdowns 4-4 2-4 Field goals 0-4			
Touchbacks 0			
Fair catch 2 0 KICKOFF-YARDS 7-368 5-325 Average Yards Per Kickoff 52.6 65.0 Net Yards Per Kickoff 39.4 40 Touchbacks 2 2 Fair Catch Yards 2 2 Fair Catch Yards 34 75 Punt returns: Number-Yards-TD 1-6-0 0-0-0 Average Per Return 6.0 0.0 Kickoff returns: Number-Yds-TD 0-0-0 2-38-0 Average Per Return 0.0 19.0 Interceptions: Number-Yds-TD 1-0-0 0-0-0 Fumble Returns: Number-Yds-TD 1-0-0 0-0-0 Fumble Returns: Number-Yds-TD 0-0-0 0-0-0 Fumble Returns: Number-Yds-TD 1-0-1 0-0-0 Fossession Time 33:07 26:53 Third-Down Conversions 2-9 8-14 Fourth-Down Conversions 3-3 1-1 Red-Zone Scores-Chances 4-4 3-4 Touchdowns 4-4 2-4 Field goals 0-4 1-4 Sacks By: Number-Yards 1-7 1-8 PAT Kicks 6-6 2-2 2Pts Conversions 0-0 0-2 Field Goals 0-0 1-2			
KICKOFF-YARDS 7-368 5-325 Average Yards Per Kickoff 52.6 65.0 Net Yards Per Kickoff 39.4 40 Touchbacks 2 2 Fair Catch Yards 34 75 Punt returns: Number-Yards-TD 1-6-0 0-0-0 Average Per Return 6.0 0.0 Kickoff returns: Number-Yds-TD 0-0-0 2-38-0 Average Per Return 0.0 19.0 Interceptions: Number-Yds-TD 0-0-0 0-0-0 Fumble Returns: Number-Yds-TD 0-0-0 0-0-0 Possession Time 33:07 26:53 Third-Down Conversions 2-9 8-14 Fourth-Down Conversions 3-3 1-1 Red-Zone Scores-Chances 4-4 3-4 Touchdowns 4-4 2-4 Field goals 0-4 1-4 Sacks By: Number-Yards 1-7 1-8 PAT Kicks 6-6 2-2 2Pts Conversions 0-0 0-2 Field Goals 0-0			
Average Yards Per Kickoff 52.6 65.0 Net Yards Per Kickoff 39.4 40 Touchbacks 2 2 Fair Catch Yards 34 75 Punt returns: Number-Yards-TD 1-6-0 0-0-0 Average Per Return 6.0 0.0 Kickoff returns: Number-Yds-TD 0-0-0 2-38-0 Average Per Return 0.0 19.0 Interceptions: Number-Yds-TD 1-0-0 0-0-0 Fumble Returns: Number-Yds-TD 0-0-0 0-0-0 Fossession Time 33:07 26:53 Third-Down Conversions 2-9 8-14 Fourth-Down Conversions 3-3 1-1 Red-Zone Scores-Chances 4-4 3-4 Touchdowns 4-4 2-4 Field goals 0-4 1-4 Sacks By: Number-Yards 1-7 1-8 PAT Kicks 6-6 2-2 2Pts Conversions 0-0 0-2 Field Goals 0-0 1-2			
Net Yards Per Kickoff 39.4 40 Touchbacks 2 2 Fair Catch Yards 34 75 Punt returns: Number-Yards-TD 1-6-0 0-0-0 Average Per Return 6.0 0.0 Kickoff returns: Number-Yds-TD 0-0-0 2-38-0 Average Per Return 0.0 19.0 Interceptions: Number-Yds-TD 1-0-0 0-0-0 Fourther Down Sumber-Yds-TD 0-0-0 0-0-0 Possession Time 33:07 26:53 Third-Down Conversions 2-9 8-14 Fourth-Down Conversions 3-3 1-1 Red-Zone Scores-Chances 4-4 3-4 Touchdowns 4-4 2-4 Field goals 0-4 1-4 Sacks By: Number-Yards 1-7 1-8 PAT Kicks 6-6 2-2 2Pts Conversions 0-0 0-2 Field Goals 0-0 1-2			
Touchbacks 2 2 2 2 2 Fair Catch Yards 34 75 75 75 75 75 75 75 7			
Fair Catch Yards 34 75 Punt returns: Number-Yards-TD 1-6-0 0-0-0 Average Per Return 6.0 0.0 Kickoff returns: Number-Yds-TD 0-0-0 2-38-0 Average Per Return 0.0 19.0 Interceptions: Number-Yds-TD 1-0-0 0-0-0 Fumble Returns: Number-Yds-TD 0-0-0 0-0-0 Possession Time 33:07 26:53 Third-Down Conversions 2-9 8-14 Fourth-Down Conversions 3-3 1-1 Red-Zone Scores-Chances 4-4 3-4 Touchdowns 4-4 2-4 Field goals 0-4 1-4 Sacks By: Number-Yards 1-7 1-8 PAT Kicks 6-6 2-2 2Pts Conversions 0-0 0-2 Field Goals 0-0 1-2			
Punt returns: Number-Yards-TD 1-6-0 0-0-0 Average Per Return 6.0 0.0 Kickoff returns: Number-Yds-TD 0-0-0 2-38-0 Average Per Return 0.0 19.0 Interceptions: Number-Yds-TD 1-0-0 0-0-0 Fumble Returns: Number-Yds-TD 0-0-0 0-0-0 Possession Time 33:07 26:53 Third-Down Conversions 2-9 8-14 Fourth-Down Conversions 3-3 1-1 Red-Zone Scores-Chances 4-4 3-4 Touchdowns 4-4 2-4 Field goals 0-4 1-4 Sacks By: Number-Yards 1-7 1-8 PAT Kicks 6-6 2-2 2Pts Conversions 0-0 0-2 Field Goals 0-0 0-2			
Average Per Return 6.0 0.0 Kickoff returns: Number-Yds-TD 0-0-0 2-38-0 Average Per Return 0.0 19.0 Interceptions: Number-Yds-TD 1-0-0 0-0-0 Fumble Returns: Number-Yds-TD 0-0-0 0-0-0 Possession Time 33:07 26:53 Third-Down Conversions 2-9 8-14 Fourth-Down Conversions 3-3 1-1 Red-Zone Scores-Chances 4-4 3-4 Touchdowns 4-4 2-4 Field goals 0-4 1-4 Sacks By: Number-Yards 1-7 1-8 PAT Kicks 6-6 2-2 2Pts Conversions 0-0 0-2 Field Goals 0-0 1-2			
Kickoff returns: Number-Yds-TD 0-0-0 2-38-0 Average Per Return 0.0 19.0 Interceptions: Number-Yds-TD 1-0-0 0-0-0 Fumble Returns: Number-Yds-TD 0-0-0 0-0-0 Possession Time 33:07 26:53 Third-Down Conversions 2-9 8-14 Fourth-Down Conversions 3-3 1-1 Red-Zone Scores-Chances 4-4 3-4 Touchdowns 4-4 2-4 Field goals 0-4 1-4 Sacks By: Number-Yards 1-7 1-8 PAT Kicks 6-6 2-2 2Pts Conversions 0-0 0-2 Field Goals 0-0 1-2			
Average Per Return 0.0 19.0 Interceptions: Number-Yds-TD 1-0-0 0-0-0 Fumble Returns: Number-Yds-TD 0-0-0 0-0-0 Possession Time 33:07 26:53 Third-Down Conversions 2-9 8-14 Fourth-Down Conversions 3-3 1-1 Red-Zone Scores-Chances 4-4 3-4 Touchdowns 4-4 2-4 Field goals 0-4 1-4 Sacks By: Number-Yards 1-7 1-8 PAT Kicks 6-6 2-2 2Pts Conversions 0-0 0-2 Field Goals 0-0 1-2			
Interceptions: Number-Yds-TD			
Fumble Returns: Number-Yds-TD 0-0-0 0-0-0 Possession Time 33:07 26:53 Third-Down Conversions 2-9 8-14 Fourth-Down Conversions 3-3 1-1 Red-Zone Scores-Chances 4-4 3-4 Touchdowns 4-4 2-4 Field goals 0-4 1-4 Sacks By: Number-Yards 1-7 1-8 PAT Kicks 6-6 2-2 2Pts Conversions 0-0 0-2 Field Goals 0-0 1-2			
Possession Time 33:07 26:53 Third-Down Conversions 2-9 8-14 Fourth-Down Conversions 3-3 1-1 Red-Zone Scores-Chances 4-4 3-4 Touchdowns 4-4 2-4 Field goals 0-4 1-4 Sacks By: Number-Yards 1-7 1-8 PAT Kicks 6-6 2-2 2Pts Conversions 0-0 0-2 Field Goals 0-0 1-2			
Third-Down Conversions 2-9 8-14 Fourth-Down Conversions 3-3 1-1 Red-Zone Scores-Chances 4-4 3-4 Touchdowns 4-4 2-4 Field goals 0-4 1-4 Sacks By: Number-Yards 1-7 1-8 PAT Kicks 6-6 2-2 2Pts Conversions 0-0 0-2 Field Goals 0-0 1-2		0-0-0	
Fourth-Down Conversions 3-3 1-1 Red-Zone Scores-Chances 4-4 3-4 Touchdowns 4-4 2-4 Field goals 0-4 1-4 Sacks By: Number-Yards 1-7 1-8 PAT Kicks 6-6 2-2 2Pts Conversions 0-0 0-2 Field Goals 0-0 1-2			
Red-Zone Scores-Chances 4-4 3-4 Touchdowns 4-4 2-4 Field goals 0-4 1-4 Sacks By: Number-Yards 1-7 1-8 PAT Kicks 6-6 2-2 2Pts Conversions 0-0 0-2 Field Goals 0-0 1-2		2-9	8-14
Touchdowns 4-4 2-4 Field goals 0-4 1-4 Sacks By: Number-Yards 1-7 1-8 PAT Kicks 6-6 2-2 2Pts Conversions 0-0 0-2 Field Goals 0-0 1-2	Fourth-Down Conversions	3-3	1-1
Field goals 0-4 1-4 Sacks By: Number-Yards 1-7 1-8 PAT Kicks 6-6 2-2 2Pts Conversions 0-0 0-2 Field Goals 0-0 1-2	Red-Zone Scores-Chances	4-4	
Sacks By: Number-Yards 1-7 1-8 PAT Kicks 6-6 2-2 2Pts Conversions 0-0 0-2 Field Goals 0-0 1-2	Touchdowns	4-4	2-4
PAT Kicks 6-6 2-2 2Pts Conversions 0-0 0-2 Field Goals 0-0 1-2	Field goals	0-4	1-4
2Pts Conversions 0-0 0-2 Field Goals 0-0 1-2	Sacks By: Number-Yards	1-7	1-8
Field Goals 0-0 1-2	PAT Kicks	6-6	2-2
	2Pts Conversions	0-0	0-2
	Field Goals	0-0	1-2
	Points off Turnover	0	0

GAME NOTES

- WKU's team captains. for the game were linebacker Kylan Guidry, tight end River Helms, and defensive back T.J. Springer.
- There was a reported attendance of 16,036.
- The game lasted 3:23 with a kickoff time of 6:33 p.m. CT.
- WKU dropped to 0-4 all-time against Liberty and 4-4 (2-2 CUSA) on the season.
- WKU wore black pants, black jerseys, and black helmets for the first time this season with special Big Red decals that consisted of the mascot in the position of seven different position groups.
- The game was the first of the season where the Hilltoppers did not force a single turnover. Up to this point, WKU had forced at least two turnovers in every game this season.
- After only scoring 10 points through three quarters, WKU scored three fourth quarter touchdowns – the most points they have scored in the final 15 minutes of the season.
- Quarterback Austin Reed finished the night completing 30-of-44 passes for 365 yards, four touchdowns and one interception.
- Tight end River Helms set a new career-high for receiving yards in a game for the secondstraight game, catching three passes for 76 yards and one touchdown.
- Wide receiver Malachi Corley caught his 24th and 25th touchdown receptions of his career. That marks for the third most in program history behind Taywan Taylor (41) and Nicholas Norris (26). Corley also moves into third all-time in program history in receiving yards. He passes Lucky Jackson (2,634) and is up to 2,696.
- Running back Elijah Young posted his best statistical game of the season with 119 all-purpose yards and one touchdown on 12 touches.
- Linebacker Sebastian Benjamin recorded WKU's only sack of the night at the beginning of the second quarter. Benjamin finished the night with a team-leading eight tackles.

	SCORING SUMMARY							
Team	Q	Time	Scoring Play	PI-Yds	ТОР	Score		
WKU	1	8:55	Corley 2-yard pass from Reed (Carneiro kick)	13-75	6:05	0-7		
Liberty	1	6:14	Salter 20-yard rush (Brown kick)	7-75	2:41	7-7		
WKU	2	12:39	Carneiro 26-yard field goal	9-55	2:52	7-10		
Liberty	2	8:32	Daniels 47-yard pass from Salter (Brown kick)	8-75	4:07	14-10		
Liberty	3	7:51	Venn 9-yard pass from Salter (Brown kick)	9-83	4:15	21-10		
Liberty	4	14:21	Cooley 2-yard rush (Brown kick)	10-80	5:02	28-10		
WKU	4	11:24	Young 43-yard pass from Reed (Conversion failed)	8-75	2:57	28-16		
Liberty	4	8:40	Bedgood 6-yard rush (Brown kick)	6-75	2:44	35-16		
WKU	4	8:32	Helms 63-yard pass from Reed (Conversion failed)	1-63	0:09	35-22		
Liberty	4	4:18	Sibley 27-yard pass from Salter (Brown kick)	9-75	4:14	42-22		
WKU	4	2:13	Corley 21-yard pass from Reed (Carneiro kick)	6-78	2:00	42-29		

STAT LEADERS

WKU

PASSING	C-A-I	Yds	TD	Long	Sack
Reed	30-44-1	365	4	63	1
RUSHING	Att.	Yds	TD	Long	Avg.
Young	8	45	0	12	5.6
Stepp	4	29	0	14	7.2
Ervin-Poindexter	6	23	0	12	3.8
RECEIVING	No.	Yds	TD	Long	
D. Smith	8	79	0	19	
Corley	6	62	2	26	
Young	4	74	1	43	
Helms	3	76	1	63	

Liberty

Liberty					
PASSING	C-A-I	Yds	TD	Long	Sack
Salter	10-15-0	169	3	47	1
RUSHING	Att.	Yds	TD	Long	Avg.
Salter	13	117	1	34	9.0
Cooley	17	76	1	12	4.5
Bedgood	9	68	1	17	7.6
Lucas	11	53	0	13	4.8
RECEIVING	No.	Yds	TD	Long	
Daniels	3	67	1	47	
Bedgood	3	43	0	18	
Sibley	1	27	1	27	





Field Goals

Sacks: Total - Yards

Field Goals: Total - Made

PAT: Total - Made

WKU UTEP

0	0	14	7	21
0	3	0	10	13

Nov. 4, 2023 • Sun Bowl Stadium • El Paso, Texas • 11,111

GAME BREA	KDOWN	
	WKU	UTEP
FIRST DOWNS	11	19
Rushing	5	11
Passing	6	7
Penalty	0	1
NET YARDS RUSHING	178	154
Attempts	32	40
Avg. Per Rush	5.6	3.9
Rushing TDs	2	0
Yards Gained	188	174
Yds. Lost	10	20
NET YARDS Passing	102	214
Comp Att Int.	11-20-1	14-24-1
Avg. / Att.	5.1	8.9
Avg. / Comp.	9.3	15.3
TDs	1	1
TOTAL OFFENSE YARDS	280	368
Plays	52	64
Avg. / Play	5.4	5.8
Fumbles - Lost	0-0	0-0
Penalties - Yards	4-33	6-35
PUNTS-YARDS	5-206	4-169
Avg. / Punt	41.2	42.2
Net / Punt	39.8	42.3
Inside 20	1	2
50+ Yards	1	0
Touchbacks	0	0
Fair Catch	0	3
KICKOFFS-YARDS	4-260	3-195
Avg. Yards / Kickoff	65.0	65.0
Net Yards / Kickoff	45.0	45.0
Touchbacks	4	3
Fair Catch	0	0
RETURNS		
Punt: Total - Yards - TDs	0-0-0	1-7-0
Punt: Avg. / Return	NaN	7.0
Kickoff: Total - Yards - TDs	0-0-0	0-0-0
Kickoff: Avg. / Return	NaN	NaN
INT: Total - Yards - TDs	1-0-0	1-10-0
Fumble: Total - Yards - TDs	0-0-0	0-0-0
Possession Time	26:50	33:10
3rd Down Conversions	4 of 11	3 of 13
4th Down Conversions	2 of 2	2 of 4
Red-Zone Scores-Chances	2-2	2-3
Touchdowns	2-2	0-3

0-2

3-3

0-0

3-1<u>5</u>

2-3

1-5

1-1

2-2

GAME NOTES

- WKU's team captains for the game were linebacker Sebastian Benjamin, wide receiver KD Hutchinson, and offensive lineman Wes Dorsey.
- WKU won the toss and elected to receive the opening kick.
- There was a reported attendance of 11,111.
- The game lasted 2:55 with a kickoff time of 8:02 p.m. CT.
- WKU improved to 4-0 all-time against UTEP and 5-4 (3-2 CUSA) on the season.
- WKU wore red pants, white jerseys, and black helmets for the first time this season with special "Tops" script decal.
- The Tops were shut out in the first half for the first time since November 7, 2020, when WKU lost to Florida Atlantic, 10-6.
- Running back Elijah Young set career highs for rushing yardage and rushing touchdowns, finishing the night with 12 carries, 139 yards, and two touchdowns.
- Malachi Corley scored his eighth touchdown of the season on a double reverse inside the 5-yard line. He finished the night with four receptions, 10 yards, and one touchdown. He is now tied for second all-time with Nicholas Norris in touchdown receptions in program history with 26.
- Defensive back Davion Williams notched the only turnover of the night for the Tops with his first interception of the year in the third quarter.
- After not recording a sack in the first half, WKU totaled three in the second half. Sebastian Benjamin led the way with 1.5, Jayden Loving had 1.0, and Kendrick Simpkins added 0.5.

SCORING SUMMARY							
Q	Time	Scoring Play	PI-Yds	TOP	Score		
2	6:29	Flabiano 22-yard field goal	12-59	8:18	0-3		
3	10:49	Young 64 yard rush (Carneiro kick)	2-66	0:44	7-3		
3	0:14	Corley 3-yard pass from Reed (Carneiro kick)	16-54	8:46	14-3		
4	14:15	Akharaiyi 62-yard pass from McConnell (Flabiano kick)	3-75	0:59	14-10		
4	9:34	Young 1-yard rush (Carneiro kick)	8-75	4:41	21-10		
4	0:57	Flabiano 31-yard field goal	10-53	3:36	21-13		
	2 3 3 4 4	2 6:29 3 10:49 3 0:14 4 14:15 4 9:34	Q Time Scoring Play 2 6:29 Flabiano 22-yard field goal 3 10:49 Young 64 yard rush (Carneiro kick) 3 0:14 Corley 3-yard pass from Reed (Carneiro kick) 4 14:15 Akharaiyi 62-yard pass from McConnell (Flabiano kick) 4 9:34 Young 1-yard rush (Carneiro kick)	Q Time Scoring Play Pl-Vds 2 6:29 Flabiano 22-yard field goal 12-59 3 10:49 Young 64 yard rush (Carneiro kick) 2-66 3 0:14 Corley 3-yard pass from Reed (Carneiro kick) 6-54 4 14:15 Akharaiyi 62-yard pass from McConnell (Flabianokick) 3-75 4 9:34 Young 1-yard rush (Carneiro kick) 8-75	Q Time Scoring Play Pl-Yds TOP 2 6:29 Flabiano 22-yard field goal 12-59 8:18 3 10:49 Young 64 yard rush (Carneiro kick) 2-66 0:44 3 0:14 Corley 3-yard pass from Reed (Carneiro kick) 6:59 8:75 0:59 4 19:34 Young 1-yard rush (Carneiro kick) 8:75 4:41		

	STA	T LEA	DERS		
WKU					
PASSING	C-A-I	Yds	TD	Long	Sack
Reed	11-20-1	102	1	27	1
RUSHING	Att.	Yds	TD	Long	Avg.
Young	12	139	2	64	11.6
Ervin-Poindexter	6	27	0	10	4.5
Sanders	4	10	0	4	2.5
RECEIVING	No.	Yds	TD	Long	
Corley	4	10	1	5	
D. Smith	3	23	0	14	
Sanders	2	36	0	19	
Holiday	2	33	0	27	
UTEP					
PASSING	C-A-I	Yds	TD	Long	Sack
McConnell	14-24-1	214	1	62	3
RUSHING	Att.	Yds	TD	Long	Avg.
Burgess	15	86	0	17	5.7
Hankins	16	67	0	14	4.2
RECEIVING	No.	Yds	TD	Long	
Akharaiyi	5	141	1	62	
Ballard	4	30	0	29	
Vinson	1	29	0	29	





NMSU WKU 3 14 7 14 38 14 7 0 8 29

Nov. 11, 2023 • Houchens-Smith Stadium • Bowling Green, Ky. • 16,319

GAME BREAKDOWN (

GAME BREA	KDOWN	
	NMSU	WKU
FIRST DOWNS	21	26
Rushing	11	11
Passing	10	11
Penalty	0	4
NET YARDS RUSHING	206	167
Attempts	36	31
Avg. Per Rush	5.7	5.4
Rushing TDs	2	1
Yards Gained	245	170
Yds. Lost	39	3
NET YARDS Passing	141	270
Comp Att Int.	14-24-0	20-36-1
Avg. / Att.	5.9	7.5
Avg. / Comp.	10.1	13.5
TDs	2	3
TOTAL OFFENSE YARDS	347	437
Plays	60	67
Avg. / Play	5.8	6.5
Fumbles - Lost	1-0	1-0
Penalties - Yards	7-65	2-15
PUNTS-YARDS	3-122	3-90
Avg. / Punt	40.7	30
Net / Punt	40.7	29.7
Inside 20	1	0
50+ Yards	0	0
Touchbacks	0	0
Fair Catch	1	0
KICKOFFS-YARDS	7-421	3-188
Avg. Yards / Kickoff	60.1	62.7
Net Yards / Kickoff	42.7	43.3
Touchbacks	1	2
Fair Catch	19	0
RETURNS		
Punt: Total - Yards - TDs	1-1-0	0-0-0
Punt: Avg. / Return	1.0	NaN
Kickoff: Total - Yards - TDs	1-18-0	5-102-0
Kickoff: Avg. / Return	18.0	20.4
INT: Total - Yards - TDs	1-57-1	0-0-0
Fumble: Total - Yards - TDs	0-0-0	0-0-0
Possession Time	31:27	23:30
3rd Down Conversions	5 of 11	5 of 12
4th Down Conversions	2 of 2	2 of 2
Red-Zone Scores-Chances	4-4	3-4
Touchdowns	4-4	3-4
Field Goals	0-4	0-4
Sacks: Total - Yards	0-0	0-0
PAT: Total - Made	5-5	3-3
Field Goals: Total - Made	1-1	0-2

GAME NOTES

- WKU's team captains for the game were running back Markese Stepp, defensive back Kendrick Simpkins, and linebacker Rashion Hodge.
- New Mexico State won the toss and elected to defer its choice to the second half. WKU received the opening kick.
- There was a reported attendance of 16,319.
- The game lasted 3:10 with a kickoff time of 2:32 p.m. CT.
- WKU dropped to 0-1 all-time against New Mexico State and 5-5 (3-3 CUSA) on the season.
- WKU wore white pants, red jerseys, and white helmets for the first time this season with the throwback stacked "WKU" logo in spirit of homecoming weekend.
- Wide receiver Malachi Corley took sole possession of second place on the program's all-time touchdown receptions list with his ninth receiving touchdown of the season and 27th of his career. He passes Nicholas Norris (26) and sits 14 shy of the all-time leader, Taywan Taylor (41).
- Running back Elijah Young continued his stellar play, finishing with 164 all-purposes yards and one touchdown. The junior totaled 80 yards rushing on 14 carries along with 84 yards receiving on three receptions. His 72-yard touchdown on the third play from scrimmage marks the longest play of the season for WKU.
- Quarterback Austin Reed finished the day completing 20-of-36 passes for 270 yards, three touchdowns through the air and one on the ground with one interception.
- Wide receiver Craig Burt Jr. found the endzone for the first time this season with a spectacular onehanded grab right before half. He finished the afternoon with three catches for 13 yards and one score.
- The Hilltoppers failed to force a turnover for just the second time this season – the other game coming against Liberty.
- WKU also failed to sack the quarterback for the first time this year. Up to this point, the Tops had recorded at least one sack in every game.

SCORING SUMMARY

Team	Q	Time	Scoring Play	PI-Yds	TOP	Score
WKU	1	13:51	Young 72-yard pass from Reed (Carneiro kick)	3-75	1:09	7-0
WKU	1	7:27	Reed 13-yard rush (Carneiro kick)	10-73	5:11	14-0
NMSU	1	3:49	Albertson 40-yard field goal	6-52	3:38	14-3
NMSU	2	14:55	Brady 10-yard rush (Albertson kick)	7-45	3:00	14-10
NMSU	2	6:19	Hudson 4-yard pass from Pavia (Albertson kick)	11-72	5:29	14-17
WKU	2	0:06	Burt 4-yard pass from Reed (Carneiro kick)	17-75	6:09	21-17
NMSU	3	3:41	Stowers 7-yard pass from Pavia (Albertson kick)	10-80	5:58	21-24
NMSU	4	4:14	Stowers 7-yard rush (Albertson kick)	11-65	7:14	21-31
NMSU	4	2:57	Early 57-yard interception return (Albertson kick			21-38
WKU	4	1:30	Corley 15-yard pass from Reed (Corley reception)	7-71	1:21	29-38

STAT LEADERS

WKU

PASSING	C-A-I	Yds	TD	Long	Sack
Reed	20-36-1	270	3	72	0
RUSHING	Att.	Yds	TD	Long	Avg.
Young	14	80	0	18	5.7
Stepp	8	34	0	10	4.2
D. Smith	1	25	0	25	25.0
Reed	3	17	1	13	5.7
RECEIVING	No.	Yds	TD	Long	
Corley	6	78	1	34	
Young	3	84	1	72	
Burt	3	13	1	5	
ı					

New Mexico State

PASSING	C-A-I	Yds	TD	Long	Sack
Pavia	14-24-0	141	2	20	0
RUSHING	Att.	Yds	TD	Long	Avg.
Thomas	7	85	0	40	12.1
Jones	7	50	0	17	7.1
Pavia	9	44	0	12	4.9
Young	2	19	0	10	9.5
Stowers	4	16	1	7	4.0
Brady	1	10	1	10	10.0
RECEIVING	No.	Yds	TD	Long	
Brady	3	31	0	13	
Hudson	3	23	1	10	
Stowers	1	7	1	7	



GAME RECAPS

0:04

23-21

23-28



SHSU WKU

0	16	7	0	23
7	14	0	7	28

Nov. 18, 2023 • Houchens-Smith Stadium • Bowling Green, Ky. • 11,041

ď	
W	
Λ	
B	
R	
3	
Δ	
K	
D	
0	
V	
M	
Γ	
l	

	NO OTT	
	SHSU	WKU
FIRST DOWNS	18	21
Rushing	3	7
Passing	13	13
Penalty	2	1
NET YARDS RUSHING	86	73
Attempts	31	31
Avg. Per Rush	2.8	2.4
Rushing TDs	2	1
Yards Gained	106	98
Yds. Lost	20	25
NET YARDS Passing	271	392
Comp Att Int.	25-45-2	28-41-4
Avg. / Att.	6.0	9.6
Avg. / Comp.	10.8	14.0
TDs	1	3
TOTAL OFFENSE YARDS	357	465
Plavs	76	72
Avg. / Play	4.7	6.5
Fumbles - Lost	1-1	2-1
Penalties - Yards	5-50	5-45
PUNTS-YARDS	8-334	3-137
Avg. / Punt	41.8	45.7
Net / Punt	39.1	37.3
Inside 20	3	2
50+ Yards	0	2
Touchbacks	0	0
Fair Catch	3	0
KICKOFFS-YARDS	4-236	5-315
Avg. Yards / Kickoff	4-230 59.0	63.0
Net Yards / Kickoff	31.8	44.4
Touchbacks	1	2
Fair Catch	0	0
RETURNS	U	0
Punt: Total - Yards - TDs	1-25-0	4-21-0
Punt: Avg. / Return	25.0	5.3
Kickoff: Total - Yards - TDs	3-53-0	
Kickoff: Avg. / Return	17.7	3-89-0 29.7
INT: Total - Yards - TDs	4-46-0	2-0-0
Fumble: Total - Yards - TDs	0-0-0	1-2-0
Possession Time	29:43	30:17
3rd Down Conversions	4 of 16	9 of 17
4th Down Conversions	3 of 4	0 of 2
Red-Zone Scores-Chances	2-4	1-1
Touchdowns	2-4	1-1
Field Goals	0-4	0-1
Sacks: Total - Yards	1-6	2-16
PAT: Total - Made	2-3	4-4
Field Goals: Total - Made	1-1	0-0

GAME NOTES

- WKU's team captains for the game were kicker Cory Munson, defensive lineman Kenyonte Davis, and wide receiver Craig Burt Jr.
- Sam Houston won the toss and elected to defer to the second half. WKU received the opening kick.
- There was a reported attendance of 11.041.
- The game lasted 3:32 with a kickoff time of 2:32 p.m. CT.
- WKU improved to 1-1 all-time against Sam Houston and 6-5 (4-3 CUSA) on the season.
- The Hilltoppers will be going to its 10th bowl game in the last 12 seasons and for the fifth time in five years under Tyson Helton.
- · WKU wore red pants, black jerseys, and black helmets for the first time in program history, with the "Tops" script logo as the decal.
- The game marked the first time since the 2022 New Orleans Bowl that the Hilltoppers have had multiple 100-yard receivers in the same game.
- Malachi Corley finished with 10 receptions for 171 yards and one touchdown while Dalvin Smith totaled seven receptions for 125 vards and one touchdown.
- · Corley inched closer to the top spot in program history for career receptions. He has 249 receptions, just four away from tying former Hilltopper wide receiver Taywan Taylor for first with 253.
- · Smith recorded his second 100yard receiving game in his career, finishing with seven receptions for 125 yards and a score. The last time he did it was in the 2022 New Orleans Bowl when he totaled four receptions for 125 yards and one touchdown receiving while also throwing the only touchdown of his career – a 25-yard pass to Jaylen Hall.
- Wide Receiver Craig Burt Jr. caught a career-high six passes on the day to go along with 54 receiving yards - the second-most of his career and his second touchdown of the season.
- The Hilltopper defense forced three turnovers on the night. The Tops have now forced at least one turnover in nine of their 11 games this season and at least two turnovers in eight of their 11 games.

SCORING SUMMARY Scoring Play D. Smith 45-yard pass from Reed (Carneiro kick) 4-57 Chaemaker (Sessums kick) 7-90 WKU 9:32 2:09 0-7 SHSU 14:31 Smith 42-yard pass from Shoemaker (Sessums kick) 2.02 7-7 SHSU Murdaugh 1-yard run (Sessums kick) Stepp 3-yard run (Carneiro kick) 9:21 10-48 4:00 3:04 13-14 WKII 0.49 Burt 26-yard pass from Reed (Carneiro kick) 7-75 1.18 13-21 Sessums 53-yard field goal SHSU 0:00 6-40 0:49 16-21 Gentry 7-yard run (Sessums kick)

STAT LEADERS

Corley 75-yard pass from Reed (Carneiro kick)

WKU

SHSU

WKU

12:13

PASSING	C-A-I	Yds	TD	Long	Sack
Reed	28-41-4	392	3	75	1
RUSHING	Att.	Yds	TD	Long	Avg.
Young	15	55	0	13	3.7
Ervin-Poindexter	6	16	0	8	2.7
Stepp	4	8	1	5	2.0
RECEIVING	No.	Yds	TD	Long	
Corley	10	171	1	75	
D. Smith	7	125	1	45	
Burt	6	54	1	26	

Sam Housto	<u>n</u>				
PASSING	C-A-I	Yds	TD	Long	Sack
Shoemaker	25-45-2	271	1	42	2
RUSHING	Att.	Yds	TD	Long	Avg.
Gentry	15	41	1	8	2.7
Shoemaker	10	34	0	14	3.4
Smith	2	7	0	5	3.5
Murdaugh	3	4	1	2	1.3
RECEIVING	No.	Yds	TD	Long	
Smith	10	115	1	42	
Gentry	4	68	0	31	
Sherrard	2	25	0	15	
1					



GAME RECAPS



WKU FIU

21	13	7	0	41
0	7	7	14	28

Nov. 25, 2023 • FIU Stadium • Miami, Fla. • 12,724

GAME BREAKDOWN

	WKU	FIU
FIRST DOWNS	21	16
Rushing	2	5
Passing	18	10
Penalty	1	1
NET YARDS RUSHING	74	52
Attempts	32	21
Avg. Per Rush	2.3	2.5
Rushing TDs	0	0
Yards Gained	96	66
Yds. Lost	22	14
NET YARDS Passing	333	249
Comp Att Int.	31-41-0	27-49-2
Avg. / Att.	8.1	5.1
Avg. / Comp.	10.7	9.2
TDs	5	3
TOTAL OFFENSE YARDS	407	301
Plays	73	70
Avg. / Play	5.6	4.3
Fumbles - Lost	2-1	1-1
Penalties - Yards	4-36	3-14
PUNTS-YARDS	4-173	5-198
Avg. / Punt	43.2	39.6
Net / Punt	41.0	36.8
Inside 20	1	1
50+ Yards	1	0
Touchbacks	0	0
Fair Catch	1	3
KICKOFFS-YARDS	7-455	4-232
Avg. Yards / Kickoff	65.0	58.0
Net Yards / Kickoff	45.6	43.0
Touchbacks	6	3
Fair Catch	0	0
RETURNS		
Punt: Total - Yards - TDs	2-14-0	3-9-0
Punt: Avg. / Return	7.0	3.0
Kickoff: Total - Yards - TDs	1-0-0	1-16-0
Kickoff: Avg. / Return	0.0	16.0
INT: Total - Yards - TDs	2-18-0	0-0-0
Fumble: Total - Yards - TDs	1-16-1	1-84-1
Possession Time 34:02 25:58		
3rd Down Conversions	9 of 16	8 of 17
4th Down Conversions	2 of 3	2 of 3
Red-Zone Scores-Chances	2-2	3-3
Touchdowns	2-2	3-3
Field Goals	0-2	0-3
Sacks: Total - Yards	1-14	2-13
PAT: Total - Made	5-6	4-4
Field Goals: Total - Made	0-0	0-0

GAME NOTES

- WKU's team captains for the game were kicker Lucas Carneiro, defensive lineman Hosea Wheeler, and offensive lineman Marshall Jackson.
- FIU won the toss and elected to defer its choice to the second half.
 WKU received the opening kick.
- There was a reported attendance of 12,724
- The game lasted 3:02 with a kickoff time of 2:02 p.m. CT.
- WKU gets its fifth straight win over FIU and improves to 11-6 all-time against the Panthers. The Hilltoppers finish 7-5 (5-3 CUSA) in the regular season.
- The Hilltoppers will finish the 2023 season by going to their 10th bowl game in the last 12 seasons and for the fifth time in five years under Tyson Helton.
- WKU wore black pants, white jerseys, and chrome helmets with the WKU red towel logo as the decal.
- With six catches today, wide receiver Malachi Corley passes Taywan Taylor for the most receptions in WKU Football program history. As of today, Corley sits at 255 receptions for his career.
- Wide receiver Dalvin Smith recorded the second touchdown pass of his career with a trick play that saw Smith motion to the right and receive a lateral from quarterback Austin Reed and then throw a 32-yard touchdown pass to wide receiver Craig Burt Jr. late in the first half.
- Quarterback Austin Reed finished the day completing 26-of-35 passes for 280 yards and four touchdowns to four different receivers with no interceptions.
- Wide receivers Malachi Corley, Jimmy Holiday, Easton Messer, Craig Burt Jr., and KD Hutchinson all caught touchdown passes – the first time the Hilltoppers have done that all season.
- The Hilltopper defense forced three turnovers on the night. The Tops have now forced at least one turnover in 10 of their 12 games this season and at least two turnovers in nine of their 12 games.
- Defensive back Upton Stout recovered a fumble and returned it for his second touchdown of the season.

	SCORING SUMMARY					
Team	Q	Time	Scoring Play	PI-Yds	тор	Score
WKU	1	9:54	Corley 2-yard pass from Reed (Carneiro kick)	13-75	5:06	7-0
WKU	1	0:57	Holiday 39-yard pass from Reed (Carneiro kick)	8-73	2:52	14-0
WKU	1	0:00	Stout 16-yard fumble recovery (Carneiro kick)			21-0
FIU	2	10:28	Beers 3-yard pass from Jenkins (Matias kick)	9-75	4:32	21-7
WKU	2	6:58	Messer 16-yard pass from Reed (Carneiro kick)	9-75	3:30	28-8
WKU	2	3:05	Curt 32-yard pass from D. Smith (Carneiro kick missed)	1-32	0:08	34-7
FIU	3	9:27	Rivers 5-yard pass from Jenkins (Matias kick)	10-75	5:33	34-14
WKU	3	0:05	Hutchinson 45-yard pass from Reed (Carneiro kick)	6-67	3:06	41-14
FIU	4	8:46	Cole 84-yard fumble recovery (Matias kick)	_	_	41-21
FIU	4	0:55	Rivers 19-yard pass from Jenkins (Matias kick)	15-87	3:05	41-28

STAT LEADERS

WKU

PASSING	C-A-I	Yds	TD	Long	Sack
Reed	26-35-0	280	4	45	1
Helton	3-3-0	17	0	7	1
Veltkamp	1-2-0	4	0	4	0
D. Smith	1-1-0	32	1	32	0
RUSHING	Att.	Yds	TD	Long	Avg.
Stepp	7	32	0	12	4.6
Veltkamp	4	23	0	15	5.8
Ervin-Poindexter	5	18	0	7	3.6
Young	8	16	0	4	2.0
RECEIVING	No.	Yds	TD	Long	
Corley	6	52	1	18	
Messer	4	38	1	16	
D. Smith	4	38	0	16	
Young	4	13	0	13	
Ervin-Poindexter	3	13	0	12	
Holiday	2	45	1	39	
Burt	2	42	1	32	
Helms	2	34	0	24	
Hutchinson	1	45	1	45	
FIU					

FIU					
PASSING	C-A-I	Yds	TD	Long	Sack
Jenkins	27-49-2	249	3	29	1
RUSHING	Att.	Yds	TD	Long	Avg.
Lawrence	7	20	0	5	2.9
Jenkins	9	16	0	7	1.8
Owens	4	13	0	7	3.2
RECEIVING	No.	Yds	TD	Long	
Mitchell	8	116	0	29	
Bracey	7	69	0	23	
Rivers	5	56	2	27	
Beers	3	13	1	5	
Patterson	2	16	0	11	



Last **Time**

WKU TEAM

Scored 70+ points:	(73) vs. FIU (0), 9/24/22
Scored 60-69 points:	(60) at Marshall (6), 11/26/16
Scored 50-59 points:	(52) vs. Houston Christian (22), 9/9/23
Scored 40-49 points:	(41) at FIU (28), 11/25/23
Won as a ranked team:	(No. 25) vs. South Florida, 12/21/15
Defeated a ranked opponent:	at No. 19 Marshall, 11/28/14
Shut out an opponent:	(73-0) vs. FIU, 9/24/22
Had consecutive shutouts:	(22-0) vs. Southern Illinois, 11/18/00
Did not allow a touchdown:	(27-0) vs. Florida A&M, 11/25/00 (73-0) vs. FIU 9/24/22
Was shut out:	(0-35) at Alabama, 9/8/12
600+ yards of total offense:	(688) vs. FIU, 9/24/22
500-599 yards total offense:	(571) at FAU, 11/26/22
400-499 yards total offense:	(407) at FIU, 11/25/23
90+ total plays:	(91) at Michigan State, 10/2/21
80-89 total plays:	(80) vs. Middle Tennessee, 9/28/23
30+ first downs:	(30), vs. South Alabama, 12/21/22
500+ yards rushing:	(551) vs. Tennessee-Martin, 9/9/00
400-499 yards rushing:	(451) vs. West Virginia Tech, 9/1/05
300-399 yards rushing:	(383) vs Army, 11/15/14
60+ rushing attempts:	(64) vs. Troy, 11/26/11
50-59 rushing attempts:	(51) vs. Army, 10/12/19
5 rushing touchdowns:	vs. FIU, 11/5/16
4 rushing touchdowns:	vs. Memphis, 12/20/16
500+ yards passing	(522) vs. South Alabama, 12/21/22
400-499 yards passing	(410) at FAU, 11/26/22
300-399 yards passing:	(333), at FIU 11/25/23
250-299 yards passing:	(270) vs. New Mexico State, 11/11/23
60+ pass attempts:	(60) at UTSA, 12/3/21
50-59 pass attempts:	(52) vs. Middle Tennessee, 9/28/23
40+ pass completions:	(42) vs. Florida Atlantic, 11/20/21
30-39 pass completions:	(30), vs. Liberty, 10/24/23
6 touchdown passes:	at Charlotte (7), 11/5/22
5 touchdown passes:	(5) at FIU, 11/25/23
5 fumbles:	at Troy, 10/11/12 (2 lost)
No turnovers:	vs. Houston Christian, 9/9/23
5+ turnovers:	(5) vs. Sam Houston, 11/18/23
100-yard rusher and 100-yard recei	ver: at FAU, 11/26/22 oindexter - 109; REC: Malachi Corley - 127)
Two 100-yard rushers:	at Marshall, 11/26/16
iwo 100-yara rushers.	(Anthony Wales - 110; Quinton Baker - 104)
Three 100-yard rushers:	vs. Southern Illinois, 11/7/98
(Jammie Kyle - 113; Donte	Pimpleton - 111; DeWayne Gallishaw - 108)
Two 100-yard receivers:	vs. Sam Houston 11/18/23 (Malachi Corley - 171, D. Smith – 125)
Three 100-yard receivers:	vs. Middle Tennessee, 11/17/17
	109, Kylen Towner - 105, Nacarius Fant - 101)
Returned a kickoff for TD:	at Marshall, 11/27/21 (C. Burt. Jr 43 yds)
Returned the opening KO for TD:	at Marshall, 11/26/16 (K. Towner - 93 yds)
Returned a punt for TD:	vs. Rice, 11/12/22 (J. Hall - 46 yds)
Returned an interception for TD: vs	s. Houston Christian, 9/9/23 (U. Stout – 53 yds)
Returned a fumble for a TD:	at FIU, 11/25/23 (U. Stout - 16 yds)
Returned a blocked punt for TD:	at LA Tech, 10/6/16 (K. Towner - 6 yds)
Returned a blocked FG for TD:	vs. Morgan St., 9/21/13 (J. Dowling - 70 yds)
Returned a blocked XP for a score:	at Marshall, 11/26/16 (Joe Brown)
Had 2 defensive touchdowns:	vs. FIU, 11/21/20
	Fumble Return (R. Cray - 24 yds);
Rlocked a punt	Interception Return (E. Brown - 22 yds)
Blocked a punt:	at LA Tech, 10/6/16 (Shaquille Johnson)
Blocked 2 punts: vs. M	<u> 1iddle Tennessee, 11/20/10 (Bar'ee Boyd - 2)</u>

Blocked a field goal:	at Louisiana Tech,	10/5/23 (Anthony Johnson Jr.
Blocked a PAT:	vs. North	Texas, 10/29/22 (JaQues Evans)
Missed a PAT:	at	: Marshall, 11/11/17 (Ryan Nuss)
Had a punt blocked:	vs. CMU, 12/26	/12 (Blocked by A. Cunningham)
Had a field goal blocked:	at Indiana, 1	1/17/21 (Blocked by J. Williams)
Had a PAT Blocked:	at Old Domini	on, 10/16/21 (Blocked by Team)
Held an opponent to less t	han 10 first downs:	(9) vs. Charlotte, 10/14/17
Intercepted 5 passes		at Hawaii, 9/3/22
Intercepted 4 passes:		vs. Rice, 11/12/22
Intercepted 3 passes:		vs. Florida Atlantic, 11/20/21
Held an opponent to less t	han 300 yards:	(291) at MTSU, 10/15/22
Held an opponent to less t	han 200 yards:	(185) vs. FIU, 9/24/22
Held an opponent to less t	than 100 yards: (1	5) vs. West Virginia Tech, 9/8/07
Scored a safety:		vs. Rice, 9/1/16 (<i>Team</i>)
Scored a 2-point conv.:	vs. New Mexico State, 1	11/11/23 (Corley pass from Reed)

A HILLTOPPER PLAYER...

Had 400+ yards total offense in a game:

(522) Austin Reed vs. South Alabama, 12/21/22 (497 pass, 25 rush) Scored 4+ TDs in a game: (5) Anthony Wales vs. LA Tech, 12/3/16 (4 rush, 1 rec) Scored 3 TDs in a game: Malachi Corley at LA Tech, 10//5/23 (3 receiving) Rushed 40+ times in a game: (43) Bobby Rainey, Troy, 11/26/11 Rushed 30-39 times in a game: (35) Anthony Wales vs. Memphis, 12/20/16 Rushed for 300+ yards in a game: (345) Leon Allen, Army, 11/15/14 Rushed for 200-299 yards in a game: (245) A. Wales vs. Memphis, 12/20/16 (139) Elijah Young at UTEP, 11/4/23 Rushed for 100-199 yards in a game: Rushed for 200+ yards in consecutive games: Anthony Wales, (209) vs. LA Tech, 12/3/16 and (245) vs. Memphis, 12/20/16 Rushed for 150-199 yards in consecutive games: **Anthony Wales** (158) at MT, 10/15/16 and (157) vs. Old Dominion, 10/22/16 Rushed for 100 yards in consecutive games: **Anthony Wales** (110) at Marshall 11/26, (209) vs. LA Tech 12/3, (245) vs. Memphis, 12/20/2016 Rushed for 4 TDs in a game: Anthony Wales vs. LA Tech, 12/3/16 Passed for 400+ yards in a game: (497) Austin Reed vs. South Alabama, 12/21/22 Passed for 300-399 yards in a game: (392) Austin Reed vs. Sam Houston, 11/18/23 Attempted 60+ passes in a game: (60) Bailey Zappe vs. UTSA, 10/9/21 Attempted 50-59 passes in a game: (52) Austin Reed vs. Middle Tennessee, 9/28/23 Attempted 40-49 passes in a game: (41) Austin Reed vs. Sam Houston, 11/18/23 Threw 6 TD passes in a game: Austin Reed at Charlotte, 11/5/22 Threw 5 TD passes in game: Austin Reed vs. FIU, 9/24/22 Had 200+ yards receiving in a game: (207) Malachi Corley at LA Tech, 10/5/23 Had 150+ yards receiving in a game:

(171) Malachi Corley vs. Sam Houston, 11/18/23

Kaleb Oliver at Hawaii, 9/3/22

Had 100-149 yards receiving in a game:

(125) Dalvin Smith vs. Sam Houston, 11/18/23 Caught 10+ passes in a game: (10) Malachi Corley vs. Sam Houston, 11/18/23 Caught 3 TD passes in a game: Malachi Corley at LA Tech, 10/5/23 Caught 2 TD passes in a game: Malachi Corley vs. Liberty, 10/24/23 (17) Brayden Narveson at Marshall 11/27/21 Scored 15+ points kicking: Kicked 5 field goals in a game: Matt Lange vs. Eastern Kentucky, 9/20/03 Kicked 4 field goals in a game: Brayden Narveson at Marshall, 11/27/21 Kicked a 50+ yard FG: (51) Brayden Narveson at FAU, 11/26/22 Had a 60-69 yard punt: (60) Tom Ellard at UTEP, 11/4/23 Had a 70+ yard punt: (74) Hendrix Brakefield vs. CMU, 12/26/12 Intercepted 3 passes in a game: Branden Leston at Marshall, 11/28/14 Intercepted 2 passes in a game:

Had a 60-69 yard rush:	(64) Elijah Young at UTEP, 11/4/23
Had a 70-79 yard rush:	(75) Anthony Wales vs. UAB, 10/4/14
Had an 80-89 yard rush:	(86) Noah Whittington at App State, 12/18/21
Had a 90+ yard rush:	(91) Lerron Moore vs. Southern Illinois, 11/1/03
Had a 70-79 yard pass:	(75) Austin Reed vs. Sam Houston, 11/18/23
Had an 80-89 yard pass:	(87) Mike White to Nicholas Norris vs. Rice, 9/1/16
Had a 90+ yard pass:	(93) Mike White to Lucky Jackson vs. MT, 11/17/17



Key Players - QUARTERBACKS (SCAN/CLICK OR CODES FOR FULL BIOS)



16 **Austin Reed**

Pos.: QB Height: 6-2 Weight: 220 Class: R-Sr.

Home: St. Augustine, Fla. HS: St. Augustine HS Previous: West Florida



12 <u>Turner Helton</u>

Pos.: QB Height: 6-2 Weight: 180 Class: R-Fr.

Home: Palos Verdes Estates, Calif.

HS: Palos Verdes HS

Previous: N/A



10 **Caden Veltkamp**

Pos.: OB Height: 6-6 Weight: 235 Class: R-Fr.

Home: Bowling Green, Ky. HS: South Warren HS

Previous: N/A



13 Bronson Barron

Pos.: QB Height: 6-3 Weight: 215 Class: Jr.

Home: American Fork, Utah HS: American Fork HS Previous: Weber State





Key Players - RUNNING BACKS





Davion Ervin-Poindexter

Pos.: RB Height: 5-11 Weight: 195 Class: R-Sr.

Home: Indianapolis, Ind. **HS: Brother Rice HS** Previous: Indiana



Elijah Young

Pos.: RB Height: 5-9 Weight: 190 Class: R-Jr.

Home: Knoxville, Tenn. HS: South Doyle HS Previous: Missouri



L.T. Sanders

Height: 5-8 Weight: 195 Class: So.

Home: Gardendale, Ala. HS: Gardendale HS

Previous: N/A



30 **Markese Stepp**

Height: 6-1 Weight: 225 Class: R-Sr.

Pos.: RB

Home: Indianapolis, Ind.

HS: Cathedral HS

Previous: Nebraska/USC







Key Players - WIDE RECEIVERS (SCAN/CLICK OR CODES FOR FULL BIOS)



6 <u>Jimmy Holiday</u>



Pos.: WR Height: 6-0 Weight: 205 Class: So.

Home: Flora, Miss. HS: Madison Central HS Previous: Tennessee



11 <u>Malachi Corley</u>



Home: Orange City, Fla. HS: Campbellsville HS

Previous: N/A



17 Dalvin Smith

Pos.: WR Height: 6-3 Weight: 188 Class: R-Jr.

Home: Glasgow, Ky. HS: Glasgow HS Previous: N/A



8 Easton Messer

Pos.: WR/KR Height: 5-9 Weight: 190 Class: R-Fr.

Home: Louisville, Ky.

HS: Christian Academy of Louisville

Previous: N/A

Pos.: WR/PR



15 <u>K.D. Hutchinson</u>

Height: 5-8 Weight: 180 Class: R-Fr.

> Home: Valley, Ala. HS: Harris County HS

Previous: N/A



19 <u>Craig Burt Jr.</u>

Pos.: WR Height: 6-4 Weight: 205 Class: R-Sr.

Home: Columbus, Ohio HS: Centennial HS

Previous: Hutchinson CC



Key Players - TIGHT ENDS (SCAN/CLICK OR CODES FOR FULL BIOS)



81 **Noah Meyers**

Pos.: TE Height: 6-5 Weight: 230 Class: Fr.

Home: Louisville, Ky.

HS: Trinity HS Previous: N/A



86 **Trevor Borland**

Pos.: TE Height: 6-3 Weight: 255 Class: Jr.

Home: Bolingbrook, Ill. HS: Bolingbrook HS

Previous: Buffalo



84 **Elvin Fofanah**

Height: 6-3 Weight: 240 Class: R-Jr.

Pos.: TE

Home: Bowling Green, Ky. HS: Bowling Green HS Previous: Lindsey Wilson



87 River Helms

Pos.: TE Height: 6-4 Weight: 242 Class: R-So.

Home: Lester, Ala.

HS: West Limestone HS

Previous: N/A





Key Players - OFFENSIVE LINE

(SCÁN/CLICK OR CODES FOR FULL BIOS)



50 Wesley Horton

Pos.: OL Height: 6-3 Weight: 303 Class: R-So.

Home: Atlanta, Ga. **HS: North Atlanta HS**

Previous: N/A



64 Vincent Murphy

Pos.: OL Height: 6-2 Weight: 309 Class: R-Jr.

Home: Fort Lauderdale, Fla. HS: St. Thomas Aquinas HS Previous: South Carolina



73 Wes Dorsey

Pos.: OL Height: 6-7 Weight: 315 Class: R-Jr.

Home: Knoxville, Tenn.

HS: Grace Christian Academy

Previous: N/A



53 Marshall Jackson

Pos.: OL Height: 6-6 Weight: 299 Class: R-So.

Home: Brandenburg, Ky. **HS: Meade County HS**

Previous: N/A



72 Colten Cable

Height: 6-4 Weight: 298 Class: R-So.

Home: Tulsa, Okla. HS: Union HS

Previous: Butler CC

Pos.: OL



78 Quantavious Leslie

Pos.: OL Height: 6-3 Weight: 318 Class: Jr.

Home: Rome, Ga. HS: Rome HS Previous: N/A





Key Players - **DEFENSIV** (SCAN/CLICK OR CODES FOR FULL BIOS)





Height: 6-0 Weight: 292 Class: Jr.

Home: Bowling Green, Ky. HS: Bowling Green HS

Previous: N/A



94 **Jayden Loving**

Pos.: DL Height: 6-3 Weight: 302 Class: R-So.

Home: Hamilton, Ala. **HS: Hamilton HS**

Previous: Bethune-Cookman



98 **Hosea Wheeler**

Pos.: DL Height: 6-3 Weight: 298 Class: R-So.

Home: Elk Grove, Calif.

HS: Frankllin HS

Previous: Sacramento City College



35 Dallas Walker

Pos.: DL Height: 6-4 Weight: 312 Class: R-So.

Home: Nashville, Tenn. HS: Smyrna HS

Previous: Texas A&M



95 **Deante McCray**

Height: 6-4 Weight: 268 Class: R-Fr.

Pos.: DL

Home: Jacksonville, Fla. HS: Sandalwood HS

Previous: N/A



99 **Kenyonte Davis**

Pos.: DL Height: 6-5 Weight: 301 Class: R-Sr.

Home: Columbia, Tenn. HS: Columbia Central HS

Previous: UT Martin



Key Players - **LINEBACKERS**

(SCÁN/CLICK OR CODES FOR FULL BIOS)



10 <u>Desmyn Baker</u>



Pos.: LB Height: 6-2 Weight: 233 Class: R-Jr.

Home: Clinton, Miss. HS: Clinton HS

Previous: Northwest Mississippi CC/Rice



20 **Bryson Washington**

Pos.: LB Height: 6-0 Weight: 238 Class: R-Sr.

Home: Louisville, Ky.

HS: Pleasure Ridge Park HS

Previous: N/A



31 <u>Anthony Brackenridge</u>

Pos.: LB Height: 6-2 Weight: 224 Class: So.

Home: Jacksonville, Fla. HS: Sandalwood HS

Previous: N/A



48 <u>Niko Cooper</u>

Pos.: LB Height: 6-5 Weight: 242 Class: R-Sr.

Home: Memphis, Tenn.

HS: Douglass HS

Previous: Hutchinson CC/Nebraska



15 <u>Aaron Key</u>

Pos.: LB Height: 6-2 Weight: 232 Class: R-So.

Home: Decatur, Ga. HS: Tucker HS Previous: N/A



23
Rashion Hodge

Pos.: LB Height: 6-2 Weight: 220 Class: Jr.

Home: Phoenix, Ariz.
HS: Mountain Pointe HS
Previous: Iowa Western CC



32 <u>Kylan Guidry</u>

Height: 6-4 Weight: 232 Class: R-Jr.

Pos.: LB

Home: Opelusas, La. HS: Northwest HS

Previous: Kilgore College



59 **Sebastian Benjamin**

Pos.: LB Height: 6-2 Weight: 240

Weight: 240 Class: R-Jr.

Home: Philadelphia, Pa.

HS: Northeast HS
Previous: Saint Francis



Key Players - CORNERBACKS

(SCAN/CLICK QR CODE FOR FULL BIOS)



Anthony Johnson Jr.

Pos.: DB Height: 5-10 Weight: 180 Class: Jr.

Home: Miami, Fla.

HS: Pace HS

Previous: West Florida



6 T.J. Springer

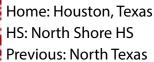
Pos.: DB Height: 6-1 Weight: 195 Class: R-Jr.

Home: Nashville, Tenn. **HS: Maplewood HS** Previous: N/A



Upton Stout

Pos.: DB Height: 5-9 Weight: 185 Class: R-So.





Rome Weber

Height: 5-11 Weight: 190 Class: R-Sr.

Pos.: DB

Home: San Bernadino, Calif.

HS: Cajon HS

Previous: Wyoming



14 **Davion Williams**

Height: 6-0 Weight: 180 Class: R-Sr.

Pos.: DB

Home: Belleville, Mich. HS: Belleville HS

Previous: Michigan State



27 **Nazir Ward**

Pos.: DB Height: 6-0 Weight: 170 Class: Fr.

Home: Miami, Fla.

HS: Miami Northwestern HS

Previous: N/A





Key Players - **SAFETIES** (SCAN/CLICK OR CODE FOR FULL BIOS)



/ Takulve Williams



Pos.: DB Height: 6-0 Weight: 211 Class: R-Sr.

Home: New Orleans, La. HS: St. Augstine HS

Previous: Kansas/Alderson Broaddus



16 <u>Kendrick Simpkins</u>



Home: Montgomery, Ala. HS: Robert E. Lee HS

Previous: N/A



28 <u>Ely George</u>

Pos.: DB Height: 5-11 Weight: 205 Class: R-So.

Home: Fort Lee, N.J. HS: Paramus Catholic HS Previous: Shippensburg



11 Talique Allen

i e

Pos.: LB Height: 6-1 Weight: 200 Class: R-So.

Home: Fort Valley, Ga. HS: Peach County HS

Previous: N/A



19 <u>Virgil Marshall</u>

Height: 6-0 Weight: 205 Class: So.

Pos.: DB

Home: Cocoa, Fla. HS: Cocoa HS Previous: N/A



41 <u>Alex Ford</u>

Pos.: DB Height: 5-11 Weight: 196 Class: R-Fr.

Home: Nashville, Tenn. HS: Father Ryan HS

Previous: N/A



Key Players - **SPECIAL TEAMS**

(SCAN/CLICK QR CODE FOR FULL BIOS)



14 Willie Taggart Jr.

Pos.: WR/H Height: 6-1 Weight: 178 Class: R-So.

Home: Tallahassee, Fla.

HS: Florida State University HS

Previous: Florida Atlantic



46 **Cory Munson**

Pos.: KO/P Height: 6-2 Weight: 210 Class: Sr.

Home: Warner Robins, Ga.

HS: Northside HS Previous: N/A



17 **Lucas** Carneiro

Pos.: LB Height: 5-11 Weight: 175 Class: R-Fr.

Home: Cornelius, N.C.

HS: Community School of Davidson

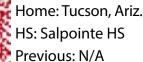
Previous: N/A



52 Trey Naughton

Height: 6-0 Weight: 195 Class: R-Fr.

Pos.: LS









2023-24 Western Ky. Football Game Results All games

Page 1/1 as of Dec 06, 2023

Team Results

	Date	Opponent		Score	Overall	Conf	Time	Attend
	09/02/2023	South Fla.	W	41-24	1-0	0-0	4:10	15438
	09/09/2023	Houston Christian	W	52-22	2-0	0-0	3:08	20712
	09/16/2023	at Ohio St.	L	10-63	2-1	0-0	3:34	100217
	09/23/2023	at Troy	L	24-27	2-2	0-0	3:33	26124
*	09/28/2023	Middle Tenn.	W	31-10	3-2	1-0	3:37	14712
*	10/05/2023	at Louisiana Tech	W	35-28	4-2	2-0	3:55	13014
*	10/17/2023	at Jacksonville St.	L	17-20	4-3	2-1	3:23	17977
*	10/24/2023	Liberty	L	29-42	4-4	2-2	3:33	16036
*	11/04/2023	at UTEP	W	21-13	5-4	3-2	2:55	11111
*	11/11/2023	New Mexico St.	L	29-38	5-5	3-3	3:11	16319
*	11/18/2023	Sam Houston	W	28-23	6-5	4-3	3:33	11041
*	11/25/2023	at FIU	W	41-28	7-5	5-3	3:02	12724





2023-24 Western Ky. Football Team Game-by-Game All games

Page 1/1 as of Dec 06, 2023

	Rushing				ı	Receivi	ing		Passing					Kick Returns				Punt Returns				
Date	Opponent	no.	yds	td	lg	no.	yds	td	lg	cmp-att-int	yds	td	lg	no.	yds	td	lg	no.	yds	td	lg	off
09/02/2023	South Fla.	23	129	2	23	29	336	2	51	29-50-0	336	2	51	4	63	0	17	1	-1	0	0	465
09/09/2023	Houston Christian	25	115	1	20	32	318	5	38	32-38-0	318	5	38	1	11	0	11	0	0	0	0	433
09/16/2023	at Ohio St.	33	80	0	18	22	204	1	34	22-39-2	204	1	34	1	16	0	16	0	0	0	0	284
09/23/2023	at Troy	13	13	1	6	24	275	2	35	24-40-0	275	2	35	1	22	0	22	1	-1	0	0	288
09/28/2023	Middle Tenn.	28	147	2	56	30	297	2	31	30-52-1	297	2	31	1	15	0	15	3	7	0	8	444
10/05/2023	at Louisiana Tech	28	129	2	56	19	297	3	70	19-34-1	297	3	70	0	0	0	0	0	0	0	0	426
10/17/2023	at Jacksonville St.	24	89	0	26	24	250	2	35	24-48-1	250	2	35	4	83	0	27	0	0	0	0	339
10/24/2023	Liberty	22	103	0	14	30	381	4	63	30-44-1	381	4	63	2	38	0	19	0	0	0	0	484
11/04/2023	at UTEP	32	178	2	64	11	102	1	27	11-20-1	102	1	27	0	0	0	0	0	0	0	0	280
11/11/2023	New Mexico St.	31	167	1	25	20	270	3	72	20-36-1	270	3	72	5	102	0	25	0	0	0	0	437
11/18/2023	Sam Houston	31	73	1	13	28	392	3	75	28-41-4	392	3	75	3	89	0	39	4	21	0	18	465
11/25/2023	at FIU	32	74	0	15	31	333	5	45	31-41-0	333	5	45	1	0	0	0	2	14	0	13	407
Western K	у.	322	1297	12	64	300	3455	33	75	300-483-12	3455	33	75	23	439	0	39	11	40	0	18	4752
Opponents		478	2274	21	42	238	2890	19	84	238-408-14	2863	19	84	15	245	0	24	19	144	0	25	5137

Western Ky. Averages

Games	Avg/ rush	Avg/ catch	Pass effic	KR avg	PR avg	All purpose avg/game	Total offense avg/game
12	4.0	11.5	139.8	19.1	3.6	447.4	396.0

	Tackles				Sacks Fumble			Pass Defense blkd				PAT at	ots	off				
Date	Opponent	ua	a	total	tfl-yds	no-yds	ff	fr-yds	int-yds	qbh	brup	kick	kick	rush	rcv	saf	t/o	pts
09/02/2023	South Fla.	58	32	90	6.0-30	5-29	1	1-27	2-8	4	6	0	5-5	0	0	0	7	41
09/09/2023	Houston Christian	32	26	58	4.0-14	1-5	2	2-3	1-53	3	3	0	7-7	0	0	0	14	52
09/16/2023	at Ohio St.	40	18	58	2.0-4	1-3	2	1-0	1-0	1	1	0	1-1	0	0	0	0	10
09/23/2023	at Troy	46	28	74	6.0-27	4-25	3	3-63	0-0	4	3	0	3-3	0	0	0	14	24
09/28/2023	Middle Tenn.	33	42	75	4.0-12	1-4	1	1-1	2-0	3	3	0	2-2	0	1	0	6	31
10/05/2023	at Louisiana Tech	32	34	66	6.0-28	2-21	1	0-0	2-40	2	3	1	5-5	0	0	0	7	35
10/17/2023	at Jacksonville St.	63	18	81	7.0-24	3-15	1	1-0	1-19	0	6	0	2-2	0	0	0	7	17
10/24/2023	Liberty	37	30	67	1.0-8	1-8	0	0-0	0-0	2	1	0	2-2	0	0	0	0	29
11/04/2023	at UTEP	32	38	70	8.0-21	3-15	0	0-0	1-0	4	2	0	3-3	0	0	0	7	21
11/11/2023	New Mexico St.	30	24	54	3.0-6	0-0	0	0-0	0-0	4	2	0	3-3	0	1	0	0	29
11/18/2023	Sam Houston	36	30	66	4.0-15	1-10	1	1-2	2-0	4	3	0	4-4	0	0	0	0	28
11/25/2023	at FIU	33	12	45	1.0-14	1-14	1	1-16	2-18	8	6	0	5-5	0	0	0	6	41
Western K	y.	472	332	804	52.0-203	23-149	13	11-112	14-138	39	39	1	42-42	0	2	0	68	358
Opponents		426	278	704	51.0-161	9-59	8	6-0	12-209	22	59	0	42-43	0	1	0	76	338

			Punting						Field Goals				Kickoffs					
Date	Opponent	no.	yds	avg	long	blkd	tb	fc	50+	i20	md-att	long	blkd	no.	yds	avg	tb	ob
09/02/2023	South Fla.	6	261	43.5	51	0	0	2	1	2	2-2	42	0	8	516	64.5	5	0
09/09/2023	Houston Christian	3	117	39.0	41	0	0	0	0	0	1-1	27	0	8	518	64.8	7	0
09/16/2023	at Ohio St.	4	166	41.5	49	0	0	3	0	2	1-1	43	0	3	192	64.0	1	0
09/23/2023	at Troy	5	189	37.8	44	0	0	3	0	2	1-1	24	0	5	316	63.2	3	0
09/28/2023	Middle Tenn.	6	251	41.8	46	0	0	5	0	2	1-1	45	0	6	366	61.0	2	0
10/05/2023	at Louisiana Tech	7	285	40.7	45	0	0	2	0	0	0-0	0	0	6	388	64.7	4	0
10/17/2023	at Jacksonville St.	8	312	39.0	54	0	0	2	1	5	1-1	28	0	4	249	62.3	1	0
10/24/2023	Liberty	3	136	45.3	50	0	1	0	1	2	1-2	26	0	5	325	65.0	2	0
11/04/2023	at UTEP	5	206	41.2	60	0	0	0	1	1	0-0	0	0	4	260	65.0	4	0
11/11/2023	New Mexico St.	3	90	30.0	41	0	0	0	0	0	0-2	0	0	3	188	62.7	2	0
11/18/2023	Sam Houston	3	137	45.7	53	0	0	0	2	2	0-0	0	0	5	315	63.0	2	0
11/25/2023	at FIU	4	173	43.3	57	0	0	1	1	1	0-0	0	0	7	455	65.0	6	0
Western Ky	y.	57	2323	40.8	60	0	1	18	7	19	8-11	45	0	64	4088	63.9	39	0
Opponents		55	2257	41.0	54	0	0	26	4	20	10-11	53	1	61	3732	61.2	29	1





2023-24 Western Ky. Football Overall Team Statistics All games

Page 1/2 as of Dec 06, 2023

Team Statistics

	WESTKY	OPF
Scoring	358	338
Points per game	29.8	28.2
Points Off Turnovers	68	76
First Downs	234	264
Rushing	66	125
Passing	151	124
Penalty	17	15
Rushing Yardage	1297	2274
Yards gained rushing	1440	2514
Yards lost rushing	143	240
Rushing attempts	322	478
Average per rush	4.0	4.8
Average per game	108.1	189.5
TDs Rushing	12	21
Passing Yardage	3455	2863
Comp-Att-Int	300-483-12	238-408-14
Average per pass	7.2	7.0
Average per catch	11.5	12.0
Average per game	287.9	238.6
TDs Passing	33	19
Total offense	4752	5137
Total plays	805	886
Average per play	5.9	5.8
Average per game	396.0	428.1
Kick returns: #-Yards	23-439	15-245
Punt returns: #-Yards	11-40	19-144
Int returns: #-Yards	14-138	12-209
Kick return average	19.1	16.3
Punt return average	3.6	7.6
Int return average	9.9	17.4
Fumbles-Lost	15-6	23-11
Penalties-Yards	54-453	72-615
Average per game	37.8	51.3
Punts-Yards	57-2323	55-2257
Average per punt	40.8	41.0
Net punt average	37.9	40.4
Kickoffs-Yards	64-4088	61-3732
Average per kick	63.9	61.2
Net kick average	41.4	40.3
Time of possession / game	28:19	31:17
3rd-down conversion	71/173	71/183
3rd-down pct	41%	39%
4rd-down conversion	15/25	27/40





2023-24 Western Ky. Football Overall Team Statistics All games

Page 2/2 as of Dec 06, 2023

	WESTKY	OPP
4rd-down pct	60%	68%
Sacks by-Yards	23-149	9-59
Misc Yards	0	0
Touchdowns scored	48	44
Field goals - attempts	8-11	10-11
On-Side kicks	2-4	1-2
Red-zone scores	(33-35) 94%	(34-42) 81%
Red-zone touchdowns	(27-35) 77%	(26-42) 62%
PAT-attempts	(42-42) 100%	(42-43) 98%
2-point conversion-attempts	(2-6) 33%	(1-1) 100%
Attendance	94258	181167
Games / Avg per game	6/15710	6/30195
Neutral site games	-	0/0

Score by Periods

Team	1st	2nd	3rd	4th	ОТ	ТОТ
Western Ky.	131	95	49	83	0	358
Opponents	38	122	73	105	0	338





2023-24 Western Ky. Football Overall Defense Statistics All games

Page 1/2 as of Dec 06, 2023

Team Defense

			Tackles S		Sacks	Pass o	defen	se	Fumble	blkd			
##	Player	gp	ua	а	tot	tfl/yds	no-yds	int-yds	brup	qbh	fr-yds	ff	kick saf
11	Talique Allen	12	33	18	51	0.5-0		1-18	3	1		1	
32	Kylan Guidry	12	26	21	47	5-16	2-11			1	1-0		
16	Kendrick Simpkins	11	30	16	46	10-63	6.5-53		1	8		4	
10	Desmyn Baker	10	23	21	44	3-9	1-5	2-8	1	2		1	
98	Hosea Wheeler	12	21	19	40	2.5-12	2-11	1-0		1		1	
7	Takulve Williams	8	23	16	39	1.5-1		1-0	1	3			
48	Niko Cooper	12	25	13	38	3-11	1-9		2	3			
95	Deante McCray	11	19	18	37	3-15	1-11		1	7	1-0	1	
4	Anthony Johnson, Jr.	9	26	10	36	1-2		3-19	5		1-2		1 .
94	Jayden Loving	12	15	17	32	3-9	2-6		2	2			
59	Sebastian Benjamin	9	17	14	31	4.5-21	3-17			2			
3	JaQues Evans	6	16	14	30	1-10	1-10		1	1	2-30	1	
21	Upton Stout	7	19	10	29	1.5-9	0.5-5	1-53	8	5	1-16	1	
99	Kenyonte Davis	12	15	14	29	1.5-2	0.5-1						
15	Aaron Key	12	17	12	29	1.5-1		1-0					
14	Davion Williams	12	17	9	26			1-0	2				
5	Rome Weber	10	15	10	25	1.5-2			6				
51	Devon Lynch	8	14	9	23	1-4							
19	Virgil Marshall	11	15	8	23			1-40	2				
31	Anthony Brackenridge	10	12	9	21	1-1				2		1	
23	Rashion Hodge	10	12	9	21				1				
13	Terrion Thompson	12	13	5	18	4-13	2-9				1-63		
20	Bryson Washington	6	9	7	16	1-1		1-0	2		1-1	1	
6	T.J. Springer	10	6	5	11								
35	Dallas Walker	9	2	7	9	0.5-0							
34	Koron Hayward	9	4	2	6								
92	Marcus Patterson	10	2	3	5					1			
50	Lonnie Rice	5	4	1	5								
27	Nazir Ward	8	3	1	4								
17	Dalvin Smith	10	2	2	4								
8	Easton Messer	12	3		3								
88	Ryan Williams	2	1	2	3								
52	Trey Naughton	12	2	1	3								
41	Alex Ford	4	2	1	3			1-0					
25	Rickie Davis, Jr.	2		2	2								
90	Keaton Law	1		2	2							•	
44	Dareon Goodrum	2		1	1	0.5-1	0.5-1		1				
3	Elijah Young	12	1		1								
50	Wesley Horton	8	1		1							1	
5	Blue Smith	4	1		1								
46		12	1		1								





2023-24 Western Ky. Football Overall Defense Statistics All games

Page 2/2 as of Dec 06, 2023

				Tackles		Sacks	Pass defense			Fumbl	blkd			
##	Player	gp	ua	а	tot	tfl/yds	no-yds	int-yds	brup	qbh	fr-yds	ff	kick	saf
18	Moussa Barry	11		1	1									
2	Davion Ervin-Poindexter	12	1		1									
11	Malachi Corley	11	1		1									
38	Reginald Allen, Jr.	7	1		1									
6	Jimmy Holiday	10	1		1									
43	Manny Moss	1		1	1									
30	Xavier Shaw	8	1		1									
53	Marshall Jackson	11									1-0			
	Totals	12	472	332	804	52-203	23-149	14-138	39	39	11-112	13	1	0
	Opponents	12	426	278	704	51-161	9-59	12-209	59	22	6-0	8	0	0





2023-24 Western Ky. Football Team Game Highs All games

Page 1/1 as of Dec 06, 2023

Western Ky. - Game Highs

RUSHES	33	at Ohio St. (09/16/2023)
YARDS RUSHING	178	at UTEP (11/04/2023)
YARDS PER RUSH	5.6	South Fla. (09/02/2023)
TD RUSHES	2	at UTEP (11/04/2023)
	2	at Louisiana Tech (10/05/2023)
	2	Middle Tenn. (09/28/2023)
	2	South Fla. (09/02/2023)
PASS ATTEMPTS	52	Middle Tenn. (09/28/2023)
PASS COMPLETIONS	32	Houston Christian (09/09/2023)
YARDS PASSING	392	Sam Houston (11/18/2023)
YARDS PER PASS	9.6	Sam Houston (11/18/2023)
TD PASSES	5	at FIU (11/25/2023)
	5	Houston Christian (09/09/2023)
TOTAL PLAYS	80	Middle Tenn. (09/28/2023)
TOTAL OFFENSE	484	Liberty (10/24/2023)
YARDS PER PLAY	7.3	Liberty (10/24/2023)
POINTS	52	Houston Christian (09/09/2023)
SACKS BY	5	South Fla. (09/02/2023)
FIRST DOWNS	26	New Mexico St. (11/11/2023)
	26	Houston Christian (09/09/2023)
PENALTIES	9	South Fla. (09/02/2023)
PENALTY YARDS	68	Middle Tenn. (09/28/2023)
TURNOVERS	5	Sam Houston (11/18/2023)
PUNTS	8	at Jacksonville St. (10/17/2023)
PUNTING AVG	45.7	Sam Houston (11/18/2023)
LONG PUNT	60	at UTEP (11/04/2023)
PUNTS INSIDE 20	5	at Jacksonville St. (10/17/2023)
LONG PUNT RETURN	18	Sam Houston (11/18/2023)





2023-24 Western Ky. Football Individual Game Highs All games

Page 1/1 as of Dec 06, 2023

Western Ky. - Individual Game Highs

RUSHES	15	Elijah Young vs Sam Houston (11/18/2023)
YARDS RUSHING	139	Elijah Young at UTEP (11/04/2023)
TD RUSHES	2	Elijah Young at UTEP (11/04/2023)
LONG RUSH	64	Elijah Young at UTEP (11/04/2023)
PASS ATTEMPTS	52	Austin Reed vs Middle Tenn. (09/28/2023)
PASS COMPLETIONS	30	Austin Reed vs Liberty (10/24/2023)
	30	Austin Reed vs Middle Tenn. (09/28/2023)
YARDS PASSING	392	Austin Reed vs Sam Houston (11/18/2023)
TD PASSES	4	Austin Reed at FIU (11/25/2023)
	4	Austin Reed vs Liberty (10/24/2023)
	4	Austin Reed vs Houston Christian (09/09/2023)
LONG PASS	75	Austin Reed vs Sam Houston (11/18/2023)
RECEPTIONS	10	Malachi Corley vs Sam Houston (11/18/2023)
YARDS RECEIVING	207	Malachi Corley at Louisiana Tech (10/05/2023)
TD RECEPTIONS	3	Malachi Corley at Louisiana Tech (10/05/2023)
LONG RECEPTION	75 Malachi Corley vs Sam Houston (11/18/2023)	
PUNTS	7	Tom Ellard at Jacksonville St. (10/17/2023)
	7	Tom Ellard at Louisiana Tech (10/05/2023)
PUNTING AVG	45.7	Cory Munson vs Sam Houston (11/18/2023)
LONG PUNT	60	Tom Ellard at UTEP (11/04/2023)
PUNTS INSIDE 20	4	Tom Ellard at Jacksonville St. (10/17/2023)
LONG PUNT RETURN	18	K.D. Hutchinson vs Sam Houston (11/18/2023)
LONG KICKOFF RETURN	39	Easton Messer vs Sam Houston (11/18/2023)
TACKLES	12	Takulve Williams at UTEP (11/04/2023)
	12	Takulve Williams vs Middle Tenn. (09/28/2023)
SACKS	1.5	Sebastian Benjamin at UTEP (11/04/2023)
	1.5	Kendrick Simpkins vs South Fla. (09/02/2023)
TACKLES FOR LOSS	2	Kendrick Simpkins at Troy (09/23/2023)
	2	Niko Cooper at Troy (09/23/2023)
	2	Kendrick Simpkins vs Houston Christian (09/09/2023)





2023-24 Western Ky. Football Individual Statistics All games

Page 1/4 as of Dec 06, 2023

Rushing

Rushing									
Player	gp	att	gain	loss	net	avg	td	lg	avg/g
Elijah Young	12	96	482	22	460	4.8	3	64	38.3
Markese Stepp	11	69	320	10	310	4.5	3	56	28.2
Davion Ervin-Poindexter	12	57	225	8	217	3.8	1	18	18.1
L.T. Sanders	9	30	147	8	139	4.6	0	56	15.4
Austin Reed	12	42	158	58	100	2.4	4	26	8.3
Dalvin Smith	10	1	25	0	25	25.0	0	25	2.5
Caden Veltkamp	2	4	23	0	23	5.8	0	15	11.5
K.D. Hutchinson	12	3	26	4	22	7.3	1	23	1.8
Easton Messer	12	2	18	2	16	8.0	0	18	1.3
Malachi Corley	11	4	11	0	11	2.8	0	6	1.0
Turner Helton	2	3	5	7	-2	-0.7	0	5	-1.0
Xavier Shaw	8	0	0	3	-3	0.0	0	0	-0.4
Bronson Barron	2	1	0	9	-9	-9.0	0	0	-4.5
Team	12	10	0	12	-12	-1.2	0	0	-1.0
Total	12	322	1440	143	1297	4.0	12	64	108.1
Opponents	12	478	2514	240	2274	4.8	21	42	189.5

Passing

Player	gp	effic	comp-att-int	pct	yds	td	lg	avg/g
Austin Reed	12	138.3	289-470-11	61.5	3340	31	75	278.3
Turner Helton	2	227.4	8-8-0	100.0	82	1	26	41.0
Bronson Barron	2	-62.6	1-2-1	50.0	-3	0	0	-1.5
Caden Veltkamp	2	66.8	1-2-0	50.0	4	0	4	2.0
Dalvin Smith	10	698.8	1-1-0	100.0	32	1	32	3.2
Total	12	139.8	300-483-12	62.1	3455	33	75	287.9
Opponents	12	125.8	238-408-14	58.3	2863	19	84	238.6

Receiving

Player	gp	no.	yds	avg	td	lg	avg/g
Malachi Corley	11	75	958	12.8	11	75	87.1
Dalvin Smith	10	41	436	10.6	3	45	43.6
Easton Messer	12	35	416	11.9	4	35	34.7
Craig Burt, Jr.	11	21	198	9.4	3	32	18.0
K.D. Hutchinson	12	19	179	9.4	1	45	14.9
Davion Ervin-Poindexter	12	18	138	7.7	1	18	11.5
Elijah Young	12	17	199	11.7	2	72	16.6
River Helms	11	17	263	15.5	3	63	23.9
Jimmy Holiday	10	16	233	14.6	2	39	23.3
Blue Smith	4	10	118	11.8	1	21	29.5
Moussa Barry	11	9	145	16.1	1	51	13.2
L.T. Sanders	9	8	68	8.5	0	19	7.6
Markese Stepp	11	7	73	10.4	0	26	6.6
Ze'Vian Capers	2	3	18	6.0	0	14	9.0
Bronson Barron	2	1	-3	-3.0	0	0	-1.5
Trevor Borland	9	1	4	4.0	0	4	0.4
Denzil Alleyne	6	1	8	8.0	1	8	1.3
Marvin Sims	3	1	4	4.0	0	4	1.3
Total	12	300	3455	11.5	33	75	287.9
Opponents	12	238	2890	12.1	19	84	240.8

Punt Returns

Player	no.	yds	avg	td	lg
K.D. Hutchinson	11	40	3.6	0	18
Total	11	40	3.6	0	18
Opponents	19	144	7.6	0	25

Interceptions

inter ceptions									
Player	no.	yds	avg	td	lg				
Anthony Johnson, Jr.	3	19	6.3	0	19				
Desmyn Baker	2	8	4.0	0	8				
Takulve Williams	1	0	0.0	0	0				
Bryson Washington	1	0	0.0	0	0				
Davion Williams	1	0	0.0	0	0				
Upton Stout	1	53	53.0	1	53				
Talique Allen	1	18	18.0	0	18				
Aaron Key	1	0	0.0	0	0				
Virgil Marshall	1	40	40.0	0	40				
Alex Ford	1	0	0.0	0	0				
Hosea Wheeler	1	0	0.0	0	0				
Total	14	138	9.9	1	53				
Opponents	12	209	17.4	2	58				

Kick Returns

Player	no.	yds	avg	td	lg
Easton Messer	14	311	22.2	0	39
Elijah Young	8	128	16.0	0	19
Rashion Hodge	1	0	0.0	0	0
Total	23	439	19.1	0	39
Opponents	15	245	16.3	0	24

Fumble Returns

Player	no.	yds	avg	td	lg
Terrion Thompson	1	63	63.0	0	63
JaQues Evans	2	30	15.0	1	27
Upton Stout	1	16	16.0	1	16
Anthony Johnson, Jr.	1	2	2.0	0	2
Bryson Washington	1	1	1.0	0	1
Marshall Jackson	1	0	0.0	0	0
Kylan Guidry	1	0	0.0	0	0
Deante McCray	1	0	0.0	0	0
Total	11	112	10.2	2	63
Opponents	6	0	0.0	2	0





2023-24 Western Ky. Football Individual Statistics All games

Page 2/4 as of Dec 06, 2023

	n	

				PAT					
Player	td	fg	kick	rush	rcv	pass	dxp	saf	pts
Malachi Corley	11	-	-	-	1	-	-	-	68
Lucas Carneiro	-	8-11	42-42	-	-	-	-	-	66
Elijah Young	5	-	-	-	-	-	-	-	30
Austin Reed	4	-	-	-	-	2	-	-	24
Easton Messer	4	-	-	-	-	-	-	-	24
Dalvin Smith	3	-	-	-	1	-	-	-	20
Markese Stepp	3	-	-	-	-	-	-	-	18
Craig Burt, Jr.	3	-	-	-	-	-	-	-	18
River Helms	3	-	-	-	-	-	-	-	18
Jimmy Holiday	2	-	-	-	-	-	-	-	12
Davion Ervin-Poindexter	2	-	-	-	-	-	-	-	12
Upton Stout	2	-	-	-	-	-	-	-	12
K.D. Hutchinson	2	-	-	-	-	-	-	-	12
Blue Smith	1	-	-	-	-	-	-	-	6
JaQues Evans	1	-	-	-	-	-	-	-	6
Denzil Alleyne	1	-	-	-	-	-	-	-	6
Moussa Barry	1	-	-	-	-	-	-	-	6
Total	48	8-11	42-42	0	2	2	0	0	358
Opponents	44	10-11	42-43	0	1	1	0	0	338

Field Goals

Player	fg	pct.	01-19	20-29	30-39	40-49	50-99	lg	blk
Lucas Carneiro	8-11	72.7	0-0	4-5	0-1	4-5	0-0	45	0
Opponents	10-11	90.9	0-0	5-5	2-2	2-2	1-2	53	1

FG Sequence

<u> </u>	Y	7
Team Name	Western Ky.	Opponents
Ohio St.	(43)	
South Fla.	(41),(42)	(37)
Houston Christian	(27)	
Troy	(24)	(25),(26)
Middle Tenn.	(45)	(23)
Jacksonville St.	(28)	(23),(41)
Liberty	(26),36	
New Mexico St.	46,22	(40)
Louisiana Tech		53
UTEP		(22),(31)
Sam Houston		(53)

Numbers in (parentheses) indicate field goal was made

Total Offense

Player	g	plays	rush	pass	total	avg/g
Austin Reed	12	512	100	3340	3440	286.7
Elijah Young	12	96	460	0	460	38.3
Markese Stepp	11	69	310	0	310	28.2
Davion Ervin-Poindexter	12	57	217	0	217	18.1
L.T. Sanders	9	30	139	0	139	15.4
Turner Helton	2	11	-2	82	80	40.0
Dalvin Smith	10	2	25	32	57	5.7
Caden Veltkamp	2	6	23	4	27	13.5
K.D. Hutchinson	12	3	22	0	22	1.8
Easton Messer	12	2	16	0	16	1.3
Malachi Corley	11	4	11	0	11	1.0
Xavier Shaw	8	0	-3	0	-3	-0.4
Bronson Barron	2	3	-9	-3	-12	-6.0
Team	12	0	-12	0	-12	-1.0
Total	12	805	1297	3455	4752	396.0
Opponents	12	886	2274	2863	5137	428.1

Punting

Player	no.	yds	avg	lg	tb	fc	i20	50+	blk
Tom Ellard	46	1886	41.0	60	1	17	15	4	0
Cory Munson	10	400	40.0	57	0	1	3	3	0
Austin Reed	1	37	37.0	37	0	0	1	0	0
Total	57	2323	40.8	60	1	18	19	7	0
Opponents	55	2257	41.0	54	0	26	20	4	0

Kickoffs

Player	no.	yds	avg	tb	ob	retn	net	ydln
Cory Munson	64	4088	63.9	39	0			
Total	64	4088	63.9	39	0	14	41.4	23
Opponents	61	3732	61.2	29	1	23	40.3	24





2023-24 Western Ky. Football Individual Statistics All games

Page 3/4 as of Dec 06, 2023

All Purpose

Player	g	rush	rcv	pr	kr	ir	total	avg/g
Malachi Corley	11	11	958	0	0	0	969	88.1
Elijah Young	12	460	199	0	128	0	787	65.6
Easton Messer	12	16	416	0	311	0	743	61.9
Dalvin Smith	10	25	436	0	0	0	461	46.1
Markese Stepp	11	310	73	0	0	0	383	34.8
Davion Ervin-Poindexter	12	217	138	0	0	0	355	29.6
River Helms	11	0	263	0	0	0	263	23.9
K.D. Hutchinson	12	22	179	40	0	0	241	20.1
Jimmy Holiday	10	0	233	0	0	0	233	23.3
L.T. Sanders	9	139	68	0	0	0	207	23.0
Craig Burt, Jr.	11	0	198	0	0	0	198	18.0
Moussa Barry	11	0	145	0	0	0	145	13.2
Blue Smith	4	0	118	0	0	0	118	29.5
Austin Reed	12	100	0	0	0	0	100	8.3
Upton Stout	7	0	0	0	0	53	53	7.6
Virgil Marshall	11	0	0	0	0	40	40	3.6
Caden Veltkamp	2	23	0	0	0	0	23	11.5
Anthony Johnson, Jr.	9	0	0	0	0	19	19	2.1
Talique Allen	12	0	0	0	0	18	18	1.5
Ze'Vian Capers	2	0	18	0	0	0	18	9.0
Desmyn Baker	10	0	0	0	0	8	8	0.8
Denzil Alleyne	6	0	8	0	0	0	8	1.3
Trevor Borland	9	0	4	0	0	0	4	0.4
Marvin Sims	3	0	4	0	0	0	4	1.3
Turner Helton	2	-2	0	0	0	0	-2	-1.0
Xavier Shaw	8	-3	0	0	0	0	-3	-0.4
Bronson Barron	2	-9	-3	0	0	0	-12	-6.0
Team	12	-12	0	0	0	0	-12	-1.0
Total	12	1297	3455	40	439	138	5369	447.4
Opponents	12	2274	2890	144	245	209	5762	480.2





2023-24 Western Ky. Football Rushing/Receiving Game-by-Game All games

Page 1/1 as of Dec 06, 2023

Rushing

Player	No-Yds/TD	USF	HCU	OSU	TROY	MTSU	LATech	JSU	Lib	UTEP	NMSU	SHSU	FIU
Elijah Young	96-460/3	3-10/0	4-7/0	4-8/0	5-9/0	6-30/1	7-22/0	10-39/0	8-45/0	12-139/2	14-80/0	15-55/0	8-16/0
Markese Stepp	69-310/3	4-21/1	9-48/0	8-19/0	DNP	6-16/0	9-76/1	7-23/0	4-29/0	3-4/0	8-34/0	4-8/1	7-32/0
Davion Ervin-Poindexter	57-217/1	10-45/0	5-33/0	5-22/0	1-1/0	1-0/0	4-14/1	3-7/0	6-23/0	6-27/0	5-11/0	6-16/0	5-18/0
Austin Reed	42-100/4	3-27/1	4-14/1	7-14/0	311/0	6-23/1	1-4/0	2-18/0	3-2/0	4-2/0	3-17/1	54/0	16/0
L.T. Sanders	30-139/0	2-3/0	DNP	7-26/0	2-5/0	7-83/0	3-14/0	2-2/0	-	4-10/0	DNP	DNP	34/0
Caden Veltkamp	4-23/0	DNP	DNP	-	DNP	DNP	DNP	DNP	DNP	DNP	DNP	DNP	4-23/0
Malachi Corley	4-11/0	-	DNP	1-0/0	1-6/0	-	1-1/0	-	1-4/0	-	-	-	-
K.D. Hutchinson	3-22/1	1-23/0	-	-	1-3/1	14/0	-	-	-	-	-	-	-
Turner Helton	32/0	DNP	1-0/0	DNP	DNP	DNP	DNP	DNP	DNP	DNP	DNP	DNP	22/0
Easton Messer	2-16/0	-	1-18/0	-	-	-	-	-	-	-	-	-	12/0
Dalvin Smith	1-25/0	-	-	DNP	DNP	-	-	-	-	-	1-25/0	-	-
Bronson Barron	19/0	DNP	DNP	19/0	DNP	DNP	DNP	DNP	-	DNP	DNP	DNP	DNP

Receiving

Receiving													
Player	No-Yds/TD	USF	HCU	OSU	TROY	MTSU	LATech	JSU	Lib	UTEP	NMSU	SHSU	FIU
Malachi Corley	75-958/11	4-55/0	DNP	8-88/1	9-107/1	8-81/0	8-207/3	6-47/0	6-62/2	4-10/1	6-78/1	10-171/1	6-52/1
Dalvin Smith	41-436/3	7-97/1	2-10/0	DNP	DNP	3-13/0	2-12/0	3-23/1	8-79/0	3-23/0	2-16/0	7-125/1	4-38/0
Easton Messer	35-416/4	2-18/0	9-116/1	1-7/0	6-96/1	4-43/1	2-19/0	-	3-36/0	-	2-28/0	2-15/0	4-38/1
Craig Burt, Jr.	21-198/3	1-6/0	DNP	3-20/0	2-13/0	3-23/0	-	1-27/0	-	-	3-13/1	6-54/1	2-42/1
K.D. Hutchinson	19-179/1	4-35/0	3-4/0	-	3-16/0	1-8/0	1-5/0	4-52/0	1-11/0	-	-	1-3/0	1-45/1
Davion Ervin-Poindexter	18-138/1	2-1/0	3-27/0	2-10/0	1-6/0	1-18/1	1-16/0	1-4/0	2-30/0	-	2-13/0	-	3-13/0
River Helms	17-263/3	-	2-17/1	2-41/0	1-8/0	2-15/0	1-10/0	3-50/1	3-76/1	-	1-12/0	DNP	2-34/0
Elijah Young	17-199/2	-	-	1-6/0	-	11/0	1-4/0	21/0	4-74/1	-	3-84/1	1-20/0	4-13/0
Jimmy Holiday	16-233/2	1-5/0	4-62/1	-	DNP	3-42/0	2-27/0	1-15/0	1-4/0	2-33/0	-	DNP	2-45/1
Blue Smith	10-118/1	5-50/0	3-38/1	2-30/0	DNP	DNP	DNP	DNP	-	DNP	DNP	DNP	DNP
Moussa Barry	9-145/1	1-51/1	2-18/0	-	1-24/0	3-36/0	-	2-16/0	DNP	-	-	-	-
L.T. Sanders	8-68/0	-	DNP	-	1-5/0	-	13/0	1-17/0	2-9/0	2-36/0	DNP	DNP	1-4/0
Markese Stepp	7-73/0	2-18/0	-	2-5/0	DNP	1-19/0	-	-	-	-	1-26/0	-	1-5/0
Ze'Vian Capers	3-18/0	DNP	3-18/0	-	DNP	DNP	DNP	DNP	DNP	DNP	DNP	DNP	DNP
Denzil Alleyne	1-8/1	-	1-8/1	DNP	DNP	-	-	-	DNP	DNP	DNP	-	DNP
Marvin Sims	1-4/0	DNP	DNP	DNP	DNP	DNP	-	DNP	DNP	-	DNP	DNP	1-4/0
Trevor Borland	1-4/0	-	-	DNP	DNP	DNP	-	-	-	-	-	1-4/0	-
Bronson Barron	13/0	DNP	DNP	13/0	DNP	DNP	DNP	DNP	-	DNP	DNP	DNP	DNP





2023-24 Western Ky. Football Passing Game-by-Game All games

Page 1/1 as of Dec 06, 2023

#10 Caden Veltkamp	Comp Att	Int	Pct	Yards	TD	Long	Sacked	Effic.
FIU	1 2	0	50.0	4	0	4	0-0	66.8
Totals	1 2	0	50.0	4	0	4	0-0	66.8

#12 Turner Helton	Comp	Att	Int	Pct	Yards	TD	Long	Sacked	Effic.
Houston Christian	5	5	0	100.0	65	1	26	0-0	275.2
FIU	3	3	0	100.0	17	0	7	1-7	147.6
Totals	8	8	0	100.0	82	1	26	1-7	227.4

#13 Bronson Barron	Comp A	۱ tt	Int	Pct	Yards	TD	Long	Sacked	Effic.
Ohio St.	1	2	1	50.0	-3	0	0	1-9	-62.6
Totals	1	2	1	50.0	-3	0	0	1-9	-62.6

#16 Austin Reed	Comp	Att	Int	Pct	Yards	TD	Long	Sacked	Effic.
South Fla.	29	50	0	58.0	336	2	51	0-0	127.6
Houston Christian	27	33	0	81.8	253	4	38	0-0	186.2
Ohio St.	21	37	1	56.8	207	1	34	1-2	107.3
Troy	24	40	0	60.0	275	2	35	1-9	134.3
Middle Tenn.	30	52	1	57.7	297	2	31	0-0	114.5
Louisiana Tech	19	34	1	55.9	297	3	70	0-0	152.5
Jacksonville St.	24	48	1	50.0	250	2	35	1-8	103.3
Liberty	30	44	1	68.2	381	4	63	1-7	166.4
UTEP	11	20	1	55.0	102	1	27	1-5	104.3
New Mexico St.	20	36	1	55.6	270	3	72	0-0	140.5
Sam Houston	28	41	4	68.3	392	3	75	1-6	153.2
FIU	26	35	0	74.3	280	4	45	1-6	179.2
Totals	289	470	11	61.5	3340	31	75	7-43	138.3

#17 Dalvin Smith	Comp	Att	Int	Pct	Yards	TD	Long	Sacked	Effic.
FIU	1	1	0	100.0	32	1	32	0-0	698.8
Totals	1	1	0	100.0	32	1	32	0-0	698.8





2023-24 Western Ky. Football Results and Comparison All games

Page 1/1 as of Dec 06, 2023

	Date	Opponent		Score	Overall	Conf	Time	Attend
	09/02/2023	South Fla.	W	41-24	1-0	0-0	4:10	15438
	09/09/2023	Houston Christian	W	52-22	2-0	0-0	3:08	20712
	09/16/2023	at Ohio St.	L	10-63	2-1	0-0	3:34	100217
	09/23/2023	at Troy	L	24-27	2-2	0-0	3:33	26124
*	09/28/2023	Middle Tenn.	W	31-10	3-2	1-0	3:37	14712
*	10/05/2023	at Louisiana Tech	W	35-28	4-2	2-0	3:55	13014
*	10/17/2023	at Jacksonville St.	L	17-20	4-3	2-1	3:23	17977
*	10/24/2023	Liberty	L	29-42	4-4	2-2	3:33	16036
*	11/04/2023	at UTEP	W	21-13	5-4	3-2	2:55	11111
*	11/11/2023	New Mexico St.	L	29-38	5-5	3-3	3:11	16319
*	11/18/2023	Sam Houston	W	28-23	6-5	4-3	3:33	11041
*	11/25/2023	at FIU	W	41-28	7-5	5-3	3:02	12724

		First Downs				Rushing	Passing		Total Offense	Return	Turn-
Opponent	Score	Total	Rush	Pass	Pen	Number-Yards	Comp-AttInt	Yards	Plays-Yards	Yards	Overs
South Fla.	41-24	22 / 26	7 / 21	13 / 4	2/1	23-129 / 61-374	29-50-0 / 15-34-2	336 / 166	73-465 / 95-540	97 / 36	0/3
Houston Christian	52-22	26 / 24	9/11	15 / 11	2/2	25-115 / 35-155	32-38-0 / 18-29-1	318 / 213	63-433 / 64-368	67 / 7	0/3
Ohio St.	10-63	15 / 24	5/9	9 / 15	1/0	33-80 / 33-204	22-39-2 / 22-27-1	204 / 358	72-284 / 60-562	16 / 116	4/2
Troy	24-27	16 / 24	2 / 10	11 / 13	3/1	13-13 / 47-172	24-40-0 / 22-35-0	275 / 349	53-288 / 82-521	84 / 17	2/3
Middle Tenn.	31-10	22 / 20	6/6	16 / 11	0/3	28-147 / 28-121	30-52-1 / 27-45-2	297 / 252	80-444 / 73-373	23 / 52	1/3
Louisiana Tech	35-28	14 / 19	2/6	11 / 12	1/1	28-129 / 38-138	19-34-1 / 21-41-2	297 / 259	62-426 / 79-397	40 / 105	1/2
Jacksonville St.	17-20	16 / 27	3 / 16	13 / 11	0/0	24-89 / 55-262	24-48-1 / 23-40-1	250 / 222	72-339 / 95-484	102 / 17	1/2
Liberty	29-42	24 / 27	7 / 17	15 / 7	2/3	22-103 / 54-323	30-44-1 / 10-15-0	381 / 169	66-484 / 69-492	38 / 6	1/0
UTEP	21-13	11 / 19	5 / 11	6/7	0/1	32-178 / 40-154	11-20-1 / 14-24-1	102 / 214	52-280 / 64-368	0 / 17	1/1
New Mexico St.	29-38	26 / 20	11 / 10	11 / 10	4/0	31-167 / 35-233	20-36-1 / 14-24-0	270 / 141	67-437 / 59-374	102 / 76	1/0
Sam Houston	28-23	21 / 18	7/3	13 / 13	1/2	31-73 / 31-86	28-41-4 / 25-45-2	392 / 271	72-465 / 76-357	112 / 124	5/3
FIU	41-28	21/16	2/5	18 / 10	1/1	32-74 / 21-52	31-41-0 / 27-49-2	333 / 249	73-407 / 70-301	48 / 25	1/3
Totals	358-338	234 / 264	66 / 125	151 / 124	17 / 15	322-1297 / 478-2274	300-483-12 / 238-408-14	3455 / 2863	805-4752 / 886-5137	729 / 598	18 / 25



1 OF 16 TEAMS

TO GO BOWLING EVERY YEAR

FOR THE PAST FIVE SEASONS



HILLTOPPER FOOTBALL

